ASDM

Request Samples



Check Inventory (>)



2.5 x 2.0 x 0.85 mm **RoHS/RoHS II Compliant** MSL Level = 1





Features

- Low Power Consumption
- Exceptional Stability Over Temp. at -40°C to +85°C
- Low Cost-Compact QFN Plastic Packaging
- Compact Package design

Applications

- CCD Clock for VTR Camera
- Equipment Connected to PCs
- Low Profile Equipment
- Computers and Peripherals
- Portable Electronics
- Consumer Electronics
- Vibrant, Shock-Prone & Humid Environments for Industrial Equipment
- Demanding Military & Automotive Electronics

Common Key Electrical Specifications

Parameters		Min.	Typ.	Max.	Units	Notes
Frequency Range:		1.0		150	MHz	
Operating Temperature:		0		+70	°C	See options
Storage Temperature:				+150	°C	
Supply Voltage (Vdd):		-	+1.8 ~ +3.3		V	See options
	1.0 to 39.9999MHz		7	15		Vdd=3.3V
Supply Current	40.0 to 79.9999MHz		8	15	mA	No load
(no load):	80.0 to 124.9999MHz		9	15		RL=∞
	125.0 to 150MHz		10	15		T=25°C
	$V_{ m OH}$	$0.8*V_{dd}$			V	15E
Output Voltage:	$V_{ m OL}$			0.2*V _{dd}	V	15pF
Rise Time:	Tr		1.3	3.0		15pF; T=25°C
Fall Time:	Tf		1.3	3.0	ns	20%/80%*VDD
Output Load:		15pF max / 10kΩ min.		pF		
Symmetry:		45		55	%	@1/2Vdd
Startup Time:			1.5	3.0	ms	
Disable Time:			20	100	ns	
Disable Stand-by Current:				15	uA	
Tri-state Function (Stand-by):		"1" (VIH≥0.75*Vdd) or				
		Open: Oscillation "0" (VIH<0.25*Vdd): Hi Z			V	
Cycle to cycle jitter:			60		ps	F=100MHz
Aging:		-5.0		+5.0	ppm	First year



ASDM

Request Samples (>)



Check Inventory (>)

ESD Sensitive



2.5 x 2.0 x 0.85 mm **RoHS/RoHS II Compliant** MSL Level = 1

Absolute Maximum Ratings

Item	Min.	Max.	Units	Condition
Supply Voltage	-0.3	+4.0	V	
Input Voltage	-0.3	Vdd+0.3	V	
Junction Temp.		+150	°C	
Storage Temp.	-55	+150	°C	
Soldering Temp.		+260	°C	40sec max
ESD			V	
HBM		2,000		
MM		200		
CDM		500		



ASDM

Request Samples (>)



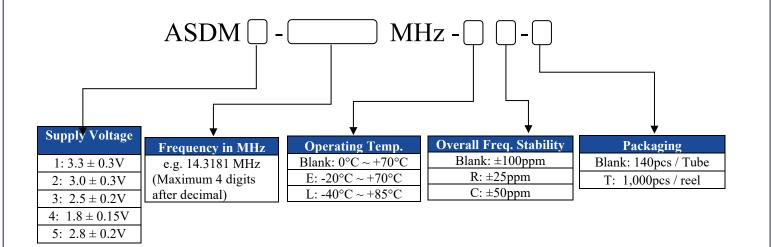
Check Inventory (>)

ESD Sensitive



2.5 x 2.0 x 0.85 mm **RoHS/RoHS II Compliant** MSL Level = 1

Options and Part Identification (left blank if standard)





ASDM

Request Samples (>)



Check Inventory

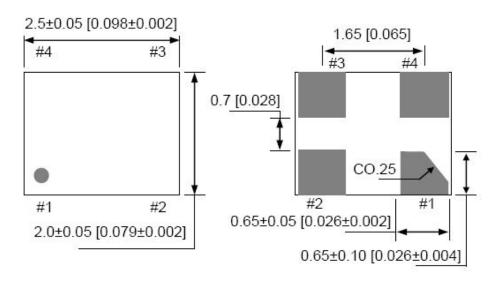


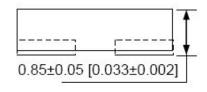
2.5 x 2.0 x 0.85 mm **RoHS/RoHS II Compliant** MSL Level = 1





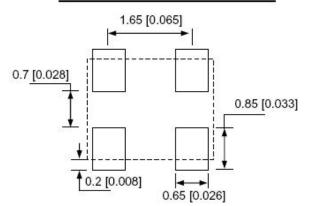
Mechanical Dimensions





No	Pin Terminal
1	Standby
2	GND
3	Output
4	VDD

Recommended Land Pattern



Note: Recommend using an approximately 0.01uF bypass capacitor between PIN 2 and 4.

Dimensions: mm(inches)



ASDM

Request Samples



Check Inventory



2.5 x 2.0 x 0.85 mm RoHS/RoHS II Compliant

ESD Sensitive MSL Level = 1

Reflow Profile [JEDEC J-STD-020]

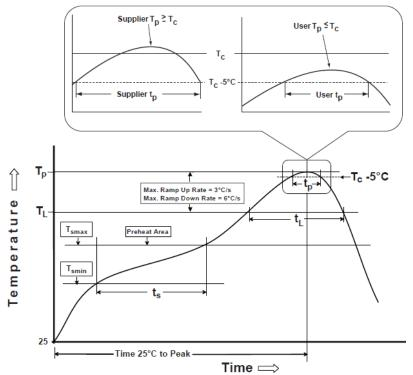


Table 1 SnPb Eutectic Process Classification Temperatures (Tc) Package Thickness Volume mm³ Volume mm³ ≥350 <2.5 mm</td> 235 °C 220 °C ≥2.5 mm 220 °C 220 °C

Table 2					
Pb-Free Process					
Classification Temperatures (T _c)					
Package Thickness	Volume mm³ <350	Volume mm ³ 350-2000	Volume mm³ >2000		
<1.6 mm	260 °C	260 °C	260 °C		
1.6 mm - 2.5 mm	260 °C	250 °C	245 °C		
>2.5 mm	250 °C	245 °C	245 °C		

Profile Feature	Sn-Pb Eutectic Assembly	Pb-Free Assembly
Preheat / soak		
Temperature minimum (T _{smin})	100°C	150°C
Temperature maximum (T _{smax})	150°C	200°C
Time (T _{smin} to T _{smax}) (t _s)	60 - 120 sec.	60 - 120 sec.
Average ramp-up rate (T _{smax} to T _P)	3°C/sec. max	3°C/sec. max
Liquidous temperature (T _L)	183°C	217°C
Time at liquidous (t _L)	60 - 150 sec.	60 - 150 sec.
Peak package body temperature (T _P)*	see Table 1	see Table 2
Time (t _p)** within 5°C of the specified classification temperature (T _C)	20 sec.	30 sec.
Ramp-down rate (T _p to T _{smax})	6°C/sec. max	6°C/sec. max
Time 25°C to peak temperature	6 min. max	8 min. max
Reflow cycles	2 max	2 max

^{*}Tolerance for peak profile temperature (T_P) is defined as a supplier minimum and a user maximum.



^{**}Tolerance for time at peak profile temperature (t_p) is defined as supplier minimum and a user maximum.

ASDM

Request Samples (>)



Check Inventory

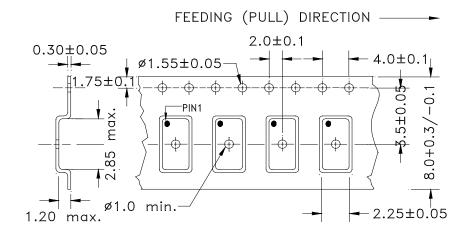
ESD Sensitive (Pb)

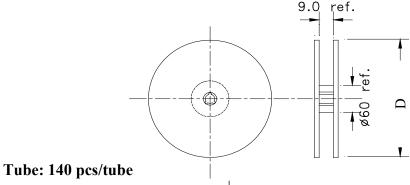


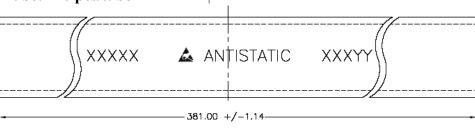
2.5 x 2.0 x 0.85 mm **RoHS/RoHS II Compliant** MSL Level = 1

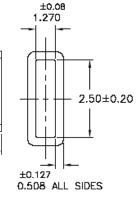
Packaging

T = 1,000 pcs/reel (D=180 mm)









Unit orientation in tube:



Dimensions: mm

ATTENTION: Abracon LLC's products are COTS - Commercial-Off-The-Shelf products; suitable for Commercial, Industrial and, where designated, Automotive Applications. Abracon's products are not specifically designed for Military, Aviation, Aerospace, Life-dependent Medical applications or any application requiring high reliability where component failure could result in loss of life and/or property. For applications requiring high reliability and/or presenting an extreme operating environment, written consent and authorization from Abracon LLC is required. Please contact Abracon LLC for more information.



Mouser Electronics

Authorized Distributor

Click to View Pricing, Inventory, Delivery & Lifecycle Information:

ABRACON:

ASDM1-MEMS BLANK OSCILLATOR ASDM4-28.636MHZ-LC-T ASDM4-12.000MHZ-LC-T ASDM-Adapter Socket 2.5 X 2.0 ASDM-BLANK-LC ASDM1-64.000MHZ-LC-T