### **AFS14 series SAW Filter Evaluation Board**

AFS1410-Eval

**Moisture Sensitivity Level – N/A** 





#### **DESCRIPTION:**

AFS14 Evaluation boards are designed to provide a means to assess the performance of AFS14 series of SAW Band Pass Filters. The board is designed with a provision for matching components on both input and output ports of the filter.


To complete the electrical path, resistors R1 & R2 are in-circuit with  $0\Omega$  value. The land pattern for C1 C2, C3 & C4, along with the land pattern for R1 & R2 can be used to create a matching circuit using a combination of inductors and capacitors as desired.

By default, the AFS14 series of SAW Band Pass Filters are designed into a matched impedance of  $50\Omega$ 's, so these evaluation boards can be used as received. Simply solder down the AFS14 series of filter on the provided land pattern, and connect the Input and Output ports, using SMA to BNC or SMA to N-Type connectors to a Network Analyzer.

#### **OPTIONS AND PART IDENTIFICATION**

#### AFS1410-EVAL

#### **OUTLINE DIMENSIONS**







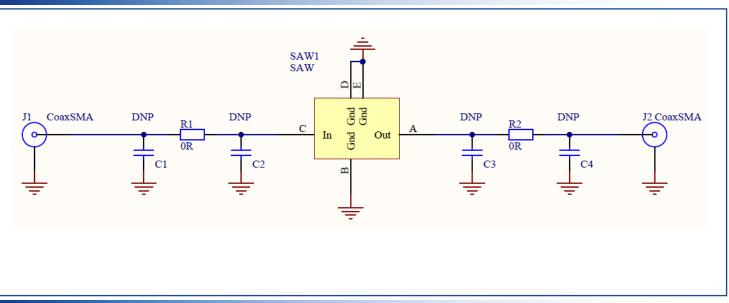
# **AFS14 series SAW Filter Evaluation Board**

AFS1410-Eval






### **SCHEMATIC**



#### LAYOUT



**ATTENTION:** Abracon Corporation's products are COTS – Commercial-Off-The-Shelf products; suitable for Commercial, Industrial and, where designated, Automotive Applications. Abracon's products are not specifically designed for Military, Aviation, Aerospace, Life-dependant Medical applications or any application requiring high reliability where component failure could result in loss of life and/or property. For applications requiring high reliability and/or presenting an extreme operating environment, written consent and authorization from Abracon Corporation is required. Please contact Abracon Corporation for more information.





# **Mouser Electronics**

**Authorized Distributor** 

Click to View Pricing, Inventory, Delivery & Lifecycle Information:

ABRACON:

AFS1410-EVAL