## JRC

## MONAURAL MICROPHONE AMPLIFIER

#### GENERAL DESCRIPTION

The NJM2118 is a monaural microphone amplifier with current limit.

The low operating current and 3V or 5V operation are easy apply to portable items such as camcorder, microphone module and others.

The very small package of SSOP8 makes downsized PCB design.



**■ PACKAGE OUTLINE** 



NJM2118M

NJM2118V

#### **■ FEATURES**

Operating Voltage

 $(+2.7V \sim +5.3V)$ 

Low Operating Current

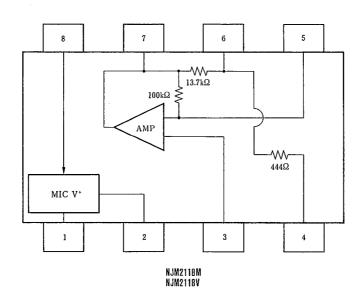
(1.0mA typ.) (30  $\mu$ Vrms typ.)

Low Noise

Bipolar Technology

Package Outline DMP8, SSOP8

#### **■ PIN CONFIGURATION**



PIN FUNCTION

- I: MIC V+
- 2 : C-NOISE 3 : +V<sub>IN</sub>
- 4 GND
- 5: -V<sub>IN</sub> 6: AMP NFB
- 7: AMP OUT 8: V<sup>+</sup>

### ■ ABSOLUTE MAXIMUM RATINGS

(Ta=25℃)

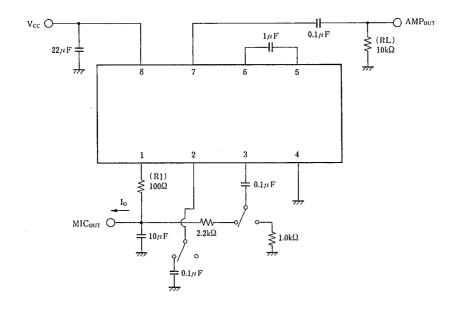
PARAMETER	SYMBOL	RATINGS	UNIT	
Supply Voltage	V <sup>+</sup>	+7		
Power Dissipation		(SSOP8) 250	mW	
	P <sub>D</sub>	(DMP8) 300		
Operating Temperature Range	Topr	-20~+75	°	
Storage Temperature Range T <sub>stg</sub>		-40~+125	°C	

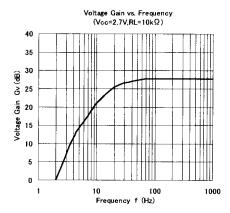
#### **■ ELECTRICAL CHARACTERISTICS**

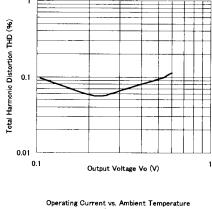
(V<sup>+</sup>=5V, Ta=25°C)

PARAMETER	SYMBOL	TEST CONDITIONS	MIN.	TYP.	MAX.	UNIT
Operating Voltage	V <sup>+</sup>		+2.7	_	+5.3	V
Operating Current	I <sub>CC</sub>		_	i	2	mA
Voltage Gain	G <sub>V</sub>	f=1kHz	27	28	29	dB
Total Harmonic Distortion	THD	f=1kHz, Vo=300mVrms, RL=10kΩ		0.05	0.5	%
Maximum Output Voltage	V <sub>om</sub>	f=1kHz, THD=1%, R1=10kΩ	2.0	2.5	_	Vpp
Output Noise Voltage 1	V <sub>n1</sub>	R1=100Ω, Io=2.5mA, Weight JIS-A		30	35	μVrms
Output Noise Voltage 2	V <sub>n2</sub>	Rg=1kΩ, Weight JIS-A	_	20	42	μVrms
Input Impedance	Rin	f=1kHz	_	110	_	kΩ
Output Impedance	Ro	f=1kHz	_	18	-	Ω
Mic Output Supply Voltage 1	MI Cout l	Io=0mA	2.0	2.45	_	V
Mic Output Supply Voltage 2	MI Cout2	Io=2.5mA, R1=100 Ω	2.0	2.15	-	V

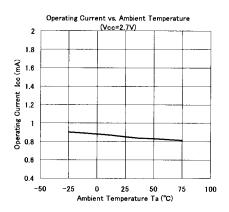
### **■ TEST CIRCUIT**

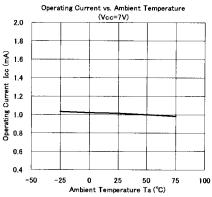


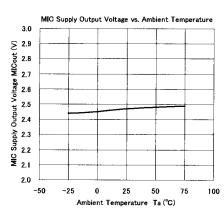


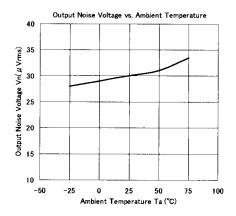


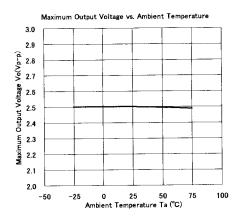
Total Harmonic Distortion vs. Output Voltage (Vcc=2.7V,RL=10k  $\Omega$ )

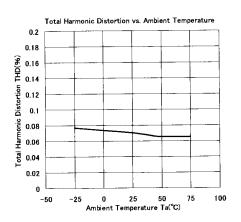


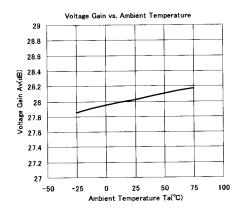












# **NJM2118**

# **MEMO**

[CAUTION]
The specifications on this databook are only given for information , without any guarantee as regards either mistakes or omissions. The application circuits in this databook are described only to show representative usages of the product and not intended for the guarantee or permission of any right including the industrial rights.

# **Mouser Electronics**

**Authorized Distributor** 

Click to View Pricing, Inventory, Delivery & Lifecycle Information:

## NJR:

NJM2118V-TE2 NJM2118V-TE1 NJM2118M-TE2 NJM2118M-TE1 NJM#2118M-TE1