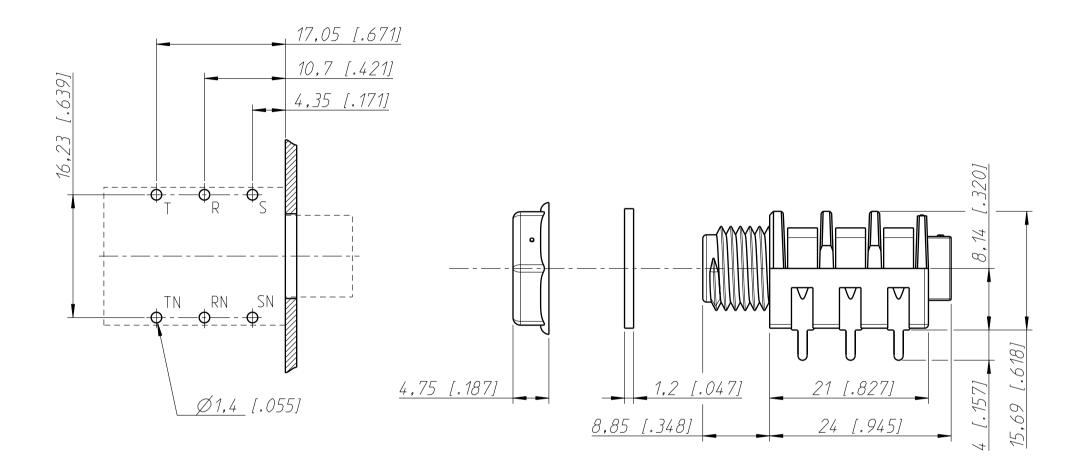
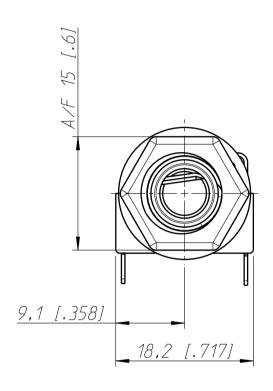
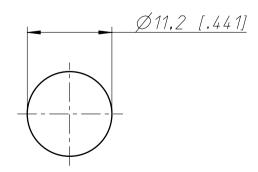
Print Bohrplan Bestückungsseite PCB-Layout (component side)





Frontplattenausschnitt (Rückseite) Panel cut out (rear side)



Allgemeintoleranzen ISO 2768-m	Werkstoff	Massstab:		Datum	Name
			Gezeichnet	04.02.03	Ender
Zeichnung urheberrechtlich geschuetzt (DIN 34) (C)	KE IN_MA T	2:1	Freigegeben	=	=
	-	(<i>A3</i>)	Geaendert	-	-
Benennung			AendNr.		AendIndex
M Jack			-		-
NMJ6HFD2			Ersatz fuer:		Blatt 1 von 1 Bl.
REUTRIK AG FL-9494 SCHAAN			Zeichn. Nr. ST-NMJ6HFD2		

Mouser Electronics

Authorized Distributor

Click to View Pricing, Inventory, Delivery & Lifecycle Information:

Neutrik:
NMJ6HFD2-AU