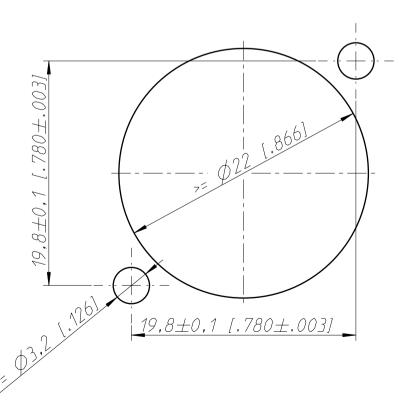
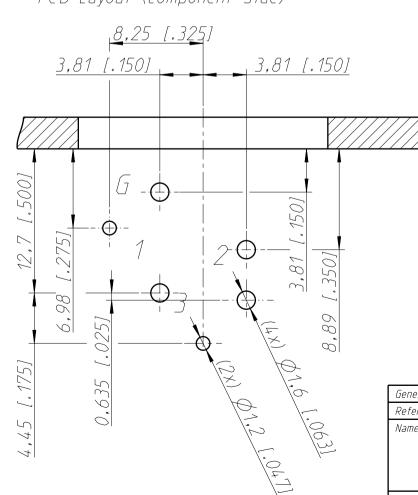


Frontplattenausschnitt (Rückseite) Panel cut out (rear side)



Print-Bohrplan (Bestückungsseite) PCB-Layout (component side)

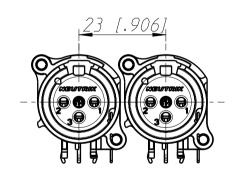


min. Einbauabstand min assembling distance

12,5 [.492] __ 12,5 [.492] _

NEUTRIK

[.862+.000]



1:1

General tolerances ISO 2768-m		Scale		Date	Name
Refer to protection notice ISO 16016.		3:1 (A3)	Drawn	27.11.02	Dobler
Name NC 3FAAH2-0			Modified	07.03.19	Karl inger
	NC JI AAIIZ - O		Change-No.	Sheet-No.	Index
	NC 3FAAH2-()	2018-0140	1/1	В
			Replacement for:		
			Drawing-No.		

REUTROK ST-NC3FAAH2-0

Mouser Electronics

Authorized Distributor

Click to View Pricing, Inventory, Delivery & Lifecycle Information:

NC3FAAH2-0