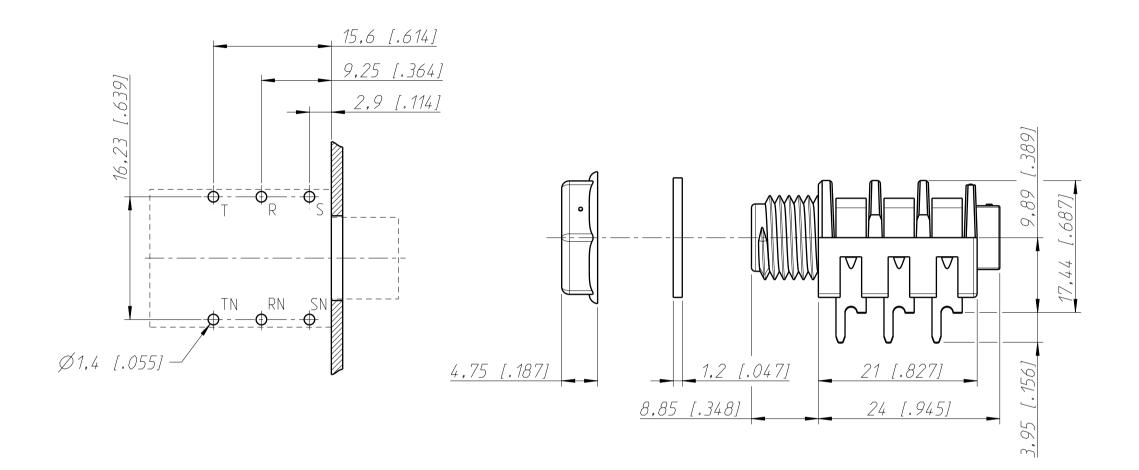
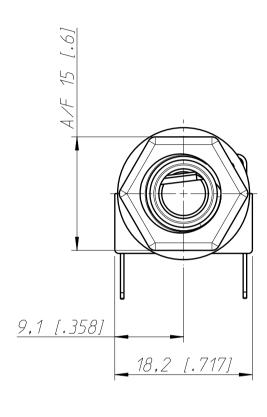
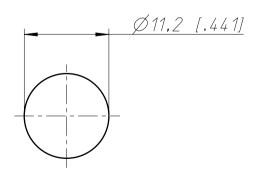
Print Bohrplan Bestückungsseite PCB-Layout (component side)





Frontplattenausschnitt (Rückseite) Panel cut out (rear side)



| General tolerances ISO 2768-m | | Scale | | Date | Name |
|---------------------------------------|--|------------------|-------------|----------|-------|
| Refer to protection notice ISO 16016. | | 2:1 (A3) | Drawn | 04.02.03 | Ender |
| Name M Jack NMJ6HFD3 | | Modified | 10.05.17 | Ender | |
| | | Change-No. | Sheet-No. | Index | |
| | | - | 1/1 | - | |
| | | Replacement for: | | | |
| MEUTR | | | Drawing-No. | | |
| | | | ST-NMJ6HFD3 | | |

Mouser Electronics

Authorized Distributor

Click to View Pricing, Inventory, Delivery & Lifecycle Information:

Neutrik: NMJ6HFD3