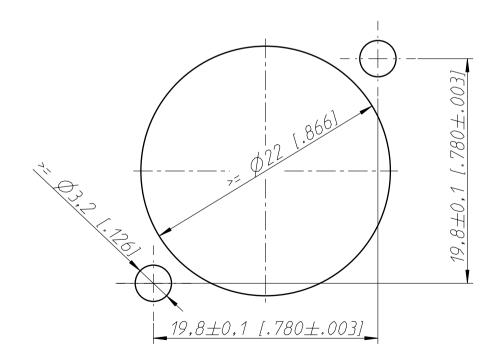
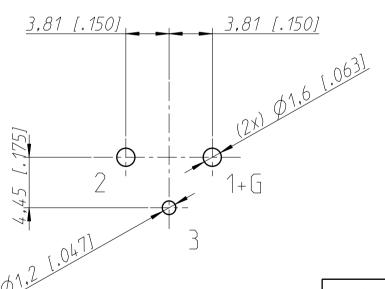


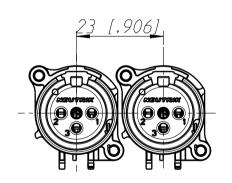
Frontplattenausschnitt (Rückseite)
Panel cut out (rear sied)



Print-Bohrplan (Bestückungsseite) PCB-Layout (component side)



min. Einbauabstand min assembling distance



1:1

Allgemeintoleranzen ISO 2768-m	Werkstoff	Massstab:		Datum	Name
			Gezeichnet	27.11.02	Dobler
Zeichnung urheberrechtlich geschuetzt (DIN 34) (C)	-	3:1	Freigegeben	-	=
	-	(A3)	Geaendert	17.11.08	Mijatovic
Вепеппипд			AendNr.		AendIndex
NC 3FA A V 1-0			-		В
NC 3FAA V 1-0			Ersatz fuer:		Blatt 1
					voп 1 Bl.
			7-1-4- 11-		

REUTRIK AG FL-9494 SCHAAN Zeichn. Nr.

ST-NC3FAAV1-0

Mouser Electronics

Authorized Distributor

Click to View Pricing, Inventory, Delivery & Lifecycle Information:

NC3FAAV1-0