

Product Search Data Sheet

Note: This datasheet may be out of date. Please download the latest datasheet of DLW5BTM251TQ2# from the official website of Murata Manufacturing Co., Ltd.

http://www.murata.com/en-us/products/productdetail?partno=DLW5BTM251TQ2%23

"#" indicates a package specification code.









< List of part numbers with package codes > DLW5BTM251TQ2B

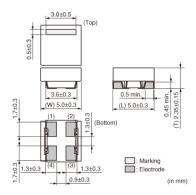
DLW5BTM251TQ2K

DLW5BTM251TQ2L



Appearance & Shape







Packaging Information

Packaging	Specifications	Standard Packing Quantity
В	Bulk(Bag)	100
K	330mm Embossed Tape	2500
L	180mm Embossed Tape	700



Applications

Other Usage

For general

1 of 4

1. This datasheet is downloaded from the website of Murata Manufacturing Co., Ltd. Therefore, it's specifications are subject to change or our products in it may be discontinued without advance notice. Please check with our sales representatives or product engineers before ordering.

2. This datasheet has only typical specifications because there is no space for detailed specifications.

Therefore, please review our product specifications or consult the approval sheet for product specifications before ordering.





DLW5BTM251TQ2#

Note: This datasheet may be out of date.

Please download the latest datasheet of DLW5BTM251TQ2# from the official website of Murata Manufacturing Co., Ltd.

http://www.murata.com/en-us/products/productdetail?partno=DLW5BTM251TQ2%23

"#" indicates a package specification code.



Features

Features

- 1. Low profile (h=2.5mm)
- 2. Small size (5.0x5.0mm) and high rated current (2 to 6A)
- 3. High common mode Impedance (max. 1400 ohm, at 100MHz)
- 4 Operating Temperature Range -40°C to +105°C

Applications

Noise suppression for power line

- 1. Power line equipment
 - -DC-DC converters
 - -Battery chargers
- 2. Portable equipment
 - -PDAs (Personal Digital Assistants)
 - -Note PCs
 - -Printers

2 of 4

Attention

1.This datasheet is downloaded from the website of Murata Manufacturing Co., Ltd. Therefore, it's specifications are subject to change or our products in it may be discontinued without advance notice. Please check with our sales representatives or product engineers before ordering.

2. This datasheet has only typical specifications because there is no space for detailed specifications.

Therefore, please review our product specifications or consult the approval sheet for product specifications before ordering





NOVATOR IN ELECTRONICS

DLW5BTM251TQ2#

Manufacturing Co., Ltd.

Please download the latest datasheet of DLW5BTM251TQ2# from the official website of Murata

http://www.murata.com/en-us/products/productdetail?partno=DLW5BTM251TQ2%23

Note: This datasheet may be out of date.

"#" indicates a package specification code.



Specifications

Shape	SMD	
Size Code (in mm)	5050	
Size Code (in inch)	2020	
Length	5.0mm	
Length Tolerance	±0.3mm	
Width	5.0mm	
Width Tolerance	±0.3mm	
Thickness	2.35mm	
Thickness Tolerance	±0.15mm	
Common Mode Impedance (at 100MHz)	250Ω	
Common Mode Impedance (at 100MHz) Tolerance	(Тур.)	
Common Mode Impedance (at 10MHz)	20Ω	
Common Mode Impedance (at 10MHz) Tolerance	min.	
Rated Current	5A	
Derating of Rated Current	Yes (Over 85°C) *For details, please check the derating diagram.	
Rated Voltage	100Vdc	
Withstanding Voltage	250Vdc	
DC Resistance(max.)	0.02Ω	
DC Resistance	0.020Ω max.	
Insulation Resistance(min.)	10ΜΩ	
Operating Temperature Range	-40°C to 105°C	
Mass(typ.)	0.21g	

Number of Circuit	1
Operating Temperature	
Range(Self-temperature rise	No
is included)	

3 of 4

Attention

Therefore, please review our product specifications or consult the approval sheet for product specifications before ordering.



^{1.} This datasheet is downloaded from the website of Murata Manufacturing Co., Ltd. Therefore, it's specifications are subject to change or our products in it may be discontinued without advance notice. Please check with our sales representatives or product engineers before ordering.

^{2.} This datasheet has only typical specifications because there is no space for detailed specifications.

Please download the latest datasheet of DLW5BTM251TQ2# from the official website of Murata Manufacturing Co., Ltd.

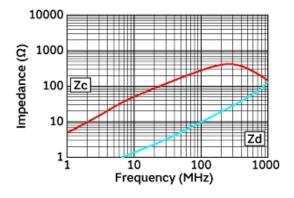
http://www.murata.com/en-us/products/productdetail?partno=DLW5BTM251TQ2%23

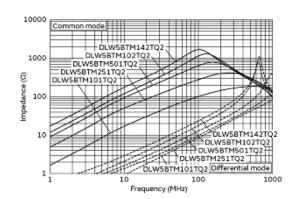
Note: This datasheet may be out of date.

"#" indicates a package specification code.

DLW5BTM251TQ2#





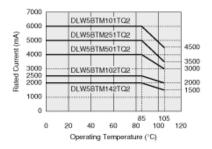


Impedance-Frequency Characteristics

Impedance-Frequency Characteristics (Main Items)

In operating temperature exceeding +85°C, derating of current is necessary for DLW5BT series (105 degree C available type). Please apply the derating curve shown in chart according to the operating temperature.

Derating of Rated Current



No Polarity.

Derating of Rated Current

Equivalent Circuit

4 of 4

Attention

1. This datasheet is downloaded from the website of Murata Manufacturing Co., Ltd. Therefore, it's specifications are subject to change or our products in it may be discontinued without advance notice. Please check with our sales representatives or product engineers before ordering.

2. This datasheet has only typical specifications because there is no space for detailed specifications

Therefore, please review our product specifications or consult the approval sheet for product specifications before ordering



Mouser Electronics

Authorized Distributor

Click to View Pricing, Inventory, Delivery & Lifecycle Information:

Murata:

DLW5BTM251TQ2L DLW5BTM251TQ2B DLW5BTM251TQ2K