3000B Series

Surface Mount Power Inductor



muRata 1

Murata Power Solutions

FEATURES

- Low-profile surface-mount design
- Inductance range from 85nH to 220nH
- Rated current up to 78Apk
- Materials meet UL94V-0
- Custom inductance values available
- RoHS compliant
- J-STD-020 D.1 reflow

PRODUCT OVERVIEW

The 3000B series are a range of high-current, surface-mount bead inductors, suited to a variety of applications. The products are designed for noise suppression in high-frequency, high-current switching power supplies, DC-DC converters, DC-AC inverters and VRMs.

SELECTION GUI	DE						
	Inductance (1MHz, 0.1V)		loc ³	Isat (Typ.) ⁴		DC Resistance	
Order Code	±20%	Typ. @ I _{DC}	Тур.	25°C	100°C	Тур.	Max.
	nH	nH	А	Α	А	mΩ	mΩ
30850BC	85	84	37	78	71	0.29	0.42
30101BC	100	102	37	66	58	0.29	0.42
30121BC	114	112	37	59	50	0.29	0.42
30151BC	154	143	37	43	38	0.29	0.42
30221BC	200	169	29	32	29	0.29	0.42
ABSOLUTE MAX	(IMUM RATING	S					
Operating temperature range						-40°C to +130°C	
Storage temperature range						-40°C to +155°C	
SOLDERING INFO							
Peak reflow solder temperature						245°C	
Pin finish						SAC305	
Moisture sensitivity level ²						1	
308	0.402) Max.	7.00 (0.276) Max.	1.52 (0.060)	4.96 (0.195) Max.		2.48 (0.0	<u>098)</u>
Recommende	ed Pad Layout						
		³³ ← 80) ← - - 6.35 (0		2.03 0.080)	0.120)		

Unless otherwise stated, all dimensions in mm (inches) \pm 0.25 (0.010).

All specifications typical at $\rm T_{A}{=}25^{\circ}\rm C$

- 1 For further information, please visit www.murata-ps.com/rohs
- 2 Representative samples of the product were subjected to the conditioning described in IPC/JEDEC J-STD-020D and passed electrical testing, package coplanarity and visual inspection which revealed no external cracks or changes in package body flatness.
- $3 \log$ is the value at which the inductance falls to 80% of its nominal value or when its temperature reaches 40°C, which ever is sooner. 4 I_{SAT} is the value at which the inductance falls to 80% of its nominal value.




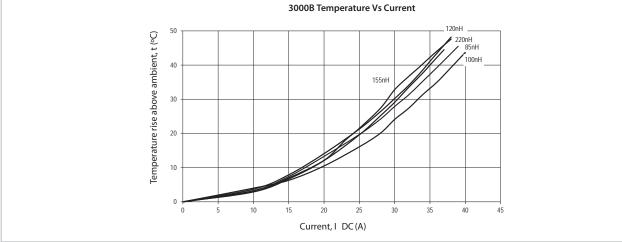
www.murata.com

muRata Ps Murata Power Solutions

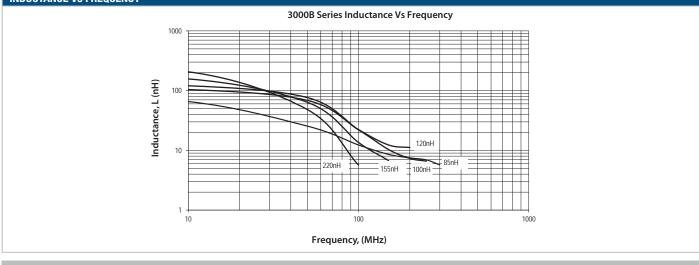
3000B Series

Surface Mount Power Inductor





INDUCTANCE Vs FREQUENCY



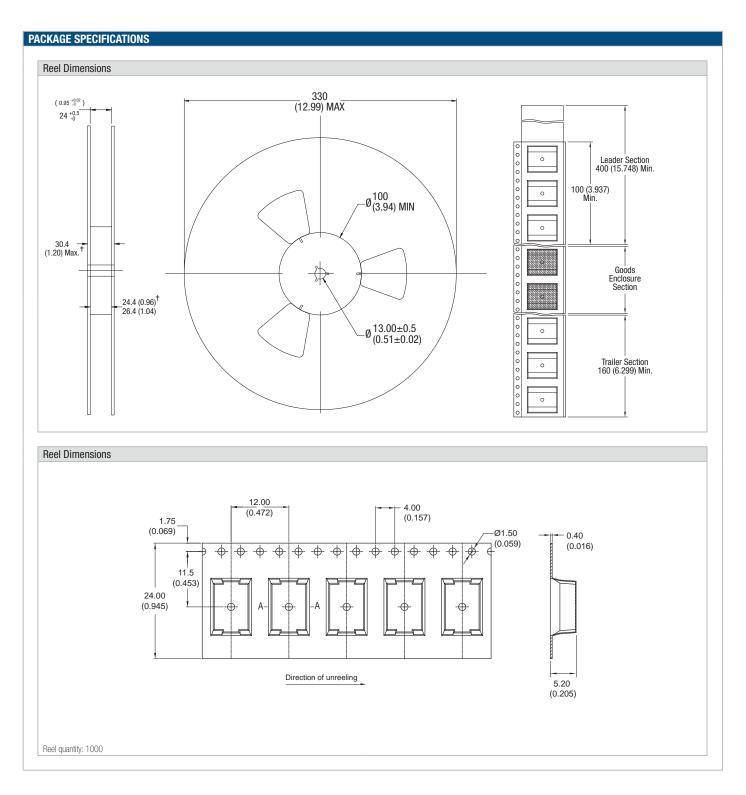
www.murata.com

3000B_B01 Page 2 of 4

muRata Ps Murata Power Solutions

3000B Series

Surface Mount Power Inductor



muRata Ps Murata Power Solutions

3000B Series

Surface Mount Power Inductor

DISCLAIMER

Unless otherwise stated in the datasheet, all products are designed for standard commercial and industrial applications and NOT for safety-critical and/or life-critical applications.

Particularly for safety-critical and/or life-critical applications, i.e. applications that may directly endanger or cause the loss of life, inflict bodily harm and/or loss or severe damage to equipment/property, and severely harm the environment, a prior explicit written approval from Murata is strictly required. Any use of Murata standard products for any safety-critical, life-critical or any related applications without any prior explicit written approval from Murata shall be deemed unauthorised use.

These applications include but are not limited to:

- Aircraft equipment
- Aerospace equipment
- Undersea equipment
- Power plant control equipment
- Medical equipment
- Transportation equipment (automobiles, trains, ships, etc.)
- Traffic signal equipment
- Disaster prevention / crime prevention equipment
- Data Processing equipment

Murata makes no express or implied warranty, representation, or guarantee of suitability, fitness for any particular use/purpose and/or compatibility with any application or device of the buyer, nor does Murata assume any liability whatsoever arising out of unauthorised use of any Murata product for the application of the buyer. The suitability, fitness for any particular use/purpose and/or compatibility of Murata product with any application or device of the buyer remain to be the responsibility and liability of the buyer.

Buyer represents and agrees that it has all the necessary expertise to create and implement safeguards that anticipate dangerous consequences of failures, monitor failures and their consequences, lessen the likelihood of failures that might cause harm, and take appropriate remedial actions. Buyer will fully indemnify and hold Murata, its affiliated companies, and its representatives harmless against any damages arising out of unauthorised use of any Murata products in any safety-critical and/ or life-critical applications.

Remark: Murata in this section refers to Murata Manufacturing Company and its affiliated companies worldwide including, but not limited to, Murata Power Solutions.



This product is subject to the following <u>operating requirements</u> and the <u>Life and Safety Critical Application Sales Policy</u>: Refer to: https://www.murata.com/en-eu/products/power/requirements

Murata Power Solutions (Milton Keynes) Ltd. makes no representation that the use of its products in the circuits described herein, or the use of other technical information contained herein, will not infringe upon existing or future patent rights. The described herein do not imply the granting of licenses to make, use, or sell equipment constructed in accordance therewith. Specifications are subject to change without notice. © 2021 Murata Power Solutions (Milton Keynes) Ltd.