#### Product Search Data Sheet

Please download the latest datasheet of DLM0QSB120HY2# from the official website of Murata Manufacturing Co., Ltd.

http://www.murata.com/en-us/products/productdetail?partno=DLM0QSB120HY2%23

Note: This datasheet may be out of date.

"#" indicates a package specification code.

## DLM0QSB120HY2#







< List of part numbers with package codes > DLM0QSB120HY2B DLM0QSB120HY2D



### **Applications**

Unsuitable	Please he sure to read and comply with	
	Please be sure to read and comply with	
Applications	these "Precautions for use."	
	Consumer Electronics - Differential	
	Transmission,Medical equipment [GHTF	
	A/B/C] except for implant & operation &	
	auto-dispenser equipment,Industrial	
	equipment except for transportation &	
	facility & energy equipment	
Specific	Please refer to Our Website and	
Applications	specifications, etc. for information about	
	the performance, functions, quality,	
	management, and safety required for	
	the above applications, and use	
	Products after confirming the	
	performance and reliability of the actual	
	Product.	
	USB2.0,USB3.1 Gen1,USB3.1 Gen2,	
Recommended	MIPI D-PHY Ver1.1, MIPI D-PHY Ver1.2,	
Applications	MIPI M-PHY Ver3.1,HDMI 1.4b,HDMI 2.	
	0,Displayport 1.4,HDMI 2.1	



### Packaging Information

		Standard
Packaging	Specifications	Packing
		Quantity
В	Bulk(Bag)	500
D	180mm Paper Tape	15000



#### **Features**

1. Small size and tight dimensional tolerance

Size: 0.65x0.50x0.30mm Tolerance: +-0.05mm

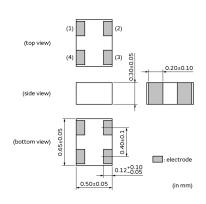
- 2. Suitable common mode impedance of 35 or 12ohm(at 100MHz) for high speed signal lines.
- 3. Prevents signal damaging in high speed differential lines.
- 4. Designed to match line impedance.



## Appearance & Shape







1 of 3

- 1. This datasheet is downloaded from the website of Murata Manufacturing Co., Ltd. Therefore, it's specifications are subject to change or our products in it may be discontinued without advance notice. Please check with our sales representatives or product engineers before ordering.
- 2. This datasheet has only typical specifications because there is no space for detailed specifications
- Therefore, please review our product specifications or consult the approval sheet for product specifications before ordering.





# DLM0QSB120HY2#

Note: This datasheet may be out of date.

Please download the latest datasheet of DLM0QSB120HY2# from the official website of Murata Manufacturing Co., Ltd.

http://www.murata.com/en-us/products/productdetail?partno=DLM0QSB120HY2%23

"#" indicates a package specification code.



## **Specifications**

Shape	SMD
Size Code (in mm)	0605
Size Code (in inch)	025020
Length	0.65mm
Length Tolerance	±0.05mm
Width	0.5mm
Width Tolerance	±0.05mm
Thickness	0.3mm
Thickness Tolerance	±0.05mm
Common Mode Impedance (at 100MHz)	12Ω
Common Mode Impedance (at 100MHz) Tolerance	±5Ω
Rated Current	150mA
Derating of Rated Current	No
Rated Voltage	5Vdc
Withstanding Voltage	12.5Vdc
DC Resistance(max.)	2Ω
DC Resistance	1.6Ω±25%
Insulation Resistance(min.)	10ΜΩ
Cut-off Frequency	8.0GHz (Typ.)
Operating Temperature Range	-40°C to 85°C
Mass(typ.)	0.3mg
Number of Circuit	1
Operating Temperature Range(Self-temperature rise is included)	No

Bra	and	Murata

2 of 3

#### Attention

- 1. This datasheet is downloaded from the website of Murata Manufacturing Co., Ltd. Therefore, it's specifications are subject to change or our products in it may be discontinued without advance notice. Please check with our sales representatives or product engineers before ordering.
- 2. This datasheet has only typical specifications because there is no space for detailed specifications.
- Therefore, please review our product specifications or consult the approval sheet for product specifications before ordering.



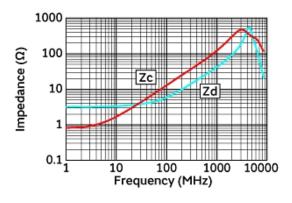
Note: This datasheet may be out of date.

Please download the latest datasheet of DLM0QSB120HY2# from the official website of Murata Manufacturing Co., Ltd.

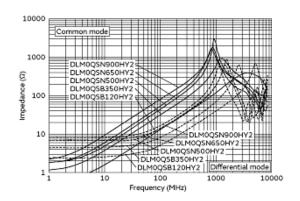
http://www.murata.com/en-us/products/productdetail?partno=DLM0QSB120HY2%23

"#" indicates a package specification code.

# **Product Data**

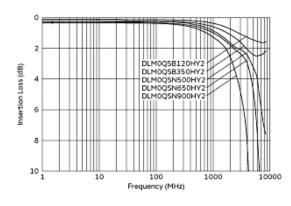


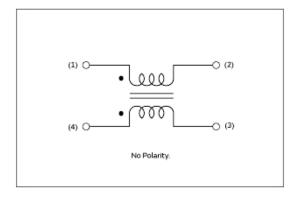
DLM0QSB120HY2#



Impedance-Frequency Characteristics







**Differential Mode Transmission Characteristics** (Typical Value)

**Equivalent Circuit** 

3 of 3

#### Attention

- 1. This datasheet is downloaded from the website of Murata Manufacturing Co., Ltd. Therefore, it's specifications are subject to change or our products in it may be discontinued without advance notice. Please check with our sales representatives or product engineers before ordering.
- 2. This datasheet has only typical specifications because there is no space for detailed specifications.
- Therefore, please review our product specifications or consult the approval sheet for product specifications before ordering



## **Mouser Electronics**

**Authorized Distributor** 

Click to View Pricing, Inventory, Delivery & Lifecycle Information:

Murata:

DLM0QSB120HY2D