

KVX2001 – KVX3901A

SURFACE MOUNT VARACTOR DIODES Wide Bandwidth SOT-23 Hyperabrupt

RoHS Compliant (e3)



DESCRIPTION

These families of high ratio hyperabrupt varactor diodes employ high energy ion implantation and grown junction epitaxy to provide highly repeatable C / V functions and the highest Q values available in the industry. The economical SOT-23 package allows these devices to be used in a wide range of VHF-UHF and wireless microwave designs. All are available in single die 23-0 configuration (see configuration sheet). Other configurations are available - consult factory for availability.

This series of diodes meets RoHS requirements per EU Directive 2002/95/EC. Consult the factory for details.

APPLICATIONS

These devices are ideal for wide bandwidth linear VCO's from VHF through 1500 MHz. They are especially well suited for economy applications that demand ruggedness and repeatability. Straight line frequency Vs. Voltage functions are realized across mid voltage ranges. They can also be used in voltage variable filter and phase shifting applications which demand higher peak voltage handling and lower distortion by selecting back to back configurations. Consult factory for availability.

| ABSOLUTE MAXIMUM RATINGS AT 25° C (UNLESS OTHERWISE SPECIFIED) | | | | | |
|---|------------------|-------------|---------|--|--|
| Rating | Symbol | Value | Unit | | |
| Maximum Working Voltage (KVX3xxx) | V _R | 27 | V | | |
| Maximum Working Voltage (KVX2xxx) | V _R | 22 | v | | |
| Maximum Leakage Current @ 80% of Rated V_B | I _R | 50 | nA | | |
| Forward Voltage @ 50mA | V _F | 1.0 | V | | |
| Thermal Coefficient of Capacitance @4 Volts | T _{CC} | 300 | ppm/ ⁰C | | |
| Storage Temperature | T _{STG} | -55 to +125 | °C | | |
| Operating Temperature | T _{OP} | -55 to +125 | ٥C | | |

IMPORTANT: For the most current data, consult our website: <u>www.MICROSEMI.com</u> Specifications are subject to change. Consult factory for the latest information.

These devices are ESD sensitive and must be handled using ESD precautions.

¹ Unless otherwise specified, these products are supplied with matte Tin terminations suitable for RoHS compliant assembly.

KEY FEATURES

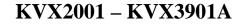
- Silicon Mesa Geometry
- High Reliability Dense SiO2
 Passivation
- Widest Tuning Ratios
- Highest Q Available
- Excellent Wide Band Linearity
- Mil Spec Performance/Economy Price
- RoHS Compliant¹
- Available on Tape & Reel for Automated Assembly

APPLICATIONS/BENEFITS

- High Linearity VCOs
- PLL VCOs
- Octave Bandwidth VCOs
- VVFs
- Low ϕ Noise VCO.s



KVX2001 – KVX3901A



SURFACE MOUNT VARACTOR DIODES Wide Bandwidth SOT-23 Hyperabrupt

RoHS



RoHS Compliant (e3)

20V Microwave Hyperabrupt Varactors

| | ELECTRICAL PARAMETERS @ 25°C (unless otherwise specified) | | | | | |
|---|---|--------------------------------|------------------------------|----------------------------------|--|-----------------------------|
| ſ | | | $C_{T}(pF)^{1}$ | С _т (рF) ¹ | С _т (р F) ¹ | |
| | NUMBER | I _R = 10uA (Min) | V _R = 0V (Min) | $V_R = 4V$ (Min – Max) | $V_R = 20V$ (Min – Max) | V _R =4V (Min) |
| | KVX2122 | 22 | 2.7 | 1.25 - 1.75 | 0.43 - 0.57 | 1000 |
| ſ | KVX2132 | 22 | 4.2 | 1.7 - 2.5 | 0.52 – 0.72 | 850 |
| Ī | KVX2142 | 22 | 6.3 | 2.2 - 3.8 | 0.68 - 0.96 | 700 |
| | KVX2152 | 22 | 11.9 | 3.7 - 5.5 | 0.94 - 1.3 | 600 |
| Ĩ | KVX2162 | 22 | 26.0 | 9.0 - 11.0 | 1.9 - 2.5 | 400 |

25V VHF/UHF Hyperabrupt Varactors

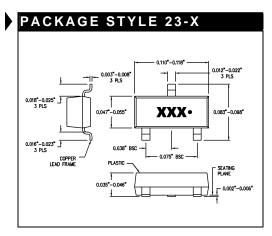
| | ELECTRICAL PARAMETERS @ 25°C (unless otherwise specified) | | | | |
|---|---|--------------------------------|----------------------------------|----------------------------------|-----------------------------|
| | MODEL | V _B (V) | C _T (pF) ¹ | C _T (pF) ¹ | Q ² |
| | NUMBER | I _R = 10uA (Min) | V _R = 3V (Min) | $V_R = 25V$ (Min – Max) | V _R =4V (Min) |
| ĺ | KVX31S1 | 27 | 9.5 - 14.5 | 1.8 - 2.8 | 200 |
| | KVX3201A | 27 | 9.5 - 14.5 | 1.8 - 2.8 | 750 |
| | KVX38S2 | 27 | 26.0 - 32.0 | 4.3- 6.0 | 200 |
| | KVX3901A | 27 | 26.0 - 32.0 | 4.3 - 6.0 | 500 |

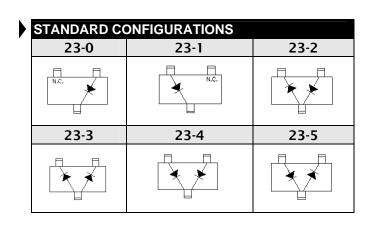
20VHF/UHF Hyperabrupt Varactors

| | ELECTRICAL PARAMETERS @ 25°C (unless otherwise specified) | | | | | |
|---|---|--------------------------------|----------------------------------|----------------------------------|-------------------------------------|-----------------------------|
| | MODEL | V _B (V) | C _T (pF) ¹ | C _T (pF) ¹ | C _T (pF) ¹ | Q ² |
| | NUMBER | I _R = 10uA (Min) | V _R = 4V (Min) | $V_R = 8V$ (Min – Max) | V _R = 20V (Min – Max) | V _R =4V (Min) |
| ĺ | KVX2001 | 22 | 18 - 22 | 7.5 - 10.5 | 3.1 - 3.9 | 160 |
| | KVX2201 | 22 | 45 - 55 | 18 - 25 | 7.3 - 9.2 | 125 |
| | KVX2301 | 22 | 100 - 120 | 39 - 55 | 15 - 19 | 80 |

1. Capacitance is measured at f = 1 MHz

2. Q is determined at $V_R = 4V$, f = 50 MHz by $Q = 1/2\pi fRsCj$





Mouser Electronics

Authorized Distributor

Click to View Pricing, Inventory, Delivery & Lifecycle Information:

Microchip:

<u>KVX2001-23-0</u> <u>KVX2122-23-0</u> <u>KVX2132-23-0</u> <u>KVX2162-23-0</u> <u>KVX2201-23-0</u> <u>KVX2301-23-0</u> <u>KVX31S1-23-0</u> KVX38S2-23-0 KVX3901A-23-0 KVX3901A-23-4