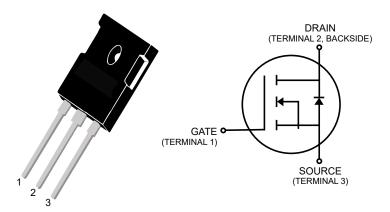
700V, 90 mΩ N-Channel mSiC[™] MOSFET

MSC090SMA070B



Product Overview

700V, 90 m Ω typical at V_{GS} = 20V, 102 m Ω typical at V_{GS} = 18V, Silicon Carbide (SiC) N-Channel MOSFET, TO-247.



Features

- AEC-Q101 qualified option available
- · Low capacitances and low gate charge
- Fast switching speed due to low internal gate resistance (ESR)
- Stable operation at high junction temperature, $T_{I(max)} = 175 \, ^{\circ}\text{C}$
- · Fast and reliable body diode
- Superior avalanche ruggedness
- RoHS compliant

Benefits

- High efficiency to enable lighter and more compact system
- Simple to drive and easy to parallel
- Improved thermal capabilities and lower switching losses
- · Eliminates the need for external freewheeling diode
- · Lower system cost of ownership

Applications

- Photovoltaic (PV) inverter, converter, and industrial motor drives
- Smart grid transmission and distribution
- Induction heating and welding
- · Hybrid Electric Vehicle (HEV) powertrain and Electric Vehicle (EV) charger
- Power supply and distribution

1. Device Specifications

This section shows the specifications of this device.

1.1 Absolute Maximum Ratings

The following table shows the absolute maximum ratings of this device.

Table 1-1. Absolute Maximum Ratings

Symbol	Parameter	Ratings	Unit
V _{DSS}	Drain source voltage	700	V
I _D	Continuous drain current at $T_C = 25$ °C	ain current at T _C = 25 °C 34	
	Continuous drain current at T _C = 100 °C	24	
I _{DM}	Pulsed drain current ¹	126	
V _{GS}	Gate-source voltage	23 to -10	V
	Transient gate-source voltage	25 to -12	
P _D	Total power dissipation at T _C = 25 °C	153	W
	Linear derating factor	1.0	W/°C

Note:

1. Repetitive rating: pulse width and case temperature are limited by the maximum junction temperature.

The following table shows the thermal and mechanical characteristics of this device.

Table 1-2. Thermal and Mechanical Characteristics

Symbol	Characteristic/Test Conditions	Min.	Тур.	Max.	Unit
$R_{\theta JC}$	Junction-to-case thermal resistance	_	0.75	0.98	°C/W
T _J	Operating junction temperature	-55	_	175	°C
T _{STG}	Storage temperature	-55	_	175	
T _L	Lead temperature for 10 seconds	_	_	300	°C
τ_{M}	Mounting torque, M3 screw for heat sink attachment (requires 1, not included)	_	0.8	_	N·m
Wt	Package weight	_	6.2	_	g

ESD practices should comply with JESD-625.

1.2 Electrical Performance

The following table shows the static characteristics of this device. T_J = 25 °C unless otherwise specified.

Table 1-3. Static Characteristics

Symbol	Characteristic	Test Conditions	Min.	Тур.	Max.	Unit
V _{(BR)DSS}	Drain-source breakdown voltage	$V_{GS} = 0V, I_D = 100 \mu A$	700	_	_	V
R _{DS(on)}	Drain-source on resistance ¹	V _{GS} = 20V, I _D = 15A	_	90	112	mΩ
		V _{GS} = 18V, I _D = 15A	_	102	_	
V _{GS(th)}	Gate-source threshold voltage	$V_{GS} = V_{DS}$, $I_D = 0.75 \text{ mA}$	1.9	3.0	5.0	V
I _{DSS}	Zero gate voltage drain current	$V_{DS} = 700V, V_{GS} = 0V$	_	0.1	25	μΑ
		V_{DS} = 700V, V_{GS} = 0V, T_{J} = 175 °C	_	1.5	_	
I _{GSS}	Gate-source leakage current	V _{GS} = 20V/–10V	_		±100	nA



Note:

1. Pulse test: pulse width < 380 μ s, duty cycle < 2%.

The following table shows the dynamic characteristics of this device. T_J = 25 °C unless otherwise specified. The dynamic characteristics are characterized, not 100% tested, at the recommended operating V_{GS} = 20V/–5V.

Table 1-4. Dynamic Characteristics

Symbol	Characteristic	Test Conditions	Min.	Тур.	Max.	Unit
C _{iss}	Input capacitance	V _{GS} = 0V	_	806	_	pF
C _{rss}	Reverse transfer capacitance	V _{DD} = 700V	_	9.0	_	
C _{oss}	Output capacitance	$V_{AC} = 25 \text{ mV}$ f = 200 kHz	_	106	_	
Q_{G}	Total gate charge	V _{GS} = -5V/20V	_	41	_	nC
Q _{GS}	Gate-source charge	V _{DD} = 470V	_	9.0	_	
Q_{GD}	Gate-drain charge	I _D = 15A	_	10	_	
t _{d(on)}	Turn-on delay time	V _{DD} = 470V	_	10	_	ns
t _r	Voltage rise time	$V_{GS} = -5V/20V$	_	9.0	_	
t _{d(off)}	Turn-off delay time	I _D = 14A	_	18	_	
t _f	Voltage fall time	$R_{G(ext)} = 8\Omega$	_	18	_	
E _{on}	Turn-on switching energy	Freewheeling diode = MSC090SMA070B (V _{GS} = -5V);	_	88	_	μJ
E _{off}	Turn-off switching energy	reference Figure 1-19	_	27	_	
ESR	Gate equivalent series resistance	f = 1 MHz, 25 mV, drain short	_	2.4	_	Ω
SCWT	Short circuit withstand time	$V_{DS} = 560V, V_{GS} = 20V$	_	3.0	_	μs
E _{AS}	Avalanche energy, single pulse	I _D = 15A	_	1100	_	mJ

The following table shows the body diode characteristics of this device. $T_J = 25$ °C unless otherwise specified. The body diode reverse recovery is characterized, not 100% tested.

Table 1-5. Body Diode Characteristics

Symbol	Characteristic	Test Conditions	Min.	Тур.	Max.	Unit
V_{SD}	Diode forward voltage	$I_{SD} = 15A, V_{GS} = 0V$	_	3.7	_	V
		$I_{SD} = 15A, V_{GS} = -5V$	_	3.9	5.0	
t _{rr}	Reverse recovery time	I_{SD} = 14A, V_{GS} = –5V, Drive R_G = 8Ω , V_{DD} =	_	21	_	ns
Q _{rr}	Reverse recovery charge	470V, dI/dt = –2700 A/μs	_	107	_	nC
I _{RRM}	Reverse recovery current		_	8.0	_	Α



1.3 Typical Performance Curves

Data for performance curves are characterized, not 100% tested.

Figure 1-1. Drain Current vs. V_{DS} at T_{J}

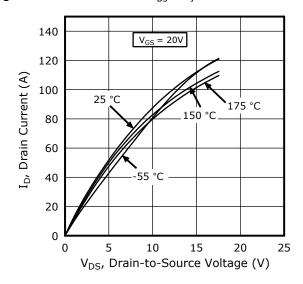


Figure 1-2. Drain Current vs. V_{DS} at V_{GS}

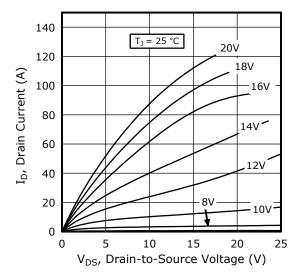


Figure 1-3. Drain Current vs. V_{DS} at V_{GS}

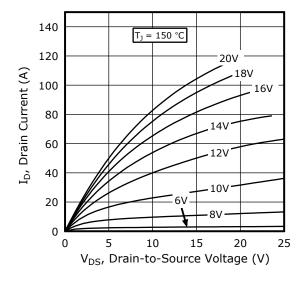


Figure 1-4. Drain Current vs. V_{DS} at V_{GS}

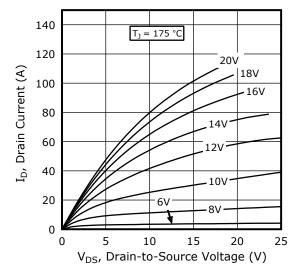




Figure 1-5. R_{DS(on)} vs. Junction Temperature

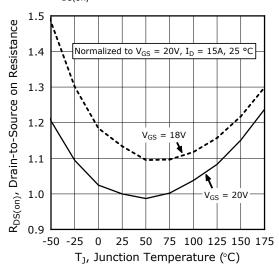


Figure 1-6. Gate Charge Characteristics

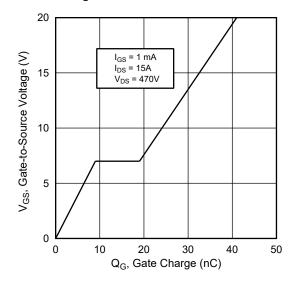


Figure 1-7. Capacitance vs. Drain-to-Source Voltage

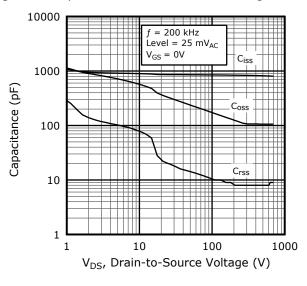


Figure 1-8. Output Charge vs. Drain-to-Source Voltage

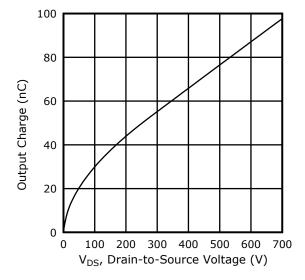




Figure 1-9. Output Stored Energy vs. V_{DS}

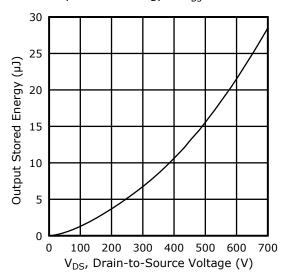


Figure 1-10. I_D vs. V_{DS} 3rd Quadrant Conduction

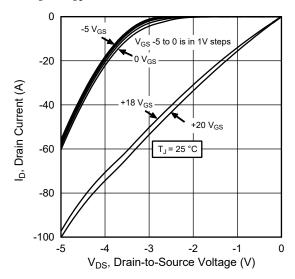


Figure 1-11. I_D vs. V_{DS} 3rd Quadrant Conduction

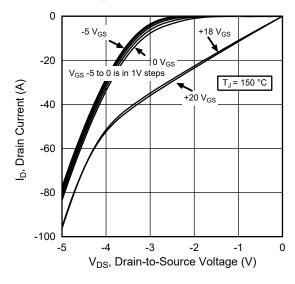


Figure 1-12. Switching Energy E_{on} vs. $V_{DS} \& I_{D}$

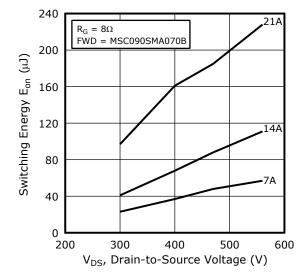




Figure 1-13. Switching Energy E_{off} vs. $V_{DS} \& I_{D}$

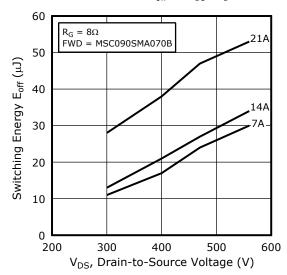


Figure 1-14. Switching Energy vs. R_G

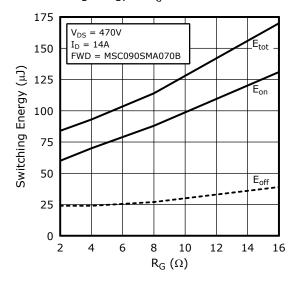


Figure 1-15. Switching Energy vs. Junction Temperature

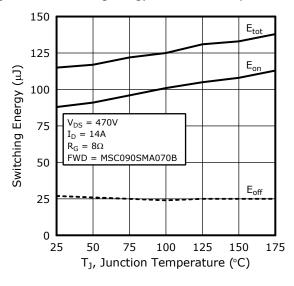


Figure 1-16. Threshold Voltage vs. Junction Temperature

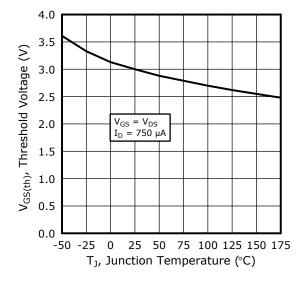




Figure 1-17. Forward Safe Operating Area

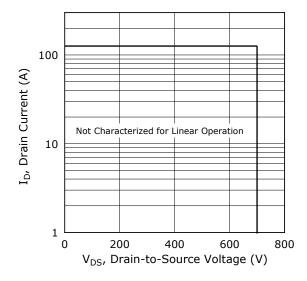
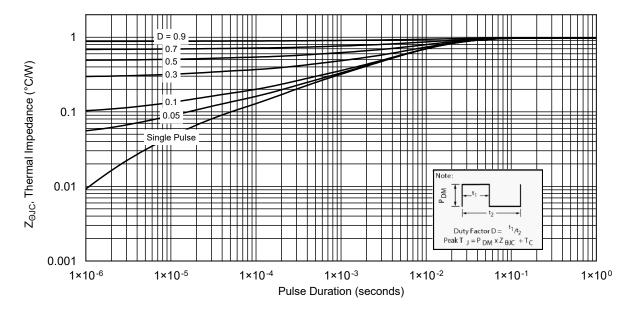
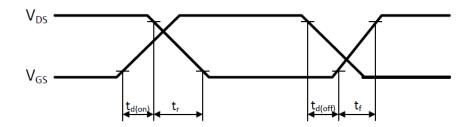


Figure 1-18. Maximum Transient Thermal Impedance



The following figure shows the switching waveform diagram of this device.

Figure 1-19. Switching Waveform





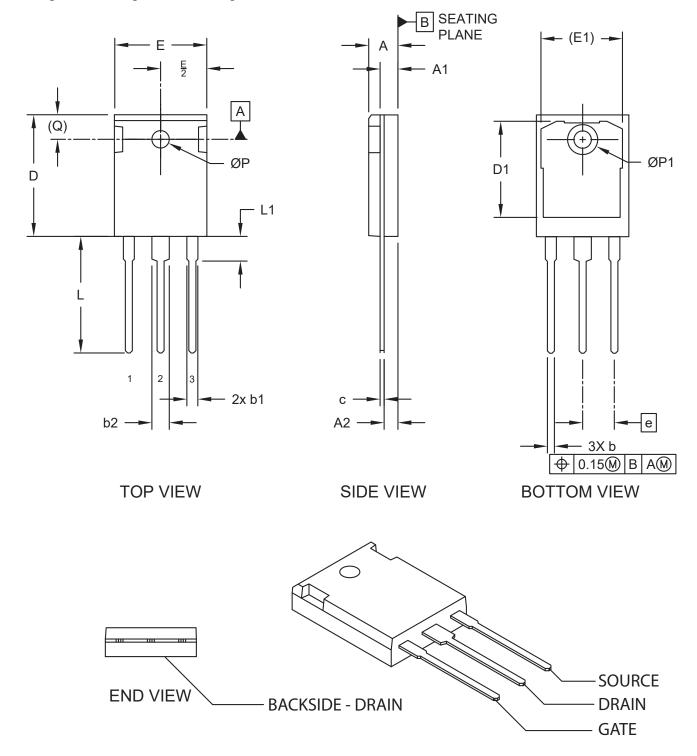
2. Package Specification

This section shows the package specification of this device.

2.1 Package Outline Drawing

The following figure illustrates the TO-247 package outline of this device.

Figure 2-1. Package Outline Drawing





The following table shows the TO-247 dimensions and should be used in conjunction with the package outline drawing.

Table 2-1. TO-247 Dimensions

Symbol	Description	Min. (mm)	Max. (mm)
N	Number of leads	3	·
е	Pitch	5.44 BSC	
Α	Overall height	4.70	5.31
A1	Tab height	1.50	2.49
A2	Seating plane to lead	2.21	2.59
b	Lead width	1.02	1.40
b1	Lead shoulder width (X2)	1.65	2.41
b2	Lead shoulder width	2.87	3.38
С	Lead thickness	0.41	0.79
L	Lead length	19.81	20.32
L1	Lead shoulder length	3.99	4.50
D	Molded body length	20.80	21.46
D1	Thermal pad length	16.25	17.65
Е	Total width	15.49	16.26
E1	Thermal pad width	13.10	14.50
Q	Hole center to tab edge	6.15 REF	
ØP	Hole diameter	3.51	3.81
ØP1	Thermal pad hole diameter	7.18 REF	

Notes:

Dimensioning and tolerancing per ASME Y14.5M.

- BSC: Basic dimension. Theoretically exact value shown without tolerances.
- REF: Reference dimension, usually without tolerance, for information purposes only.



3. Revision History

The revision history describes the changes that were implemented in the document. The changes are listed by revision, starting with the most current publication.

Table 3-1. Revision History

Revision	Date	Description
С	07/2024	Added τ_M symbol for mounting torque in Table 1-2.
В	05/2024	Updated Figure 1-5.
A	04/2024	The following changes are made in this revision of the document:
		Document migrated from Microsemi template to Microchip template; Assigned Microchip literature number DS-00005366A, which replaces the previous Microsemi literature number 050-7756.
		• Updated values in Table 1-1, Table 1-4, and Table 1-5.
		• Updated values for $R_{DS(on)},V_{GS(th)},$ and I_{DSS} in Table 1-3.
		Updated 1.3. Typical Performance Curves and 2.1. Package Outline Drawing.
Initial release (Microsemi Revision A)	09/2019	Document created.



Microchip Information

The Microchip Website

Microchip provides online support via our website at www.microchip.com/. This website is used to make files and information easily available to customers. Some of the content available includes:

- **Product Support** Data sheets and errata, application notes and sample programs, design resources, user's guides and hardware support documents, latest software releases and archived software
- **General Technical Support** Frequently Asked Questions (FAQs), technical support requests, online discussion groups, Microchip design partner program member listing
- **Business of Microchip** Product selector and ordering guides, latest Microchip press releases, listing of seminars and events, listings of Microchip sales offices, distributors and factory representatives

Product Change Notification Service

Microchip's product change notification service helps keep customers current on Microchip products. Subscribers will receive email notification whenever there are changes, updates, revisions or errata related to a specified product family or development tool of interest.

To register, go to www.microchip.com/pcn and follow the registration instructions.

Customer Support

Users of Microchip products can receive assistance through several channels:

- Distributor or Representative
- · Local Sales Office
- Embedded Solutions Engineer (ESE)
- Technical Support

Customers should contact their distributor, representative or ESE for support. Local sales offices are also available to help customers. A listing of sales offices and locations is included in this document.

Technical support is available through the website at: www.microchip.com/support

Microchip Devices Code Protection Feature

Note the following details of the code protection feature on Microchip products:

- Microchip products meet the specifications contained in their particular Microchip Data Sheet.
- Microchip believes that its family of products is secure when used in the intended manner, within operating specifications, and under normal conditions.
- Microchip values and aggressively protects its intellectual property rights. Attempts to breach the code protection features of Microchip product is strictly prohibited and may violate the Digital Millennium Copyright Act.
- Neither Microchip nor any other semiconductor manufacturer can guarantee the security of its code. Code protection does not mean that we are guaranteeing the product is "unbreakable".
 Code protection is constantly evolving. Microchip is committed to continuously improving the code protection features of our products.

Legal Notice

This publication and the information herein may be used only with Microchip products, including to design, test, and integrate Microchip products with your application. Use of this information in any other manner violates these terms. Information regarding device applications is provided only for your convenience and may be superseded by updates. It is your responsibility to ensure



that your application meets with your specifications. Contact your local Microchip sales office for additional support or, obtain additional support at www.microchip.com/en-us/support/design-help/client-support-services.

THIS INFORMATION IS PROVIDED BY MICROCHIP "AS IS". MICROCHIP MAKES NO REPRESENTATIONS OR WARRANTIES OF ANY KIND WHETHER EXPRESS OR IMPLIED, WRITTEN OR ORAL, STATUTORY OR OTHERWISE, RELATED TO THE INFORMATION INCLUDING BUT NOT LIMITED TO ANY IMPLIED WARRANTIES OF NON-INFRINGEMENT, MERCHANTABILITY, AND FITNESS FOR A PARTICULAR PURPOSE, OR WARRANTIES RELATED TO ITS CONDITION, QUALITY, OR PERFORMANCE.

IN NO EVENT WILL MICROCHIP BE LIABLE FOR ANY INDIRECT, SPECIAL, PUNITIVE, INCIDENTAL, OR CONSEQUENTIAL LOSS, DAMAGE, COST, OR EXPENSE OF ANY KIND WHATSOEVER RELATED TO THE INFORMATION OR ITS USE, HOWEVER CAUSED, EVEN IF MICROCHIP HAS BEEN ADVISED OF THE POSSIBILITY OR THE DAMAGES ARE FORESEEABLE. TO THE FULLEST EXTENT ALLOWED BY LAW, MICROCHIP'S TOTAL LIABILITY ON ALL CLAIMS IN ANY WAY RELATED TO THE INFORMATION OR ITS USE WILL NOT EXCEED THE AMOUNT OF FEES, IF ANY, THAT YOU HAVE PAID DIRECTLY TO MICROCHIP FOR THE INFORMATION.

Use of Microchip devices in life support and/or safety applications is entirely at the buyer's risk, and the buyer agrees to defend, indemnify and hold harmless Microchip from any and all damages, claims, suits, or expenses resulting from such use. No licenses are conveyed, implicitly or otherwise, under any Microchip intellectual property rights unless otherwise stated.

Trademarks

The Microchip name and logo, the Microchip logo, Adaptec, AVR, AVR logo, AVR Freaks, BesTime, BitCloud, CryptoMemory, CryptoRF, dsPIC, flexPWR, HELDO, IGLOO, JukeBlox, KeeLoq, Kleer, LANCheck, LinkMD, maXStylus, maXTouch, MediaLB, megaAVR, Microsemi, Microsemi logo, MOST, MOST logo, MPLAB, OptoLyzer, PIC, picoPower, PICSTART, PIC32 logo, PolarFire, Prochip Designer, QTouch, SAM-BA, SenGenuity, SpyNIC, SST, SST Logo, SuperFlash, Symmetricom, SyncServer, Tachyon, TimeSource, tinyAVR, UNI/O, Vectron, and XMEGA are registered trademarks of Microchip Technology Incorporated in the U.S.A. and other countries.

AgileSwitch, ClockWorks, The Embedded Control Solutions Company, EtherSynch, Flashtec, Hyper Speed Control, HyperLight Load, Libero, motorBench, mTouch, Powermite 3, Precision Edge, ProASIC, ProASIC Plus, ProASIC Plus logo, Quiet-Wire, SmartFusion, SyncWorld, TimeCesium, TimeHub, TimePictra, TimeProvider, and ZL are registered trademarks of Microchip Technology Incorporated in the U.S.A.

Adjacent Key Suppression, AKS, Analog-for-the-Digital Age, Any Capacitor, Anyln, AnyOut, Augmented Switching, BlueSky, BodyCom, Clockstudio, CodeGuard, CryptoAuthentication, CryptoAutomotive, CryptoCompanion, CryptoController, dsPICDEM, dsPICDEM.net, Dynamic Average Matching, DAM, ECAN, Espresso T1S, EtherGREEN, EyeOpen, GridTime, IdealBridge, IGaT, In-Circuit Serial Programming, ICSP, INICnet, Intelligent Paralleling, IntelliMOS, Inter-Chip Connectivity, JitterBlocker, Knob-on-Display, MarginLink, maxCrypto, maxView, memBrain, Mindi, MiWi, MPASM, MPF, MPLAB Certified logo, MPLIB, MPLINK, mSiC, MultiTRAK, NetDetach, Omniscient Code Generation, PICDEM, PICDEM.net, PICkit, PICtail, Power MOS IV, Power MOS 7, PowerSmart, PureSilicon, QMatrix, REAL ICE, Ripple Blocker, RTAX, RTG4, SAM-ICE, Serial Quad I/O, simpleMAP, SimpliPHY, SmartBuffer, SmartHLS, SMART-I.S., storClad, SQI, SuperSwitcher, SuperSwitcher II, Switchtec, SynchroPHY, Total Endurance, Trusted Time, TSHARC, Turing, USBCheck, VariSense, VectorBlox, VeriPHY, ViewSpan, WiperLock, XpressConnect, and ZENA are trademarks of Microchip Technology Incorporated in the U.S.A. and other countries.

SQTP is a service mark of Microchip Technology Incorporated in the U.S.A.

The Adaptec logo, Frequency on Demand, Silicon Storage Technology, and Symmcom are registered trademarks of Microchip Technology Inc. in other countries.

GestIC is a registered trademark of Microchip Technology Germany II GmbH & Co. KG, a subsidiary of Microchip Technology Inc., in other countries.



All other trademarks mentioned herein are property of their respective companies.

© 2024, Microchip Technology Incorporated and its subsidiaries. All Rights Reserved.

ISBN: 978-1-6683-0083-1

Quality Management System

For information regarding Microchip's Quality Management Systems, please visit www.microchip.com/quality.



Worldwide Sales and Service

AMERICAS	ASIA/PACIFIC	ASIA/PACIFIC	EUROPE
Corporate Office	Australia - Sydney	India - Bangalore	Austria - Wels
2355 West Chandler Blvd.	Tel: 61-2-9868-6733	Tel: 91-80-3090-4444	Tel: 43-7242-2244-39
Chandler, AZ 85224-6199	China - Beijing	India - New Delhi	Fax: 43-7242-2244-393
Геl: 480-792-7200	Tel: 86-10-8569-7000	Tel: 91-11-4160-8631	Denmark - Copenhagen
Fax: 480-792-7277	China - Chengdu	India - Pune	Tel: 45-4485-5910
Technical Support: www.microchip.com/support	Tel: 86-28-8665-5511	Tel: 91-20-4121-0141	Fax: 45-4485-2829
Web Address:	China - Chongqing	Japan - Osaka	Finland - Espoo
www.microchip.com	Tel: 86-23-8980-9588	Tel: 81-6-6152-7160	Tel: 358-9-4520-820
Atlanta	China - Dongguan	Japan - Tokyo	France - Paris
Duluth, GA	Tel: 86-769-8702-9880	Tel: 81-3-6880- 3770	Tel: 33-1-69-53-63-20
Tel: 678-957-9614	China - Guangzhou	Korea - Daegu	Fax: 33-1-69-30-90-79
Fax: 678-957-1455	Tel: 86-20-8755-8029	Tel: 82-53-744-4301	Germany - Garching
Austin, TX	China - Hangzhou	Korea - Seoul	Tel: 49-8931-9700
Гel: 512-257-3370	Tel: 86-571-8792-8115	Tel: 82-2-554-7200	Germany - Haan
Boston	China - Hong Kong SAR	Malaysia - Kuala Lumpur	Tel: 49-2129-3766400
Westborough, MA	Tel: 852-2943-5100	Tel: 60-3-7651-7906	Germany - Heilbronn
Tel: 774-760-0087	China - Nanjing	Malaysia - Penang	Tel: 49-7131-72400
Fax: 774-760-0088	Tel: 86-25-8473-2460	Tel: 60-4-227-8870	Germany - Karlsruhe
Chicago	China - Qingdao	Philippines - Manila	Tel: 49-721-625370
tasca, IL	Tel: 86-532-8502-7355	Tel: 63-2-634-9065	Germany - Munich
Геl: 630-285-0071 Fax: 630-285-0075	China - Shanghai	Singapore	Tel: 49-89-627-144-0
-ax. 650-265-0075 Dallas	Tel: 86-21-3326-8000	Tel: 65-6334-8870	Fax: 49-89-627-144-44
	China - Shenyang	Taiwan - Hsin Chu	Germany - Rosenheim
Addison, TX Tel: 972-818-7423	Tel: 86-24-2334-2829	Tel: 886-3-577-8366	Tel: 49-8031-354-560
Fax: 972-818-2924	China - Shenzhen	Taiwan - Kaohsiung	Israel - Hod Hasharon
Detroit	Tel: 86-755-8864-2200	Tel: 886-7-213-7830	Tel: 972-9-775-5100
Novi, MI	China - Suzhou	Taiwan - Taipei	Italy - Milan
Tel: 248-848-4000	Tel: 86-186-6233-1526	Tel: 886-2-2508-8600	Tel: 39-0331-742611
Houston, TX	China - Wuhan	Thailand - Bangkok	Fax: 39-0331-466781
Геl: 281-894-5983	Tel: 86-27-5980-5300	Tel: 66-2-694-1351	Italy - Padova
ndianapolis	China - Xian	Vietnam - Ho Chi Minh	Tel: 39-049-7625286
Noblesville, IN	Tel: 86-29-8833-7252	Tel: 84-28-5448-2100	Netherlands - Drunen
Геl: 317-773-8323	China - Xiamen	Tel. 84-28-5448-2100	Tel: 31-416-690399 Fax: 31-416-690340
Fax: 317-773-5453			
Tel: 317-536-2380	Tel: 86-592-2388138		Norway - Trondheim
Los Angeles	China - Zhuhai		Tel: 47-72884388
Mission Viejo, CA	Tel: 86-756-3210040		Poland - Warsaw
Геl: 949-462-9523 Fax: 949-462-9608			Tel: 48-22-3325737
Tel: 951-273-7800			Romania - Bucharest
Raleigh, NC			Tel: 40-21-407-87-50
Геl: 919-844-7510			Spain - Madrid
New York, NY			Tel: 34-91-708-08-90 Fax: 34-91-708-08-91
Геl: 631-435-6000			
San Jose, CA			Sweden - Gothenberg Tel: 46-31-704-60-40
Tel: 408-735-9110			
Геl: 408-436-4270			Sweden - Stockholm
Canada - Toronto			Tel: 46-8-5090-4654
Tel: 905-695-1980			UK - Wokingham
Fax: 905-695-2078			Tel: 44-118-921-5800

Mouser Electronics

Authorized Distributor

Click to View Pricing, Inventory, Delivery & Lifecycle Information:

Microchip:

MSC090SMA070B MSC090SMA070S MSC090SMA070SA MSC090SMA070SDT/R