

Features

- High Current Capability, High Efficiency
- Halogen Free Available Upon Request By Adding Suffix "-HF"
- Lead Free Finish/RoHS Compliant(Note 1) ("P" Suffix Designates Compliant. See Ordering Information)
- Epoxy Meets UL 94 V-0 Flammability Rating
- Moisture Sensitivity Level 1

Maximum Ratings

- Mounting Torgue: 5 in-lbs Maximum
- Operating Junction Temperature Range: -55°C to +150°C
- Storage Temperature Range: -55°C to +175°C
- Typical Thermal Resistance: 1.5°C/W Junction to Case

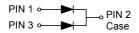
MCC Part Number	Device Marking	Maximum Recurrent Peak Reverse Voltage	Maximum RMS Voltage	Maximum DC Blocking Voltage
MBR1520CT	MBR1520CT	20V	14V	20V
MBR1530CT	MBR1530CT	30V	21V	30V
MBR1535CT	MBR1535CT	35V	24.5V	35V
MBR1540CT	MBR1540CT	40V	28V	40V
MBR1545CT	MBR1545CT	45V	31.5V	45V
MBR1560CT	MBR1560CT	60V	42V	60V
MBR1580CT	MBR1580CT	80V	56V	80V
MBR15100CT	MBR15100CT	100V	70V	100V

Electrical Characteristics @ 25°C Unless Otherwise Specified

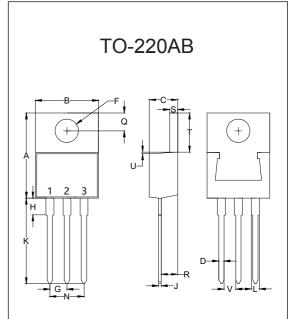
Average Forward Current	I _{F(AV)}	15A	T _C =125°C
Peak Forward Surge Current	I _{FSM}	150A	8.3ms,Half Sine
Maximum Instantaneous Forward Voltage			
MBR1520CT-45CT MBR1560CT	V_{F}	0.65V 0.75V	I _{FM} =7.5A T _{.I} =25°C
MBR1580CT-100CT		0.85V	., 20 0
Maximum Instantaneous Forward Voltage			
MBR1520CT-45CT	V_{F}	0.84V	I _{FM} =15A T _{.I} =25°C
MBR1560CT MBR1580CT-100CT		0.90V 0.95V	1 _J -25 C
Maximum Reverse			
Current at DC Blocking Voltage			
MBR1520CT-60CT	I_R	0.1mA 0.01mA	T _J =25°C;
MBR1580CT-100CT MBR1520CT-60CT		20mA	T _J =100°C
MBR1580CT-100CT		2mA	-

Note: 1. High Temperature Solder Exemption Applied, See EU Directive Annex 7a.

Internal Structure



15 Amp Schottky Barrier Rectifier 20 to 100 Volts



DIMENSIONS					
DIM	INCHES		MM		NOTE
DIIVI	MIN	MAX	MIN	MAX	NOTE
Α	0.560	0.625	14.22	15.88	
В	0.380	0.429	9.65	10.90	
С	0.140	0.201	3.56	5.10	
D	0.020	0.045	0.51	1.14	
F	0.131	0.170	3.34	4.31	Ф
G	0.079	0.121	2.01	3.07	
Н		0.250		6.35	
J	0.011	0.025	0.28	0.64	
K	0.500	0.580	12.70	14.73	
L	0.045	0.060	1.14	1.52	
N	0.158	0.242	4.02	6.14	
Q	0.087	0.135	2.22	3.43	
R	0.080	0.126	2.04	3.19	
S	0.045	0.055	1.14	1.39	
Т	0.230	0.270	5.84	6.86	
U		0.050		1.27	
V	0.045		1.15		



Curve Characteristics

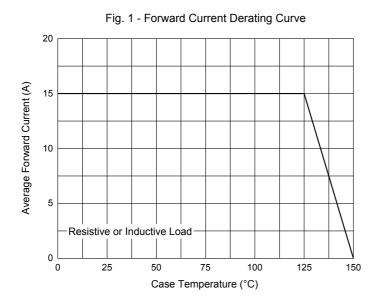


Fig. 3 - Typical Instantaneous Forward Characteristics

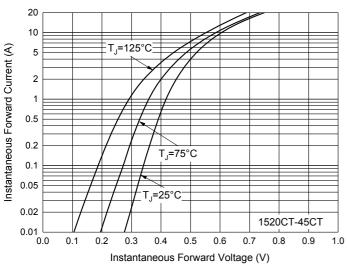


Fig. 2 - Typical Reverse Leakage Characteristics

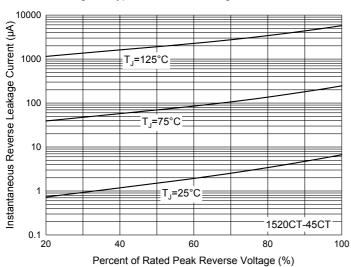


Fig. 2 - Maximum Non-Repetitive Peak Forward Surge
Current

175
150
100
90
100
75
25
8.3 ms Single Half Sine-Wave

0

Fig. I - Typical Instantaneous Forward Characteristics

Number of Cycles at 60 Hz

100

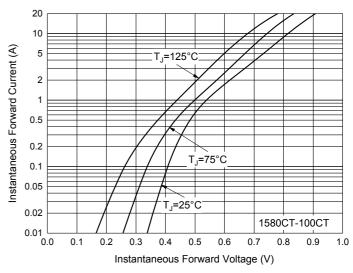
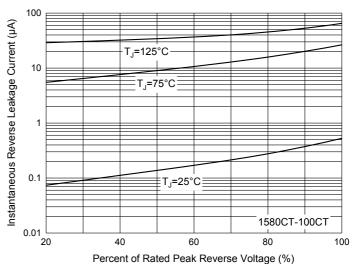


Fig. 2 - Typical Reverse Leakage Characteristics





Ordering Information

Device	Packing	
Part Number-BP	Bulk:50pcs/Tube,1Kpcs/Box,5Kpcs/Carton	

Note: Adding "-HF" Suffix For Halogen Free, eg. Part Number-BP-HF

IMPORTANT NOTICE

Micro Commercial Components Corp. reserves the right to make changes without further notice to any product herein to make corrections, modifications, enhancements, improvements, or other changes. **Micro Commercial Components Corp.** does not assume any liability arising out of the application or use of any product described herein; neither does it convey any license under its patent rights, nor the rights of others. The user of products in such applications shall assume all risks of such use and will agree to hold **Micro Commercial Components Corp.** and all the companies whose products are represented on our website, harmless against all damages. **Micro Commercial Components Corp.** products are sold subject to the general terms and conditions of commercial sale, as published at

https://www.mccsemi.com/Home/TermsAndConditions.

LIFE SUPPORT

MCC's products are not authorized for use as critical components in life support devices or systems without the express written approval of Micro Commercial Components Corporation.

CUSTOMER AWARENESS

Counterfeiting of semiconductor parts is a growing problem in the industry. Micro Commercial Components (MCC) is taking strong measures to protect ourselves and our customers from the proliferation of counterfeit parts. MCC strongly encourages customers to purchase MCC parts either directly from MCC or from Authorized MCC Distributors who are listed by country on our web page cited below. Products customers buy either from MCC directly or from Authorized MCC Distributors are genuine parts, have full traceability, meet MCC's quality standards for handling and storage. MCC will not provide any warranty coverage or other assistance for parts bought from Unauthorized Sources. MCC is committed to combat this global problem and encourage our customers to do their part in stopping this practice by buying direct or from authorized distributors.

Mouser Electronics

Authorized Distributor

Click to View Pricing, Inventory, Delivery & Lifecycle Information:

Micro Commercial Components (MCC):

<u>MBR1545CT-BP</u> <u>MBR15100CT-BP</u> <u>MBR1520CT-BP</u> <u>MBR1530CT-BP</u> <u>MBR1535CT-BP</u> <u>MBR1540CT-BP</u> MBR1560CT-BP MBR1580CT-BP