1:1 Flux Coupled Transformer 5 - 200 MHz



- Surface Mount Package
- 1:1 Impedance Ratio
- Centre Tap on Secondary
- 75 Ω Single Ended to 75 Ω Balanced
- Suitable for DOCSIS 3.0
- RoHS Compliant
- 260°C Reflow Compatible
- Available on Tape & Reel

Description

The MABA-011026 is a 1:1 flux coupled transformer in a surface mount package.

Ideally suited for CATV Broadband applications.

Ground 3 4

Input (

Functional Schematic

Pin Configuration

Pin #	Function
1	Primary Dot
3	Primary
4	Secondary
5	Secondary Centre Tap
6	Secondary Dot

Electrical Specifications: Freq. 5 - 200 MHz, $T_A = +25^{\circ}C$, $Z_0 = 75 \Omega$, $P_{IN} = 0 \text{ dBm}$

Parameter	Frequency Test Conditions (MHz)	Units	Min.	Тур.	Max.
Impedance Ratio	_	Ratio	_	1:1	_
Insertion Loss (Pin 1 - Pin 6)	5 - 60 60 - 150 150 - 200	dB		0.36 0.50 0.67	0.5 0.7 1.0
Amplitude Balance	5 - 60 60 - 200	dB	_	0.01 0.09	±0.1 ±0.5
Phase Balance	5 - 60 60 - 200		—	0.1 0.5	±1.0 ±3.0
Input Return Loss (Pin 1)	5 - 60 60 - 200	dB	20 12	29 19	—

Ordering Information

Part Number	Package
MABA-011026	2000 piece reel
MABA-011026-TB	Customer Test Board

1

Recommended Maximum Ratings

Parameter	Value
Input RF Power (28 dBm)	631 mW
DC Current (@ 5 V)	600 mA
Operating Temperature	-40°C to +100°C

MACOM Technology Solutions Inc. (MACOM) and its affiliates reserve the right to make changes to the product(s) or information contained herein without notice. Visit <u>www.macom.com</u> for additional data sheets and product information.



Rev. V3

6 Output 1

Ground

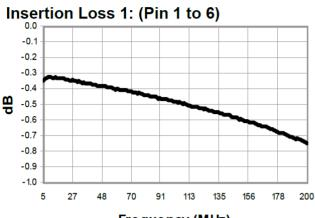
) Output 2

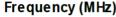


1:1 Flux Coupled Transformer 5 - 200 MHz

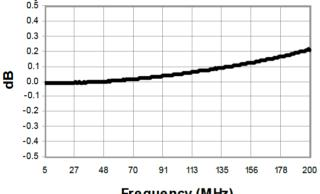
Rev. V3

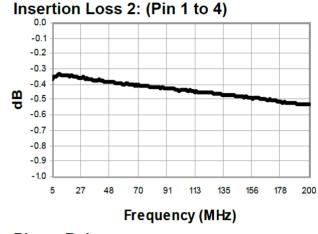
Typical Performance Curves

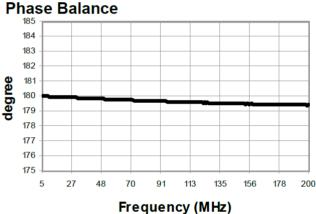




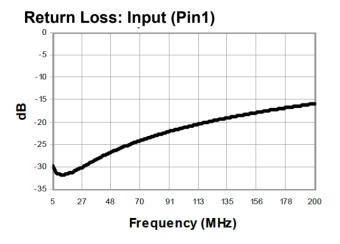
Amplitude Balance







Frequency (MHz)



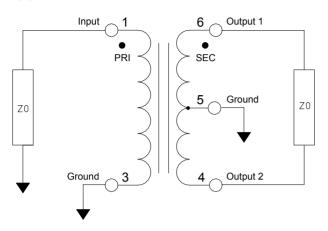
Full temperature plots available on request

2

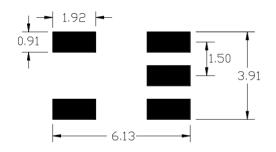
MACOM Technology Solutions Inc. (MACOM) and its affiliates reserve the right to make changes to the product(s) or information contained herein without notice. Visit <u>www.macom.com</u> for additional data sheets and product information.

1:1 Flux Coupled Transformer 5 - 200 MHz

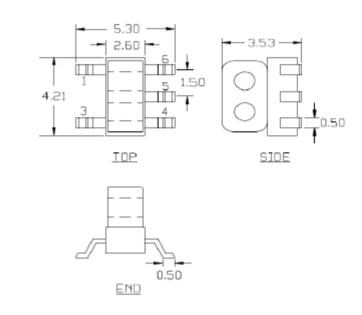
Application Circuit



PCB Layout



Outline Drawing



- 1. Dimensions in mm.
- 2. Tolerance: ±0.2 mm unless otherwise noted.
- 3. Model number and lot code are printed on the reel.
- 4. Plating finish: CuSn6

Tape & Reel Information

Parameter	Units	Value	
Qty per reel	-	2000	
Reel size	mm	330	
Tape width (W)	mm	12.00	
Pitch (P ₁)	mm	8.00	
A ₀	mm	5.6	
B ₀	mm	4.5	
K ₀	mm	4.0	
Orientation	-	F26	
Reference Application note ANI-019 for orientation			

MACOM Technology Solutions Inc. (MACOM) and its affiliates reserve the right to make changes to the product(s) or information contained herein without notice. Visit <u>www.macom.com</u> for additional data sheets and product information.

For further information and support please visit: <u>https://www.macom.com/support</u>



Rev. V3

1:1 Flux Coupled Transformer 5 - 200 MHz



Rev. V3

MACOM Technology Solutions Inc. All rights reserved.

Information in this document is provided in connection with MACOM Technology Solutions Inc ("MACOM") products. These materials are provided by MACOM as a service to its customers and may be used for informational purposes only. Except as provided in MACOM's Terms and Conditions of Sale for such products or in any separate agreement related to this document, MACOM assumes no liability whatsoever. MACOM assumes no responsibility for errors or omissions in these materials. MACOM may make changes to specifications and product descriptions at any time, without notice. MACOM makes no commitment to update the information and shall have no responsibility whatsoever for conflicts or incompatibilities arising from future changes to its specifications and product descriptions. No license, express or implied, by estoppels or otherwise, to any intellectual property rights is granted by this document.

THESE MATERIALS ARE PROVIDED "AS IS" WITHOUT WARRANTY OF ANY KIND, EITHER EXPRESS OR IMPLIED, RELATING TO SALE AND/OR USE OF MACOM PRODUCTS INCLUDING LIABILITY OR WARRANTIES RELATING TO FITNESS FOR A PARTICULAR PURPOSE, CONSEQUENTIAL OR INCIDENTAL DAMAGES, MERCHANTABILITY, OR INFRINGEMENT OF ANY PATENT, COPYRIGHT OR OTHER INTELLECTUAL PROPERTY RIGHT. MACOM FURTHER DOES NOT WARRANT THE ACCURACY OR COMPLETENESS OF THE INFORMATION, TEXT, GRAPHICS OR OTHER ITEMS CONTAINED WITHIN THESE MATERIALS. MACOM SHALL NOT BE LIABLE FOR ANY SPECIAL, INDIRECT, INCIDENTAL, OR CONSEQUENTIAL DAMAGES, INCLUDING WITHOUT LIMITATION, LOST REVENUES OR LOST PROFITS, WHICH MAY RESULT FROM THE USE OF THESE MATERIALS.

MACOM products are not intended for use in medical, lifesaving or life sustaining applications. MACOM customers using or selling MACOM products for use in such applications do so at their own risk and agree to fully indemnify MACOM for any damages resulting from such improper use or sale.

⁴

MACOM Technology Solutions Inc. (MACOM) and its affiliates reserve the right to make changes to the product(s) or information contained herein without notice. Visit <u>www.macom.com</u> for additional data sheets and product information.

Mouser Electronics

Authorized Distributor

Click to View Pricing, Inventory, Delivery & Lifecycle Information:

MACOM: MABA-011026