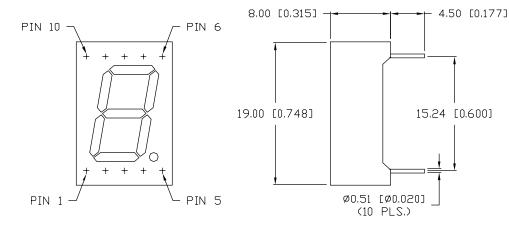
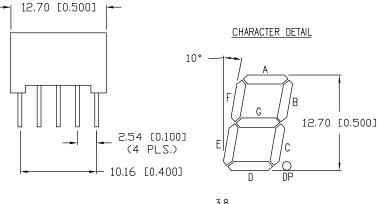
UNCONTROLLED DOCUMENT

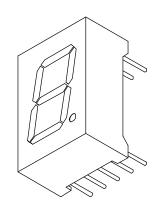
PART NUMBER

LDS-C503RI



ELECTRO-OPTICAL CHARACTERISTICS TA=25°C If=10mA					
MIN	TYP	MAX	UNITS	TEST COND	
	585		nm		
	2.1	2.5	۷f		
5.0			V_r	1 _r =100,uA	
	3900		μcd	$I_f = 10 \text{mA}$	
YELLOW					
GRAY					
MILKY WH	IITE DIFFUS	ED			
	MIN 5.0 YELLOW GRAY	MIN TYP 585 2.1 5.0 3900 YELLOW GRAY	MIN TYP MAX 585 2.1 2.5 5.0 3900 YELLOW	MIN TYP MAX UNITS 585 nm 2.1 2.5 Vf 5.0 Vr 3900 µcd YELLOW GRAY	





LIMITS	0F	SAFE	OPERATION	ΑT	25°C

PARAMETER	MAX	UNITS
PEAK FORWARD CURRENT*	150	mA
STEADY CURRENT	30	mA
POWER DISSIPATION	105	mW
DERATE FROM 25°C	-1.2	mW/°C
OPERATING, STORAGE TEMP.	-40 TO +85	*C
SOLDERING TEMP.	+ 260	°C
2.0mm FROM BODY		3 SEC. MAX

* t<10uS

		J	,ŏ				
			CC)MMC	ON C	ATH(DDE
A B Z	C C A	D 2	E T	F 9	G C	5	

UNCONTROLLED DOCUMENT

*UNLESS OTHERWISE SPECIFIED TOLERANCES PER DECIMAL PRECISION ARE: X=±1 (±0.039), X.X=±0.5 (±0.020), X.XX=±0.25 (±0.010), X.XXX=±0.127 (±0.005). LEAD SIZE=±0.05 (±0.002), LEAD LENGTH=±0.75 (±0.030), MIN= +DECIMAL PRECISION ARE: X=±1 (±0.039), X.X=±0.5 (±0.010), X.XXX=±0.127 (±0.005). LEAD SIZE=±0.05 (±0.002), LEAD SIZE=±0.05 (±0.002), LEAD SIZE=±0.05 (±0.002), LEAD SIZE=±0.05 (±0.003), MIN= +DECIMAL PRECISION ARE: X=±1 (±0.039), X.X=±0.5 (±0.010), X.XXX=±0.127 (±0.005). LEAD SIZE=±0.05 (±0.002), LEAD SIZE=±0.05 (±0.002), LEAD SIZE=±0.05 (±0.002), MIN= +DECIMAL PRECISION ARE: X=±1 (±0.039), X.X=±0.5 (±0.010), X.XXX=±0.127 (±0.005). LEAD SIZE=±0.05 (±0.002), LEAD SIZE=±0.05 (±0.002), MIN= +DECIMAL PRECISION ARE: X=±0.127 (±0.005). LEAD SIZE=±0.05 (±0.002), LEAD SIZE=±0.05 (±0.000), MIN= +DECIMAL PRECISION ARE: X=±0.127 (±0.005). LEAD SIZE=±0.05 (±0.000), MIN= +DECIMAL PRECISION ARE: X=±0.127 (±0.005). LEAD SIZE=±0.05 (±0.000), MIN= +DECIMAL PRECISION ARE: X=±0.127 (±0.005). LEAD SIZE=±0.05 (±0.000), MIN= +DECIMAL PRECISION ARE: X=±0.127 (±0.005). LEAD SIZE=±0.05 (±0.000), MIN= +DECIMAL PRECISION ARE: X=±0.127 (±0.005). LEAD SIZE=±0.05 (±0.000), MIN= +DECIMAL PRECISION ARE: X=±0.127 (±0.005). LEAD SIZE=±0.05 (±0.000), MIN= +DECIMAL PRECISION ARE: X=±0.127 (±0.005). LEAD SIZE=±0.05 (±0.000), MIN= +DECIMAL PRECISION ARE: X=±0.127 (±0.005). LEAD SIZE=±0.05 (±0.000), MIN= +DECIMAL PRECISION ARE: X=±0.127 (±0.005). LEAD SIZE=±0.05 (±0.000), MIN= +DECIMAL PRECISION ARE: X=±0.127 (±0.005). LEAD SIZE=±0.05 (±0.000), MIN= +DECIMAL PRECISION ARE: X=±0.000 (±0.000), MIN= +DECIMAL PRECISION ARE: X=±0.00

REV.

PART NUMBER LDS-C503RI

0.50" SINGLE DIGIT SEVEN SEGMENT LED DISPLAY. 585nm YELLOW, GRAY FACE, WHITE SEGMENTS, COMMON CATHODE, RIGHT DECIMAL.

CONFIDENTIAL INFORMATION

THE INFORMATION CONTAINED IN THIS DOCUMENT IS THE PROPERTY OF LUMEX INC. EXCEPT AS SPECIFICALLY AUTHORIZED IN WRITING BY LUMEX INC., THE HOLDER OF THIS DOCUMENT SHALL KEEP ALL INFORMATION CONTAINED HEREIN CONFIDENTIAL AND SHALL PROTECT SAME IN WHOLE OR IN PART FROM DISCLOSURE AND DISSEMINATION TO ALL THIRD PARTIES.

RELIABILITY NOTE

OUR MANY YEARS OF EXPERIENCE DATA ACCUMULATION INDICATE THAT SOLDER HEAT IS A MAJOR CAUSE OF EARLY AND FUTURE FAILURE. PLEASE PAY ATTENTION TO YOUR SOLDERING PROCESS.



290 E. HELEN ROAD PALATINE, IL 60067-6976 PHONE: +1.847.359.2790 US WEB: www.lumex.com

TW WEB: www.lumex.com.tw APPROVED BY: DATE: DRAWN BY: CHECKED BY:

4.15.03 PAGE: 1 OF 1 SCALE: N/A

Mouser Electronics

Authorized Distributor

Click to View Pricing, Inventory, Delivery & Lifecycle Information:

Lumex: LDS-C503RI