


08097160 & 08098100 BATTERY DISCONNECT SWITCHES

250A-350A • SPST • IP65 • M10/M12 Studs • Electrical bistable remote control



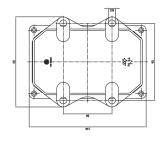
Description

In shape and design the current isolating switches with mechanical ON-OFF position are very similar to the models described in the preceding section. But there is one difference: while traditional current isolating switches require a minimum current when they are turned on, models with "mechanical ON-OFF position" absorb current only during the commuting phase or when switched from (OFF) to (ON) and vice versa. Generally referred to as "bistable with zero consumption," their switches turn to closed or open state of the electric circuit.

Features/Benefits

- 250A-350A continuous current rating
- Waterproof IP65/IPX7

Mounting Diagram



Specifications

Max Operating Voltage: 12V DC 24V DC

Max Continuous Current: 250A 08097200-08097260-08091761-

08097860-08098100

350A 08097160-08097161-08097261-

08097262

Commercial vehicles

Intermittent Current: 2500A at 3 sec Operating Temp: $-40 \,^{\circ}\text{C}$ to $+85 \,^{\circ}\text{C}$

Ingress Protection: IP65

Contacts: Tin-plated Brass
Terminals: M10 - M12 (brass)

Applications

Heavy trucks

Agricultural

Buses

Construction • Marine

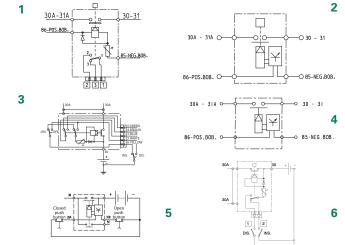
Web Resources

Download technical resources at:

littel fuse.com/Electrical Battery Disconnect Switches

Electrical Diagram

All the range ± disconnection separate coil feeding



Ordering Information

PART NUMBER	VOLTAGE	AMPERAGE	CIRCUITRY	MOUNTING	INGRESS	TERMINAL NUTS	IMAGE	DIAGRAM	NOTES
08097160	12V DC	350A	SPST	Bolt-Down	IP65-IPX7	M12 Tin-plated brass	В	2	manual remote control
08097161	12V DC	350A	SPST	Bolt-Down	IP65-IPX7	M12 Tin-plated brass	Е	1	manual remote control
08097200	24V DC	250A	SPST	Bolt-Down	IP65-IPX7	M10 Tin-plated brass	С	4	separate ON-OFF switch
08097260	24V DC	250A	SPST	Bolt-Down	IP65-IPX7	M10 Tin-plated brass	С	4	protection cover
08097261	24V DC	350A	SPST	Bolt-Down	IP65-IPX7	M12 Tin-plated brass	В	2	manual remote control
08097262	24V DC	350A	SPST	Bolt-Down	IP65-IPX7	M12 Tin-plated brass	Е	1	manual remote control
08091761	24V DC	250A	SPST	Bolt-Down	IP65-IPX7	M10-M12 Tin-plated brass	F	6	stif protection sheath
08097860	24V DC	250A	SPST	Bolt-Down	IP65-IPX7	M10-M12 Tin-plated brass	D	3	manual remote control
08098100	24V DC	250A	SPST	Bolt-Down	IP65-IPX7	M10 Tin-plated brass	А	5	disconnection the alternator

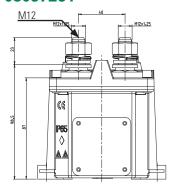
1 of 2

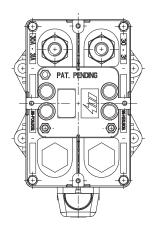


08097160 & 08098100 BATTERY DISCONNECT SWITCHES

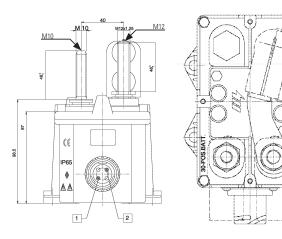
Dimensions in millimeters

08097160 08097261

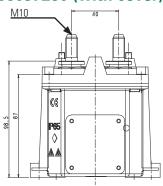


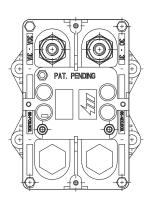


08091761

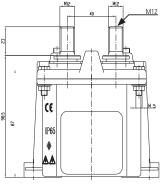


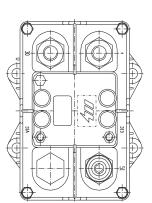
08097200 08097260 (with cover)



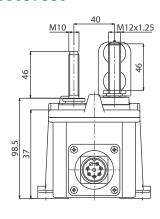


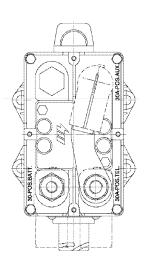
08098100



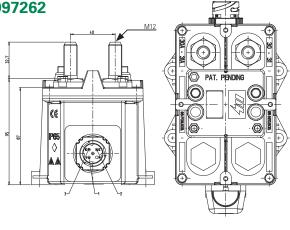


08097860





08097161 08097262





Visit **Littelfuse.com** for the most up-to-date product information. Littelfuse reserves the right to make product changes, without notice. Material in this document is as accurate as known at the time of publication.

Mouser Electronics

Authorized Distributor

Click to View Pricing, Inventory, Delivery & Lifecycle Information:

Littelfuse:

08097200 08097261 08097262 08098100 08097260 08097860 08091761 08097160 08097161