

5.0SMDJxxS Series, Single Chip Design











Agency Approvals

AGENCY FILE NUMBER R E230531

Maximum Ratings and Thermal Characteristics (T_A=25°C unless otherwise noted)

Parameter	Symbol	Value	Unit
Maximum Peak Pulse Power Dissipation at T _L =25°C by 10/1000µs Waveform (Fig.2)(Note 1)(Note 2)	P _{PPM}	5000	W
Power Dissipation on Infinite Heat Sink at T_L =50°C	P _D	6.5	W
Peak Forward Surge Current, 8.3ms Single Half Sine Wave (Note 3)	I _{FSM}	300	А
Maximum Instantaneous Forward Voltage at 100A for Unidirectional Only	V _F	3.5	V
Operating Temperature Range	T _J	-65 to 150	°C
Storage Temperature Range	T _{STG}	-65 to 175	°C
Typical Thermal Resistance Junction to Lead	R _{ejl}	15	°C/W
Typical Thermal Resistance Junction to Ambient	R _{eJA}	75	°C/W

Notes:

- 1. Non-repetitive current pulse , per Fig. 4 and derated above T_j (initial) =25°C per Fig. 3.
- 2. Mounted on copper pad area of 0.31x0.31" (8.0 x 8.0mm) to each terminal.
- 3. Measured on 8.3ms single half sine wave or equivalent square wave for unidirectional components only,duty cycle=4 per minute maximum

Description

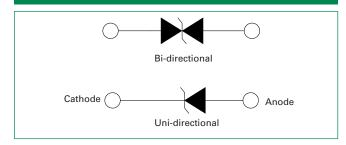
The 5.0SMDJxxS series, single chip design is designed specifically to protect sensitive electronic equipment from voltage transients induced by lightning and other transient voltage events.

Features

- 5000W peak pulse power capability at 10/1000µs waveform, repetition rate (duty cycles):0.01%
- Recognized to UL 497B as an Isolated Loop Circuit Protector
- DO214AB SMT package for minimized board space
- · Low profile package
- Typical failure mode is short from over-specified voltage or current
- Whisker test is conducted based on JEDEC JESD201A per its table 4a and 4c
- ESD protection of data lines in accordance with IEC 61000-4-2, ESD 30kV (Air), 30kV (Contact)
- EFT protection of data lines in accordance with IEC 61000-4-4
- · Built-in strain relief
- Glass passivated chip junction
- Very fast response time

- Excellent clamping capability
- Low incremental surge resistance
- Typical I_R less than 2μA when V_{BB} min>12V
- High temperature to reflow soldering guaranteed: 260°C/10sec
- V_{BB} @ T_J = V_{BB}@25°C $\times (1 + \alpha T \times (T_1 - 25))$ (aT:Temperature Coefficient)
- UL Recognized compound meeting flammability rating V-0
- Meet MSL level1, per J-STD-020, LF maximun peak of 260°C
- Matte tin lead-free plated
- Halogen free and RoHS compliant
- Pb-free E3 means 2nd level interconnect is Pb-free and the terminal finish material is tin(Sn) (IPC/ JEDEC J-STD-609A.01)

Functional Diagram



Applications

TVS components are ideal for the protection of I/O Interfaces, V_{cc} bus and other vulnerable circuits used in Telecom, Computer, Industrial and Consumer electronic applications.

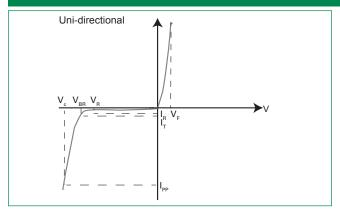


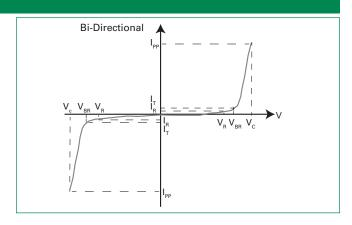
Electrical Characteristics (T_A=25°C unless otherwise noted)

Part Number (Uni)		Marking	Reverse Stand off Voltage V	Breakdown Voltage V _{BR} (Volts) @ I _T		Test Current	Maximum Clamping Voltage VC @I _{pp}	Maximum Peak Pulse Current I _{pp} (10/1000µs)	Maximum Clamping Voltage V _c @ I _{PP}	Maximum Peak Pulse Current I _{pp} (8/20µs)	Maximum Reverse Leakage I _R @ V _R	Maximum Temperature coefficient of V _{BR}	Agency Approval	
		UNI	ВІ	V _R (Volts)	Min	Max	(mA)	(10/1000µs) (V)	(A)	(8/20µs) (V)	(A)	(µA)	(%/c)	7.2
5.0SMDJ6.0AS	5.0SMDJ6.0CAS	5PAB	5BAB	6.0	6.67	7.37	10	10.3	485.4	13.3	2669.7	800.0	0.046	Х
5.0SMDJ6.5AS	5.0SMDJ6.5CAS	5PAE	5BAE	6.5	7.22	7.98	10	11.2	446.4	14.5	2455.2	500.0	0.052	Х
5.0SMDJ7.0AS	5.0SMDJ7.0CAS	5PAF	5BAF	7.0	7.78	8.60	10	12.0	416.7	15.5	2291.9	200.0	0.058	Χ
5.0SMDJ7.5AS	5.0SMDJ7.5CAS	5PAG	5BAG	7.5	8.33	9.21	1	12.9	387.6	16.7	2131.8	100.0	0.061	X
5.0SMDJ8.0AS	5.0SMDJ8.0CAS	5PAK	5BAK	8.0	8.89	9.83	1	13.6	367.6	17.6	2021.8	50.0	0.064	Χ
5.0SMDJ8.5AS	5.0SMDJ8.5CAS	5PAM	5BAM	8.5	9.44	10.4	1	14.4	347.2	18.6	1909.6	20.0	0.066	Х
5.0SMDJ9.0AS	5.0SMDJ9.0CAS	5PAP	5BAP	9.0	10.0	11.1	1	15.4	324.7	19.9	1785.9	10.0	0.069	Χ
5.0SMDJ10AS	5.0SMDJ10CAS	5PAR	5BAR	10.0	11.1	12.3	1	17.0	294.1	22.0	1617.6	5.0	0.071	Х
5.0SMDJ11AS	5.0SMDJ11CAS	5PAT	5BAT	11.0	12.2	13.5	1	18.2	274.7	23.5	1510.9	2.0	0.074	Χ
5.0SMDJ12AS	5.0SMDJ12CAS	5PAV	5BAV	12.0	13.3	14.7	1	19.9	251.3	25.7	1382.2	2.0	0.075	Х
5.0SMDJ13AS	5.0SMDJ13CAS	5PAX	5BAX	13.0	14.4	15.9	1	21.5	232.6	27.8	1279.3	2.0	0.076	Χ
5.0SMDJ14AS	5.0SMDJ14CAS	5PAZ	5BAZ	14.0	15.6	17.2	1	23.2	215.5	30.0	1185.3	2.0	0.080	X
5.0SMDJ15AS	5.0SMDJ15CAS	5PBE	5BBE	15.0	16.7	18.5	1	24.4	204.9	31.5	1127.0	2.0	0.083	Χ
5.0SMDJ16AS	5.0SMDJ16CAS	5PBG	5BBG	16.0	17.8	19.7	1	26.0	192.3	33.6	1057.7	2.0	0.084	X
5.0SMDJ17AS	5.0SMDJ17CAS	5PBK	5BBK	17.0	18.9	20.9	1	27.6	181.2	35.7	996.6	2.0	0.085	Χ
5.0SMDJ18AS	5.0SMDJ18CAS	5PBM	5BBM	18.0	20.0	22.1	1	29.2	171.2	37.7	941.6	2.0	0.088	Χ
5.0SMDJ20AS	5.0SMDJ20CAS	5PBP	5BBP	20.0	22.2	24.5	1	32.4	154.3	41.9	848.7	2.0	0.091	Χ
5.0SMDJ22AS	5.0SMDJ22CAS	5PBR	5BBR	22.0	24.4	26.9	1	35.5	140.8	45.9	774.4	2.0	0.092	X
5.0SMDJ24AS	5.0SMDJ24CAS	5PBT	5BBT	24.0	26.7	29.5	1	38.9	128.5	50.3	706.8	2.0	0.092	Χ
5.0SMDJ26AS	5.0SMDJ26CAS	5PBV	5BBV	26.0	28.9	31.9	1	42.1	118.8	54.4	653.4	2.0	0.093	Χ
5.0SMDJ28AS	5.0SMDJ28CAS	5PBX	5BBX	28.0	31.1	34.4	1	45.4	110.1	58.7	605.6	2.0	0.094	Χ
5.0SMDJ30AS	5.0SMDJ30CAS	5PBZ	5BBZ	30.0	33.3	36.8	1	48.4	103.3	62.5	568.2	2.0	0.096	Χ
5.0SMDJ33AS	5.0SMDJ33CAS	5PCB	5BCB	33.0	36.7	40.6	1	53.3	93.9	68.9	516.5	2.0	0.097	Χ
5.0SMDJ36AS	-	5PCE	-	36.0	40.0	44.2	1	58.1	86.1	75.1	430.5	2.0	0.098	X
-	5.0SMDJ36CAS	-	5BCE	36.0	40.0	44.2	1	58.1	77.5	75.1	430.5	2.0	0.098	X
5.0SMDJ40AS	-	5PCF	-	40.0	44.4	49.1	1	64.5	77.6	83.3	388.0	2.0	0.099	X
-	5.0SMDJ40CAS	-	5BCF	40.0	44.4	49.1	1	64.5	69.8	83.3	388.0	2.0	0.099	Х
5.0SMDJ43AS	-	5PCG	-	43.0	47.8	52.8	1	69.4	72.1	89.7	360.5	2.0	0.100	Х
-	5.0SMDJ43CAS	-	5BCG	43.0	47.8	52.8	1	69.4	64.8	89.7	360.5	2.0	0.100	Х
5.0SMDJ45AS	-	5PCK	-	45.0	50.0	55.3	1	72.7	68.8	93.9	344.0	2.0	0.101	Х
-	5.0SMDJ45CAS	-	5BCK	45.0	50.0	55.3	1	72.7	61.9	93.9	344.0	2.0	0.101	Х
5.0SMDJ48AS	-	5PCM	-	48.0	53.3	58.9	1	77.4	64.7	100.0	323.5	2.0	0.101	X
-	5.0SMDJ48CAS	-	5BCM	48.0	53.3	58.9	1	77.4	58.1	100.0	323.5	2.0	0.101	Χ
5.0SMDJ51AS	-	5PCP	-	51.0	56.7	62.7	1	82.4	60.7	106.5	303.5	2.0	0.101	X
-	5.0SMDJ51CAS	-	5BCP	51.0	56.7	62.7	1	82.4	54.6	106.5	303.5	2.0	0.101	Χ
5.0SMDJ54AS	-	5PCR	-	54.0	60.0	66.3	1	87.1	57.5	112.5	287.5	2.0	0.102	X
-	5.0SMDJ54CAS	-	5BCR	54.0	60.0	66.3	1	87.1	51.7	112.5	287.5	2.0	0.102	X
5.0SMDJ58AS	-	5PCT	-	58.0	64.4	71.2	1	93.6	53.5	120.9	267.5	2.0	0.103	X
-	5.0SMDJ58CAS	-	5BCT	58.0	64.4	71.2	1	93.6	48.1	120.9	267.5	2.0	0.103	X

For bidirectional type having $V_{\rm R}$ of 10 volts and less, the $I_{\rm R}$ limit is double.

I-V Curve Characteristics





- Peak Pulse Power Dissipation Max power dissipation
- **V**_R **Stand-off Voltage** -- Maximum voltage that can be applied to the TVS without operation
- **V**_{RR} **Breakdown Voltage** Maximum voltage that flows though the TVS at a specified test current (I_x)
- Clamping Voltage Peak voltage measured across the TVS at a specified Ippm (peak impulse current)
- $I_{_{\rm R}}$ Reverse Leakage Current -- Current measured at $V_{_{\rm R}}$
- $\hat{\mathbf{V}_{\mathbf{r}}}$ Forward Voltage Drop for Uni-directional



Ratings and Characteristic Curves (T,=25°C unless otherwise noted)

Figure 1 - TVS Transients Clamping Waveform

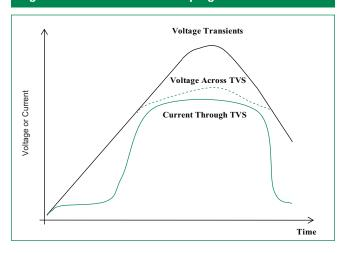


Figure 2 - Peak Pulse Power Rating



Figure 3 - Peak Pulse Power Derating Curve

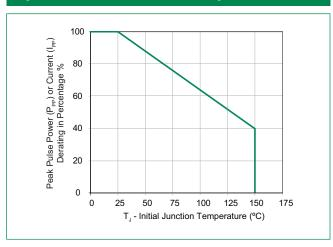


Figure 4 - Pulse Waveform

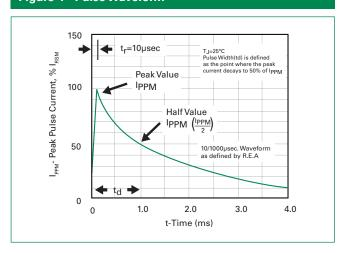


Figure 5 - Typical Junction Capacitance

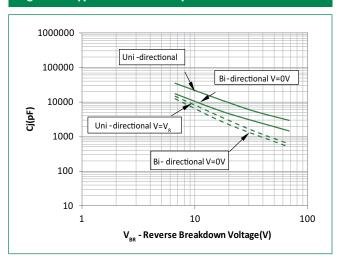


Figure 6 - Typical Transient Thermal Impedance

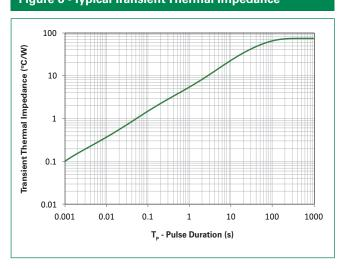




Figure 7 - Maximum Non-Repetitive Peak Forward Surge Current Uni-Directional Only

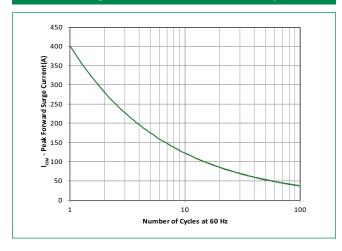
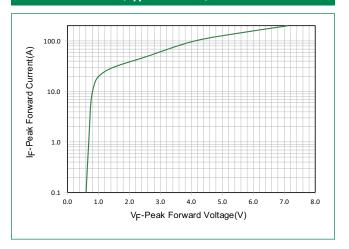
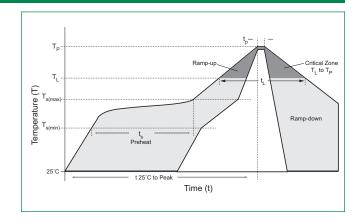


Figure 8 - Peak Forward Voltage Drop vs Peak Forward Current (Typical Values)



Soldering Parameters

Reflow Con	dition	Lead-free assembly		
	- Temperature Min (T _{s(min)})	150°C		
Pre Heat	- Temperature Max (T _{s(max)})	200°C		
	-Time (min to max) (t _L)	60 – 180 secs		
Average ran	np up rate (Liquidus Temp (T _L) to	3°C/second max		
T _{S(max)} to T _L -	Ramp-up Rate	3°C/second max		
Reflow	- Temperature (T _L) (Liquidus)	217°C		
	-Time (min to max) (t _L)	60 - 150 seconds		
Peak Tempe	rature (T _P)	260+0/-5 °C		
Time within (t _p)	n 5°C of actual peak Temperature	20 – 40 seconds		
Ramp-down	n Rate	6°C/second max		
Time 25°C t	o peak Temperature (T _P)	8 minutes Max.		
Do not exce	eed	260°C		



Physical Specifications

Weight	0.007 ounce, 0.21 grams
Case	JEDEC DO214AB. Molded compound body over glass passivated junction
Polarity	Color band denotes positive end (cathode) except for bidirectional versions.
Terminal	Matte Tin-plated leads, Solderable per JESD22-B102

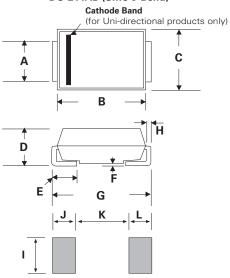
Environmental Specifications

High Temp. Storage	JESD22-A103
HTRB	JESD22-A108
Temperature Cycling	JESD22-A104
MSL	JEDEC-J-STD-020, Level 1
НЗТВВ	JESD22-A101
RSH	JESD22-A111



Dimensions

DO-214AB (SMC J-Bend)

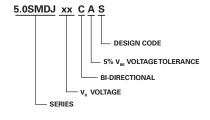


Dimensions	Inc	hes	Millimeters			
Dimensions	Min	Max	Min	Max		
А	0.114	0.126	2.900	3.200		
В	0.260	0.280	6.600	7.110		
С	0.220	0.245	5.590	6.220		
D	0.079	0.103	2.060	2.620		
Е	0.030	0.060	0.760	1.520		
F	-	0.008	-	0.203		
G	0.305	0.320	7.750	8.130		
Н	0.006	0.012	0.152	0.305		
1	0.129	-	3.300	-		
J	0.094	-	2.400	-		
K	-	0.165	-	4.200		
L	0.094	-	2.400	-		

Packaging Options

Part number	Component Package	Quantity	Packaging Option	Packaging Specification
5.0SMDJxxXXS	DO-214AB	3000	Tape & Reel - 16mm tape/13" reel	EIA STD RS-481

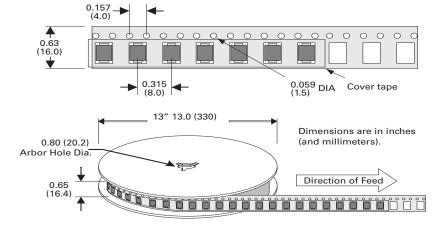
Part Numbering System

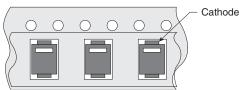


Part Marking System



Tape and Reel Specification





Disclaimer Notice - Information furnished is believed to be accurate and reliable. However, users should independently evaluate the suitability of and test each product selected for their own applications. Littelfuse products are not designed for, and may not be used in, all applications.

Read complete Disclaimer Notice at http://www.littelfuse.com/disclaimer-electronics.

Mouser Electronics

Authorized Distributor

Click to View Pricing, Inventory, Delivery & Lifecycle Information:

Littelfuse:

5.0SMDJ15AS 5.0SMDJ6.0AS 5.0SMDJ6.5AS 5.0SMDJ7.0AS 5.0SMDJ10AS 5.0SMDJ16AS 5.0SMDJ33CAS
5.0SMDJ43AS 5.0SMDJ54AS 5.0SMDJ40AS 5.0SMDJ33AS 5.0SMDJ58AS 5.0SMDJ7.5AS 5.0SMDJ26CAS
5.0SMDJ48AS 5.0SMDJ36AS 5.0SMDJ45AS 5.0SMDJ51AS 5.0SMDJ7.5CAS 5.0SMDJ13AS 5.0SMDJ6.5CAS
5.0SMDJ11AS 5.0SMDJ9.0AS 5.0SMDJ17CAS 5.0SMDJ6.0CAS 5.0SMDJ12CAS 5.0SMDJ8.0CAS 5.0SMDJ18AS
5.0SMDJ8.0AS 5.0SMDJ20CAS 5.0SMDJ28CAS 5.0SMDJ24AS 5.0SMDJ24CAS 5.0SMDJ30CAS 5.0SMDJ30AS
5.0SMDJ2CAS 5.0SMDJ17AS 5.0SMDJ8.5AS 5.0SMDJ22AS 5.0SMDJ15CAS 5.0SMDJ13CAS 5.0SMDJ14AS
5.0SMDJ16CAS 5.0SMDJ11CAS 5.0SMDJ14CAS 5.0SMDJ8.5CAS 5.0SMDJ9.0CAS 5.0SMDJ12AS
5.0SMDJ10CAS 5.0SMDJ11CAS 5.0SMDJ7.0CAS 5.0SMDJ20AS 5.0SMDJ26AS 5.0SMDJ12AS
5.0SMDJ10CAS 5.0SMDJ18CAS 5.0SMDJ7.0CAS 5.0SMDJ20AS 5.0SMDJ26AS 5.0SMDJ48CAS
5.0SMDJ54CAS 5.0SMDJ43CAS 5.0SMDJ51CAS 5.0SMDJ36CAS 5.0SMDJ45CAS 5.0SMDJ48CAS
5.0SMDJ58CAS