
### 15KPA-HRA Series





### **Agency Approvals**

Agency	Agency File Number
<i>7</i> 1°	E230531

# Maximum Ratings and Thermal Characteristics (T<sub>x</sub>=25°C unless otherwise noted)

Parameter	Symbol	Value	Unit
Peak Pulse Power Dissipation by 10/1000µs Test Waveform (Fig.2)(Note 1)	P <sub>PPM</sub>	15	kW
Steady State Power Dissipation on Infinite Heat Sink at T <sub>1</sub> =75°C	P <sub>D</sub>	8.0	W
Peak Forward Surge Current, 8.3ms Single Half Sine Wave Unidirectional Only (Note 2)	I <sub>FSM</sub>	400	А
Operating Junction and Storage Temperature Range	$T_J,\;T_STG$	-55 to 175	°C
Typical Thermal Resistance Junction to Lead	R <sub>eJL</sub>	8.0	°C/W
Typical Thermal Resistance Junction to Ambient	R <sub>eJA</sub>	40	°C/W

#### Notes

- 1. Non-repetitive current pulse per Fig. 4 and derated above T<sub>1</sub> (initial) =25°C per Fig 3.
- 2. Measured on 8.3ms single half sine wave or equivalent square wave, duty cycle=4 per minute maximum.

### **Descritions**

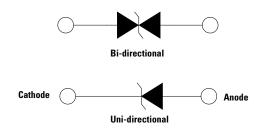
The 15KPA-HRA High Reliability Series is designed specifically to protect sensitive electronic equipment from voltage transients induced by lightning and other transient voltage events.

### **Features**

- 15 kW peak pulse capability at 10/1000µs waveform, repetition rate (duty cycles):0.01%
- Glass passivated chip junction in P600 package
- Fast response time: typically less than 1.0ps from 0 Volts to V<sub>RR</sub> min
- Excellent clamping capability
- Typical failure mode is short from over-specified voltage or current
- Whisker test is conducted based on JEDEC JESD201A per its table 4a and 4c
- IEC 61000-4-2 ESD 30kV(Air), 30kV (Contact)
- EFT protection of data lines in accordance with IEC 61000-4-4
- Low incremental surge resistance
- •Typical I<sub>R</sub> less than 2µA when V<sub>BR</sub> min>36V

- High temperature to reflow soldering guaranteed: 260°C/10sec / 0.375", (9.5mm) lead length, 5 lbs., (2.3kg) tension
- $V_{BR}$  @  $T_{J}$  =  $V_{BR}$  @  $25^{\circ}$ C x  $(1 + \alpha T \times (T_{J} 25))$  ( $\alpha$  T:Temperature Coefficient, typical value is 0.1%)
- UL Recognized compound meeting flammability rating V-0
- Lead-free matte tin plated package
- Halogen free and RoHS compliant
- Pb-free E3 means 2nd level interconnect is Pb-free and the terminal finish material is tin(Sn) (IPC/JEDEC J-STD-609A.01)

### **Functional Diagram**



### **Applications**

TVS Components are ideal for the protection of I/O interfaces,  $V_{\rm cc}$  bus and other vulnerable circuits used in telecom, computer, industrial and consumer electronic applications.



### Electrical Characteristics (T<sub>A</sub>=25°C unless otherwise noted)

Part Number (Uni)	Part Number (Bi)	Reverse Stand off Voltage V <sub>R</sub>	Breakdown Voltage V <sub>BR</sub> (Volts) @ I <sub>T</sub>		Test Current	Maximum Peak Pulse Current	Maximum Reverse Leakage I <sub>R</sub> @ V <sub>R</sub>	Maximum Clamping Voltage V <sub>C</sub> @ I <sub>pp</sub>	Agency Recognition
		(Volts)	MIN	MAX	(mA)	I <sub>pp</sub> (A)	(μ A)	(۷) <sup>'</sup>	
15KPA17A -HRA	15KPA17CA-HRA	17	18.99	20.79	50	515.4	5000	29.3	X
15KPA18A-HRA	15KPA18CA-HRA	18	20.11	22.01	50	488.7	5000	30.9	X
15KPA20A-HRA	15KPA20CA-HRA	20	22.34	24.46	20	440.2	1500	34.3	X
15KPA22A-HRA	15KPA22CA-HRA	22	24.57	26.91	10	407.0	500	37.1	X
15KPA24A-HRA	15KPA24CA-HRA	24	26.81	29.35	5	371.0	150	40.7	X
15KPA26A-HRA	15KPA26CA-HRA	26	29.04	31.80	5	343.2	50	44.0	X
15KPA28A-HRA	15KPA28CA-HRA	28	31.28	34.24	5	317.9	25	47.5	X
15KPA30A-HRA	15KPA30CA-HRA	30	33.51	36.7	5	297.8	15	50.7	X
15KPA33A-HRA	15KPA33CA-HRA	33	36.9	40.4	5	276.1	2	54.7	X
15KPA36A-HRA	15KPA36CA-HRA	36	40.2	44.0	5	252.5	2	59.8	X
15KPA40A-HRA	15KPA40CA-HRA	40	44.7	48.9	5	229.5	2	65.8	X
15KPA43A-HRA	15KPA43CA-HRA	43	48.0	52.6	5	216.3	2	69.8	X
15KPA45A-HRA	15KPA45CA-HRA	45	50.3	55.0	5	207.4	2	72.8	X
15KPA48A-HRA	15KPA48CA-HRA	48	53.6	58.7	5	194.3	2	77.7	X
15KPA51A-HRA	15KPA51CA-HRA	51	57.0	62.4	5	182.1	2	82.9	X
15KPA54A-HRA	15KPA54CA-HRA	54	60.3	66.0	5	172.2	2	87.7	X
15KPA58A-HRA	15KPA58CA-HRA	58	64.8	70.9	5	161.0	2	93.8	X
15KPA60A-HRA	15KPA60CA-HRA	60	67.0	73.4	5	155.0	2	97.4	X
15KPA64A-HRA	15KPA64CA-HRA	64	71.5	78.3	5	144.9	2	104.2	X
15KPA70A-HRA	15KPA70CA-HRA	70	78.2	85.6	5	132.9	2	113.6	X
15KPA75A-HRA	15KPA75CA-HRA	75	83.8	91.7	5	123.8	2	122.0	X
15KPA78A-HRA	15KPA78CA-HRA	78	87.1	95.4	5	119.7	2	126.1	X
15KPA85A-HRA	15KPA85CA-HRA	85	94.9	104.0	5	109.7	2	137.6	X
15KPA90A-HRA	15KPA90CA-HRA	90	100.5	110.1	5	103.7	2	145.6	X
15KPA100A-HRA	15KPA100CA-HRA	100	111.7	122.3	5	93.6	2	161.3	X
15KPA110A-HRA	15KPA110CA-HRA	110	122.9	134.5	5	84.5	2	178.6	X
15KPA120A-HRA	15KPA120CA-HRA	120	134.0	146.8	5	78.5	2	192.3	X
15KPA130A-HRA	15KPA130CA-HRA	130	145.2	159.0	5	72.5	2	208.3	X
15KPA150A-HRA	15KPA150CA-HRA	150	167.6	183.5	5	62.4	2	241.9	X
15KPA160A-HRA	15KPA160CA-HRA	160	178.7	195.7	5	58.4	2	258.6	X
15KPA170A-HRA	15KPA170CA-HRA	170	189.9	207.9	5	55.4	2	272.7	X
15KPA180A-HRA	15KPA180CA-HRA	180	201.1	220.1	5	52.3	2	288.5	X
15KPA200A-HRA	15KPA200CA-HRA	200	223.4	244.6	5	47.3	2	319.1	X
15KPA220A-HRA	15KPA220CA-HRA	220	245.7	269.1	5	42.4	2	356.0	X
15KPA240A-HRA	15KPA240CA-HRA	240	268.1	293.5	5	39.3	2	384.6	X
15KPA260A-HRA	15KPA260CA-HRA	260	290.4	318.0	5	36.2	2	416.7	X
15KPA280A-HRA	15KPA280CA-HRA	280	312.8	342.4	5	33.2	2	454.5	X

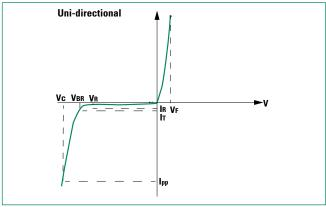


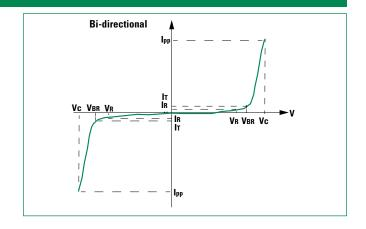
Screen Process	
100% Vision Inspection	MIL-STD-750 method 2074
100% High Temperature Storage Life (168hrs,175°C)	MIL-STD-750 method 1031
100% Temperature Cycle Test (-55 to 150°C, 20 cycles, dwell time 15 min)	MIL-STD-750 method 1051
100% Surge Test (2x)	MIL-STD-750 method 4066
100% HTRB 150°C Bias=VR(80% breakdown voltage, 96hrs, and each direction 96hrs for Bi-directional products)	MIL-STD-750 method 1038

Note: Up-screen program can be specified by customer's request via contacting Littelfuse service

Final Electrical Test( 100% 3 sigma limit, 100% dynamic test and PAT limit)

### **I-V Curve Characteristics**





MIL-STD-750 method 4016.4021.4011

- $\mathbf{P}_{\mathbf{PPM}}$  Peak Pulse Power Dissipation Max power dissipation
- Stand-off Voltage Maximum voltage that can be applied to the TVS without operation
- **V**<sub>BR</sub> **Breakdown Voltage** Maximum voltage that flows though the TVS at a specified test current (IT)
- Clamping Voltage Peak voltage measured across the TVS at a specified lppm (peak impulse current)
- $\textbf{I}_{\text{R}} \qquad \textbf{Reverse Leakage Current} \textbf{Current measured at V}_{\text{R}}$
- N<sub>F</sub> Forward Voltage Drop for Uni-directional

### Ratings and Characteristic Curves (T<sub>A</sub>=25°C unless otherwise noted)

### Figure 1 - TVS Transients Clamping Waveform

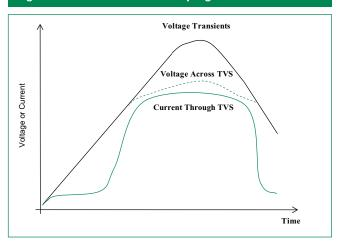
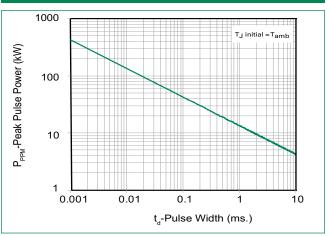


Figure 2 - Peak Pulse Power Rating Curve





### Ratings and Characteristic Curves (T,=25°C unless otherwise noted) (Continued)

### Figure 3 - Peak Pulse Power Derating Curve

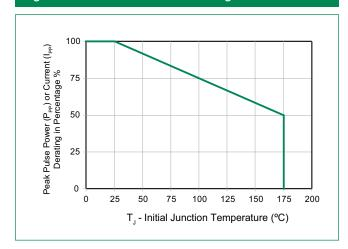


Figure 4 - Test Pulse Waveform

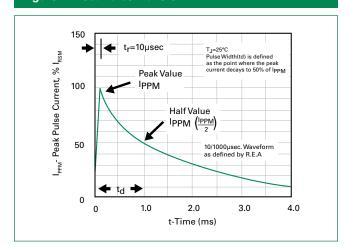


Figure 5 - Typical Junction Capacitance

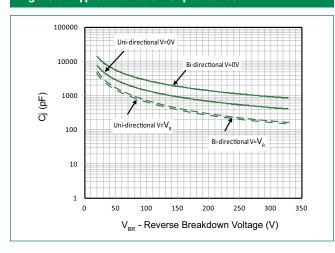


Figure 6 - Typical Transient Thermal Impedance

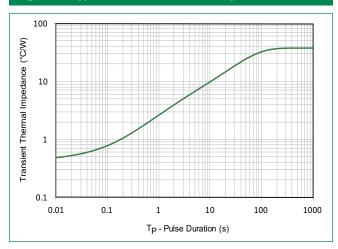


Figure 7 - Maximum Non-Repetitive Peak Forward Surge Current Uni-Directional Only

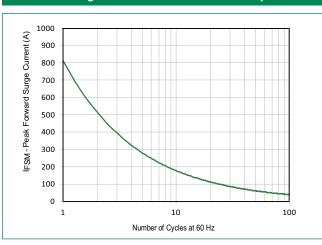
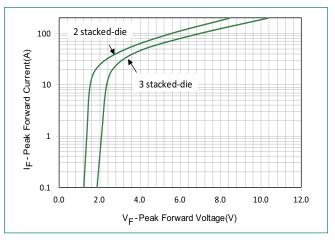


Figure 8 - Peak Forward Voltage Drop vs Peak Forward Current (Typical Values)



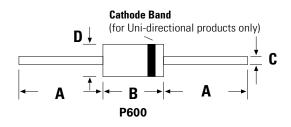
### **Physical Specifications**

Weight	0.07oz., 2.5g
Case	P600 molded plastic body over passivated junction.
Polarity	Color band denotes the cathode except Bipolar.
Terminal	Matte Tin axial leads, solderable per JESD22-B102.

# **Environmental Specifications**


High Temp. Storage	JESD22-A103
HTRB	JESD22-A108
Temperature Cycling	JESD22-A104
H3TRB	JESD22-A101
RSH	JESD22-B106

### **Dimensions**

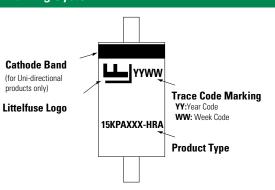


Dimensions	Inc	hes	Millimeters				
Difficusions	Min	Max	Min	Max			
Α	1.000	-	25.40	-			
В	0.340	0.360	8.60	9.10			
С	0.048	0.054	1.22	1.36			
D	0.340	0.360	8.60	9.10			

### **Part Numbering System**



### **Part Marking System**

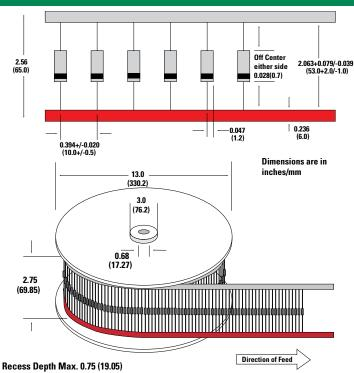


### **Packing Options**

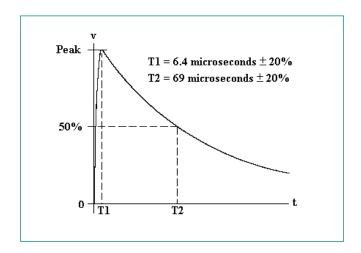
Part Number	Component Package	Quantity	Packaging Option	Packaging Specification
15KPAxxxXX-HRA	P600	800	Tape & Reel	EIA STD RS-296

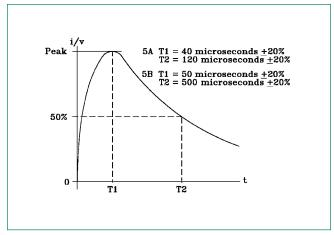


### **Tape and Reel Specification**



### RTCA/DO-160G Wave 4 and Wave 5







### Pin Injection Protection Per RTCA/DO-160G

Part Number	Part		25C					70C					120C			
	Number	Wave 4 (6.4/69us)		Wave 5a (40/120us)		Wave 4 (6.4/69us)		Wave 5a (40/120us)		Wave 4 (6.4/69us)		Wave 5a (40/120us)				
(Uni)	(Bi)	L3	L4	L5	L3	L4	L3	L4	L5	L3	L4	L3	L4	L5	L3	L4
		60A	150A	320A	300A	750A	60A	150A	320A	300A	750A	60A	150A	320A	300A	750A
15KPA17A -HRA	15KPA17CA-HRA	pass	pass	pass	pass	pass	pass	pass	pass	pass	pass	pass	pass	pass	pass	pass
15KPA18A-HRA	15KPA18CA-HRA	pass	pass	pass	pass	pass	pass	pass	pass	pass	pass	pass	pass	pass	pass	pass
15KPA20A-HRA	15KPA20CA-HRA	pass	pass	pass	pass	pass	pass	pass	pass	pass	pass	pass	pass	pass	pass	pass
15KPA22A-HRA	15KPA22CA-HRA	pass	pass	pass	pass	pass	pass	pass	pass	pass	pass	pass	pass	pass	pass	pass
15KPA24A-HRA	15KPA24CA-HRA	pass	pass	pass	pass	pass	pass	pass	pass	pass	pass	pass	pass	pass	pass	-
15KPA26A-HRA	15KPA26CA-HRA	pass	pass	pass	pass	pass	pass	pass	pass	pass	pass	pass	pass	pass	pass	-
15KPA28A-HRA	15KPA28CA-HRA	pass	pass	pass	pass	pass	pass	pass	pass	pass	pass	pass	pass	pass	pass	-
15KPA30A-HRA	15KPA30CA-HRA	pass	pass	pass	pass	pass	pass	pass	pass	pass	pass	pass	pass	pass	pass	-
15KPA33A-HRA	15KPA33CA-HRA	pass	pass	pass	pass	pass	pass	pass	pass	pass	pass	pass	pass	pass	pass	-
15KPA36A-HRA	15KPA36CA-HRA	pass	pass	pass	pass	pass	pass	pass	pass	pass	pass	pass	pass	pass	pass	-
15KPA40A-HRA	15KPA40CA-HRA	pass	pass	pass	pass	pass	pass	pass	pass	pass	pass	pass	pass	pass	pass	-
15KPA43A-HRA	15KPA43CA-HRA	pass	pass	pass	pass	pass	pass	pass	pass	pass	pass	pass	pass	pass	pass	-
15KPA45A-HRA	15KPA45CA-HRA	pass	pass	pass	pass	pass	pass	pass	pass	pass	pass	pass	pass	pass	pass	-
15KPA48A-HRA	15KPA48CA-HRA	pass	pass	pass	pass	-	pass	pass	pass	pass	-	pass	pass	pass	pass	-
15KPA51A-HRA	15KPA51CA-HRA	pass	pass	pass	pass	-	pass	pass	pass	pass	-	pass	pass	pass	pass	-
15KPA54A-HRA	15KPA54CA-HRA	pass	pass	pass	pass	_	pass	pass	pass	pass	_	pass	pass	pass	pass	-
15KPA58A-HRA	15KPA58CA-HRA	pass	pass	pass	pass	-	pass	pass	pass	pass	-	pass	pass	pass	-	_
15KPA60A-HRA	15KPA60CA-HRA	pass	pass	pass	pass	-	pass	pass	pass	-	-	pass	pass	pass	-	-
15KPA64A-HRA	15KPA64CA-HRA	pass	pass	pass	pass	-	pass	pass	pass	-	-	pass	pass	pass	-	-
15KPA70A-HRA	15KPA70CA-HRA	pass	pass	pass	pass	-	pass	pass	pass	-	-	pass	pass	pass	-	-
15KPA75A-HRA	15KPA75CA-HRA	pass	pass	pass	pass	-	pass	pass	pass	-	-	pass	pass	pass	-	_
15KPA78A-HRA	15KPA78CA-HRA	pass	pass	pass	pass	-	pass	pass	pass	-	-	pass	pass	pass	-	-
15KPA85A-HRA	15KPA85CA-HRA	pass	pass	pass	pass	-	pass	pass	pass	-	-	pass	pass	pass	-	_
15KPA90A-HRA	15KPA90CA-HRA	pass	pass	pass	pass	_	pass	pass	pass	_	-	pass	pass	pass	-	-
15KPA100A-HRA	15KPA100CA-HRA	pass	pass	pass	-	-	pass	pass	pass	-	-	pass	pass	pass	-	_
15KPA110A-HRA	15KPA110CA-HRA	pass	pass	pass	_	_	pass	pass	pass	_	-	pass	pass	pass	-	-
15KPA120A-HRA	15KPA120CA-HRA	pass	pass	pass	_	-	pass	pass	pass	-	-	pass	pass	pass	-	_
15KPA130A-HRA	15KPA130CA-HRA	pass	pass	pass	_	_	pass	pass	pass	_	-	pass	pass	-	-	-
15KPA150A-HRA	15KPA150CA-HRA	pass	pass	pass	_	_	pass	pass	pass	_	-	pass	pass	_	_	_
15KPA160A-HRA	15KPA160CA-HRA	pass	pass	pass	_	_	pass	pass	-		-	pass	pass	_	-	
15KPA170A-HRA	15KPA170CA-HRA	pass	pass	pass	_	_	pass	pass	_	_	_	pass	pass	_	_	_
15KPA180A-HRA	15KPA180CA-HRA	pass	pass	pass	_	_	pass	pass	_	_	_	pass	- pass		-	_
15KPA200A-HRA	15KPA200CA-HRA	pass	pass	pass		-	pass	pass			_	pass	_		-	
15KPA220A-HRA	15KPA220CA-HRA	pass	pass	pass	-	-	pass	pass -	-	-	-	pass	-	-	-	-
15KPA240A-HRA	15KPA240CA-HRA	pass	pass	pass	-	_	pass			-	_	pass			-	-
15KPA240A-HRA	15KPA240CA-HRA	pass	pass	- pass	_	_	pass		-	-	_	pass	_	_	_	
15KPA280A-HRA	15KPA280CA-HRA	pass	pass	-	-	_	pass	-	_	_	-	pass	-	_	_	-

**Note: 1.** L1 = Level 1, L2 = Level 2, L3 = Level 3, L4 = Level 4, L5 = Level 5

# **Mouser Electronics**

**Authorized Distributor** 

Click to View Pricing, Inventory, Delivery & Lifecycle Information:

### Littelfuse:

15KPA18A-HRA 15KPA20A-HRA 15KPA22CA-HRA 15KPA26A-HRA 15KPA26A-HRA 15KPA26CA-HRA 15KPA10A-HRA 15KPA10CA-HRA 15KPA10CA-HRA 15KPA120CA-HRA 15KPA64CA-HRA 15KPA33CA-HRA 15KPA58A-HRA 15KPA85CA-HRA 15KPA10CA-HRA 15KPA180CA-HRA 15KPA17CA-HRA 15KPA10A-HRA 15KPA110CA-HRA 15KPA160A-HRA 15KPA24A-HRA 15KPA170CA-HRA 15KPA64A-HRA 15KPA20A-HRA 15KPA160A-HRA 15KPA24A-HRA 15KPA170CA-HRA 15KPA64A-HRA 15KPA20A-HRA 15KPA260A-HRA 15KPA90CA-HRA 15KPA64A-HRA 15KPA24CA-HRA 15KPA43CA-HRA 15KPA48CA-HRA 15KPA85A-HRA 15KPA64A-HRA 15KPA64A-HRA 15KPA64A-HRA 15KPA66A-HRA 15KPA