

MRPR-8 20.3mm Miniature High Voltage Reed Switch





Description

The MRPR-8 Reed Switch is a miniature, normally open switch with a 20.32mm long x 2.84mm diameter (0.800" x 0.112") glass envelope, capable of high voltage and power switching of 265Vac at 50VA. The MRPR-8 has high insulation resistance of 10¹⁰ ohms minimum and contact resistance less than 100 milli-ohms.

Features

- Miniature normally open switch
- · Capable of switching 265Vac or 1.0A at up to 50W/VA
- Minimum voltage breakdown 750Vdc
- Available sensitivity range 22-43 AT

Agency Approvals

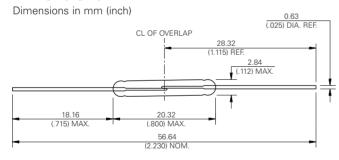
Agency	Agency File Number	Ampere-Turns Range
c FU °us	E47258 E471070	22-43 AT
⟨£x⟩	DEMKO 14 ATEX 1393U	22-43 AT

Benefits

· Hermetically sealed switch contacts are not affected by and have no effect on their external environment

· Zero operating power required for contact

Dimensions



Applications

- · Reed relays (suitable for switching European mains voltage)
- · Limit switching
- · Telecoms line switching
- White goods applications
- European mains voltage switching

Switch Type

Contact Form	A (SPST-NO)
Materials	Body: Glass Leads: Tin-plated Ni-Fe wire

Note: SPST-NO = Single-pole, single-throw, normally open

Electrical Ratings

Contact Rating ¹		W/VA - max.	50
Voltage ³	Switching ² Breakdown ⁴	Vdc - max. Vac - max. Vdc - min.	250 265 750
Current ³	Switching ² Carry	Adc - max. Aac - max. Adc - max.	1.0 0.7 2.5
Resistance	Contact, Initial Insulation	Ω - max. Ω - min.	0.100 10 ¹⁰
Capacitance	Contact	pF - typ.	0.2
Temperature	Operating Storage ⁵	°C °C	-20 to +125 -65 to +125

- 1. Contact rating Product of the switching voltage and current should never exceed the wattage rating. Contact Littelfuse for additional load/life information.
- 2. When switching inductive and/or capacitive loads, the effects of transient voltages and/or currents should be considered. Refer to Application Notes AN108A and AN107 for details.
- 3. Electrical Load Life Expectancy Contact Littelfuse with voltage, current values along with type of load.
- 4. Breakdown Voltage per MIL-STD-202, Method 301.
- 5. Storage Temperature Long time exposure at elevated temperature may degrade solderability of the leads.

© 2015 Littelfuse littelfuse.com



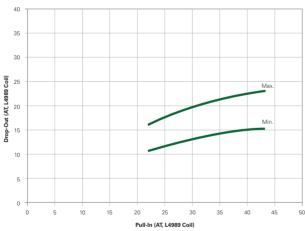
MRPR-8 20.3mm Miniature High Voltage Reed Switch

Product Characteristics

Operating Characteristics					
Operate Time ¹		0.75ms - max.			
Release Time ¹		0.3ms - max.			
Shock ²	11ms 1/2 sine wave	100G - max.			
Vibration ²	50-2000 Hertz	30G - max.			
Resonant Frequency		2.1kHz - typ.			
Magnetic Characteristics					
Pull-In Range ³	Ampere Turns	22-43			
Rating Sensitivity ⁴	Ampere Turns	22			
Test Coil		L4989			

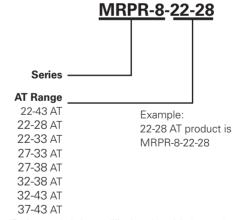
- 1. Operate (including bounce)/Release Time per EIA/NARM RS-421-A, diode suppressed coil (Coil II).
- 2. Shock and Vibration per EIA/NARM RS-421-A and MIL-STD-202.
- 3. Pull-In Range Contact Littelfuse for narrower AT ranges available.
- 4. Rating Sensitivity The value at which contact ratings and operating characteristics are determined. Derating may be required below this value.
- 5. Custom modifications of forming and/or cutting of reed switches are available. Please contact Littelfuse.

Drop-Out vs. Pull-In Chart



Note: Chart represents the range of Drop-Out, min to max for a given Pull-In value.

Part Numbering System



Note: These AT values are the before-modification values of the bare reed switch.

Additional Information









Samples

Packaging

Packaging Option	Packaging Specification	Quantity	Quantity & Packaging Code	Taping Width
Bulk	Bulk	1000	N/A	N/A

© 2015 Littelfuse littelfuse.com

Mouser Electronics

Authorized Distributor

Click to View Pricing, Inventory, Delivery & Lifecycle Information:

Littelfuse:

<u>MRPR-8 27-38 MRPR-8 27-33 MRPR-8 32-38 MRPR-8 22-28 MRPR-8 22-33 MRPR-8 17-23 MRPR-8 22-38 MRPR-8-22-38 MRPR-8-27-38 MRPR-8-22-33 MRPR-8-22-38 MRPR-8-32-38 MRPR-8-32-38 MRPR-8-17-23 MRPR-8-37-43 MRPR-8-17-28</u>