

www.lemo.com

# **HET.1M.308.XLDP**

# **SUMMARY**

#### # Wires

Low voltage 8



Image is for illustrative purpose only

Series 1M

Termination type Male print PCB

IP rating 68

AWG wire size 30.00 - 22.00

Cable Ø 0.00 - 0.00 mm

Status active

Matching parts FMT.1M.308.XLM

### **Download**

Request a quote
PCB Eagle Pattern
PCB Altium Pattern
PCB KiCad Pattern

Catalog

## **TECHNICAL DETAILS**

#### **Mechanics**

Shell Style/Model HE\*: Fixed receptacle, nut fixing for printed circuit, watertight

**Keying** 3 keys (beta=135, gamma=90, plug: female contacts, receptacle: male contacts)

Housing Material

Aluminium (nickel plated [SAE AMS QQ N 290], anthracite color) shell and nut, other pieces

bronze/brass

Variant P: Watertight

Weight 5.47 g

### **Performance**

Configuration 1M.308: 8 Low Voltage

Insulator L: PEEK
Rated Current 5.0 Amps

## **Specifications**

Contact Type: Print (straight)
Contact Dia.: 0.7 mm (0.028in)

R (max): 6.1 mOhm

Test voltage (kV rms) Contact-contact: 1.3 Test voltage (kV rms) Contact-shell: 1.1

LEMO products and services are provided "as is". LEMO makes no warranties or representations with regard to LEMO product & services or use of them, express, implied or statutory, including for accuracy, completeness, or security. The user is fully responsible for his products and applications using LEMO components.

## **Others**

Endurance (Shell): 3000 mating cycles Temp (min / max): -20°C / +80°C Humidity (max): 21 days at 95%

Gunfire vibration: 25 Hz - 2000 Hz, 3 axis (Apache helicopter)

Vibration-Sine: 30 g, 3 axes, 12 hr [10 Hz - 2000 Hz]

Vibration-Random: 37.8 g rms - 3 axes, 4 hr amb [50 Hz - 2000 Hz]

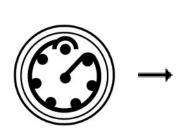
Shock Resistance: 300 g [ 3 ms]

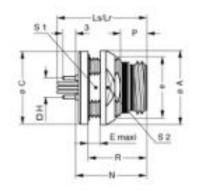
Lighting strike EIA 364-75: 10K amps - 6 times Thermal shock: 5 cycles: -65°C to +150°C

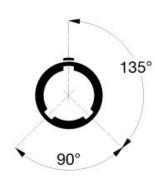
EMI Shielding EIA 364-66A: >= 80 dB (1 GHz), >= 70 dB (3 GHz), >= 58 dB (6 GHz), >= 40 dB (10 GHz)

Salt Spray Corrosion: max. 48 hr

# **DRAWINGS**







### **Dimensions**

	A	С	E	Н	Lr	Ls	N	Р	R	<b>S</b> 1	S2	e
mm.	18	17.8	5	7.62	21	20.8	16.8	5.3	13.8	12.5	16	M14x1.00
in.	0,71	0,70	0,20	0,30	0,83	0,82	0,66	0,21	0,54	0,49	0,63	

# **RECOMMENDED BY LEMO**

### **Tools**

Spanner wrench: DCM.65.000.4PA

LEMO products and services are provided "as is". LEMO makes no warranties or representations with regard to LEMO product & services or use of them, express, implied or statutory, including for accuracy, completeness, or security. The user is fully responsible for his products and applications using LEMO components.



# **Mouser Electronics**

**Authorized Distributor** 

Click to View Pricing, Inventory, Delivery & Lifecycle Information:

LEMO:

HET.1M.308.XLDP