



SUMMARY

Wires

Low voltage 34



Image is for illustrative purpose only

Series 2P

Termination type Male solder

IP rating 50

AWG wire size 34.00 - 28.00

Cable Ø 0.00 - 0.00 mm

Status active

Matching parts CAH.M34.GLL.C52G

Download

Request a quote

Catalog

TECHNICAL DETAILS

Mechanics

Shell Style/Model CL*: Fixed receptacle, nut fixing

Keying 3 keys (alpha=0, gamma=80; Plug: female contacts; Receptacle: male contacts)

Housing Material PSU (Polysulfone), gray

Weight 6.00 g

Performance

Configuration 2P.M34: 34 Low V.

Insulator L: PEEK for solder contacts

Rated Current 1.5 Amps

Specifications

Contact Type: Solder

Contact Dia.: 0.5 mm (0.019in) Bucket Dia.: 0.4 mm (0.015in)

Test voltage (kV rms) Contact-contact: 0.7

Air clearance min.: 0.3 mm Creepage distance min.: 0.3 mm

Others

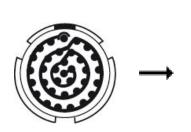
LEMO products and services are provided "as is". LEMO makes no warranties or representations with regard to LEMO product & services or use of them, express, implied or statutory, including for accuracy, completeness, or security. The user is fully responsible for his products and applications using LEMO components.

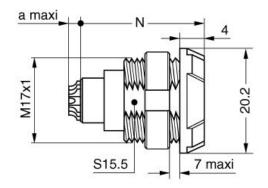
Endurance (Shell): >1000 mating cycles Temp (min / max): -50°C / +150°C

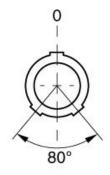
F ret (min): 150 N F ret (max): 250 N

Steam sterilization: 20 times

DRAWINGS







Dimensions

	N	a
mm.	23.8	3.4-4.9
in.	0,94	0,13

RECOMMENDED BY LEMO

Tools

LEMO products and services are provided "as is". LEMO makes no warranties or representations with regard to LEMO product & services or use of them, express, implied or statutory, including for accuracy, completeness, or security. The user is fully responsible for his products and applications using LEMO components.

Mouser Electronics

Authorized Distributor

Click to View Pricing, Inventory, Delivery & Lifecycle Information:

LEMO: CLH.M34.GLAG