

www.lemo.com

CKB.M02.GLLA

SUMMARY

Wires

Low voltage 2



Image is for illustrative purpose only

Series 2P

Termination type Female solder

IP rating 50

AWG wire size 22.00 - 14.00

Cable Ø 0.00 - 0.00 mm

Status active

Matching parts CAB.M02.GLA.C72G

Download

Request a quote

Eplan Catalog

TECHNICAL DETAILS

Mechanics

Shell Style/Model CK*: Fixed receptacle with two nuts (back panel mounting)

Keying 3 keys (alpha=0, gamma=60; Plug: male contacts; Receptacle: female contacts)

Housing Material PSU (Polysulfone), gray

Weight 5.76 g

Performance

Configuration 2P.M02: 2 Low V.

Insulator L: PEEK for solder contacts

Rated Current 30 Amps

Specifications

Contact Type: Solder

Contact Dia.: 2.0 mm (0.078in) Bucket Dia.: 1.8 mm (0.070in)

Test voltage (kV rms) Contact-contact: 2.1

Air clearance min.: 1.7 mm Creepage distance min.: 1.7 mm

Others

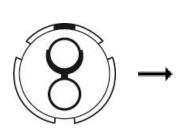
LEMO products and services are provided "as is". LEMO makes no warranties or representations with regard to LEMO product & services or use of them, express, implied or statutory, including for accuracy, completeness, or security. The user is fully responsible for his products and applications using LEMO components.

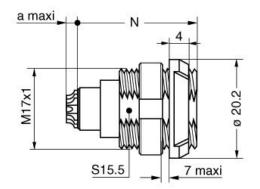
Endurance (Shell): >1000 mating cycles Temp (min / max): -50°C / +150°C

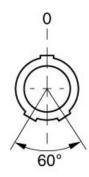
F ret (min): 150 N F ret (max): 250 N

Steam sterilization: 20 times

DRAWINGS







Dimensions

	N	a
mm.	23.8	3.4-4.9
in.	0,94	0,13

RECOMMENDED BY LEMO

Tools

LEMO products and services are provided "as is". LEMO makes no warranties or representations with regard to LEMO product & services or use of them, express, implied or statutory, including for accuracy, completeness, or security. The user is fully responsible for his products and applications using LEMO components.

Mouser Electronics

Authorized Distributor

Click to View Pricing, Inventory, Delivery & Lifecycle Information:

LEMO: CKB.M02.GLLA