

# Recision Devices Knowles

# 3.95GHz Surface Mount Bandpass Filter

**B039NC5S** 

www.knowlescapacitors.com

## **DESCRIPTION**

DLI's surface mount catalog bandpass filters utilize DLI's low loss temperature stable materials which offer small size and minimal performance variation over temperature. The catalog BPF's are offered in a variety of frequency bands, which offers a drop in solution with highly repeatable performance.

## **FEATURES**

- Small Size
- Fully Shielded Component
- Solder Surface Mount Package
- Moisture Sensitivity Level: MSL1
- Frequency Stable over Temperature
- Operating & Storage Temp: -55°C to +125°C
- Characteristic Impedance: 50Ω

## **Packaging and Ordering Information:**

To request tape and reel packaging, please order part number B039NC5S-T, see additional data on page 5.







#### SPECIFICATIONS\*

Parameter	Frequency Range (GHz)	Min	Тур.	Max			
Insertion Loss (dB)	3.7 - 4.2		2.5	2.75			
Return Loss (dB)	J.7 - 4.2	9.5	10.0	15.0			
Low Side Rejection (dB)	DC - 3.0		40.0	45.0			
High Side Rejection (dB)	4.8 - 8.0		40.0	43.0			
CW Input Power** (W)				10			
$\theta_{JC} \left( \frac{^{\circ}C}{W} \right)$	7.5						
Size (L x W x H)	0.500 x 0.250 x 0.123 in						
	12.7 x 6.35 x 3.12 mm						

\*Electrical specifications based on typical probed performance at room temperature. Insertion loss shall vary ±0.5dB over temperature.

\*\*Power rating assumes the component will be mounted to a PCB with good thermally conducting ground vias as outlined in the recommended PCB layout that are connected to an adequate heat sink. Max power is based on 125°C base temperature.

Information in this document is for informational and guideline purposes only. All information regarding the Product described in this datasheet is subject to change from time to time at Knowles Precision Devices' sole discretion. It is the customer's sole responsibility to evaluate the suitability of the Product in the customer's particular application. Knowles Precision Devices assumes no responsibility or liability for the use of the information contained within.

2777 Route 20 East, Cazenovia, NY 13035| Ph.: (315)655-8710



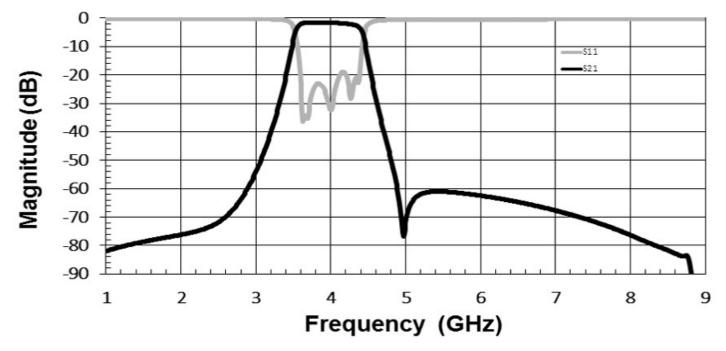


# 3.95GHz Surface Mount Bandpass Filter

**B039NC5S** 

www.knowlescapacitors.com

## **Typical Measured Performance**



<sup>\*</sup>Typical de-embedded measured performance mounted on a connectorized test fixture. DEB is 0.010in RO4350B with 50.00hm CPW ground traces going into the ports at room temperature.

2777 Route 20 East, Cazenovia, NY 13035| Ph.: (315)655-8710

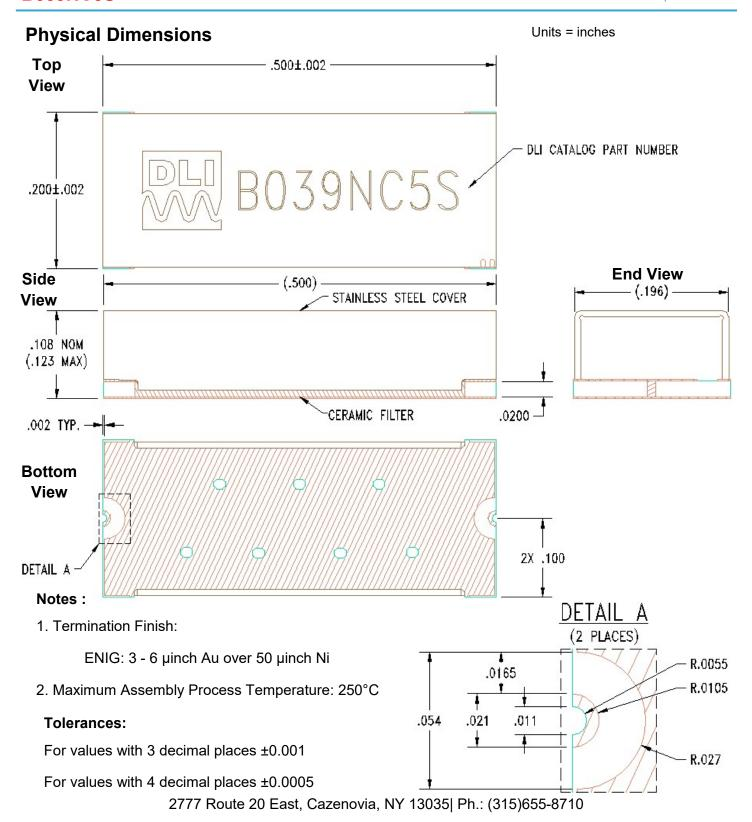


# Knowles

# 3.95GHz Surface Mount Bandpass Filter

**B039NC5S** 

www.knowlescapacitors.com



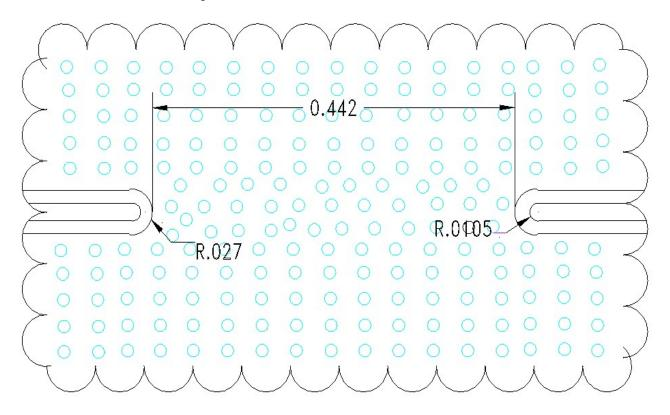


# 3.95GHz Surface Mount Bandpass Filter B039NC5S



www.knowlescapacitors.com

## **Recommended PCB Layout**



Note: Unit = inches

- 50Ω trace dimensions are application specific.
- Ensure adequate grounding beneath the part.

For further details and best practices, reference the **Microwave Products Guide**, available at: https://www.knowlescapacitors.com/Support/Catalogs

2777 Route 20 East, Cazenovia, NY 13035| Ph.: (315)655-8710



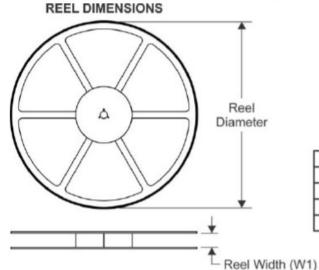


## 3.95GHz Surface Mount Bandpass Filter

**B039NC5S** 

www.knowlescapacitors.com

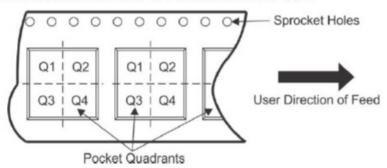
## TAPE AND REEL INFORMATION



# TAPE DIMENSIONS K0 P1 B0 W

A0	Dimension designed to accommodate the component width
B0	Dimension designed to accommodate the component length
	Dimension designed to accommodate the component thickness
W	Overall width of the carrier tape
P1	Pitch between successive cavity centers

## QUADRANT ASSIGNMENTS FOR PIN 1 ORIENTATION IN TAPE



#### \*All dimensions are nominal

Device	Package Type	Diameter	Reel Width W1 (mm)	A0 (mm)	To be a company of the company of th	K0 (mm)	P1 (mm)	W (mm)	Pin1 Quadrant
B039NC5S-T	SMD	180	24.4	5.4	13	2.9	8	24	Q1&2

2777 Route 20 East, Cazenovia, NY 13035| Ph.: (315)655-8710

# **Mouser Electronics**

**Authorized Distributor** 

Click to View Pricing, Inventory, Delivery & Lifecycle Information:

# Knowles:

B039NC5S W/P 5 pcs B039NC5S B039NC5S-T