

### T-1 (3mm) SOLID STATE LAMP

L-7104SYC

SUPER BRIGHT YELLOW

PAGE: 1 OF 3

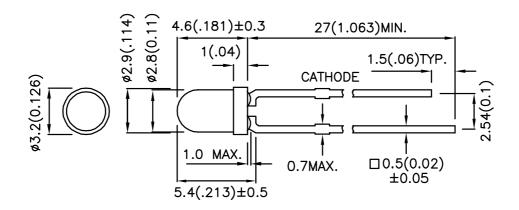
#### **Features**

- •LOW POWER CONSUMPTION.
- ●POPULAR T-1 DIAMETER PACKAGE.
- •GENERAL PURPOSE LEADS.
- •RELIABLE AND RUGGED.
- •LONG LIFE SOLID STATE RELIABILITY.
- •AVAILABLE ON TAPE AND REEL.
- RoHS COMPLIANT.

#### **Description**

The Super Bright Yellow device is made with DH InGaAIP (on GaAs substrate) light emitting diode chip.

#### **Package Dimensions**



- 1. All dimensions are in millimeters (inches).
- 2. Tolerance is  $\pm 0.25 (0.01")$  unless otherwise noted.
- 3. Lead spacing is measured where the leads emerge from the package.4. Specifications are subject to change without notice.

SPEC NO: DSAA6169 **REV NO: V.6** DATE: MAR/24/2005 APPROVED: J. Lu CHECKED: Allen Liu DRAWN: H.Q.YUAN

# **Kingbright**

#### **Selection Guide**

Part No.	Dice	Lens Type	lv (mcd) @ 20mA		Viewing Angle
			Min.	Тур.	201/2
L-7104SYC	SUPER BRIGHT YELLOW (InGaAIP)	WATER CLEAR	280	700	34°

#### Note:

### Electrical / Optical Characteristics at T<sub>A</sub>=25°C

Symbol	Parameter	Device	Тур.	Max.	Units	Test Conditions
λpeak	Peak Wavelength	Super Bright Yellow	590		nm	IF=20mA
λD	Dominant Wavelength	Super Bright Yellow	588		nm	IF=20mA
Δλ1/2	Spectral Line Half-width	Super Bright Yellow	28		nm	I==20mA
С	Capacitance	Super Bright Yellow	25		pF	VF=0V;f=1MHz
VF	Forward Voltage	Super Bright Yellow	2.0	2.5	V	IF=20mA
IR	Reverse Current	Super Bright Yellow		10	uA	VR= 5V

### Absolute Maximum Ratings at TA=25°C

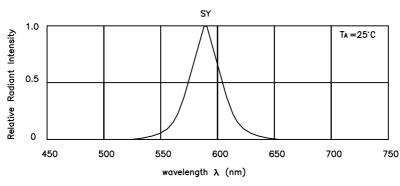
Parameter	Super Bright Yellow			
Power dissipation	125	mW		
DC Forward Current	30	mA		
Peak Forward Current [1]	150	mA		
Reverse Voltage	5	V		
Operating / Storage Temperature	-40°C To +85°C			
Lead Solder Temperature [2]	ead Solder Temperature [2] 260°C For 3 Seconds			
Lead Solder Temperature [3]	260°C For 5 Seconds			

- 1. 1/10 Duty Cycle, 0.1ms Pulse Width.
- 2. 2mm below package base.
   3. 5mm below package base.

SPEC NO: DSAA6169 **REV NO: V.6** DATE: MAR/24/2005 PAGE: 2 OF 3 APPROVED: J. Lu CHECKED: Allen Liu DRAWN: H.Q.YUAN

<sup>1.</sup>  $\theta$ 1/2 is the angle from optical centerline where the luminous intensity is 1/2 the optical centerline value.

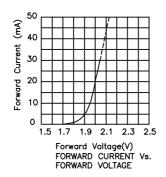
## Kingbright

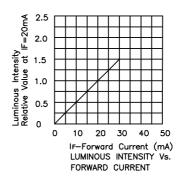


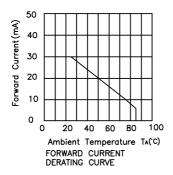
RELATIVE INTENSITY Vs. WAVELENGTH

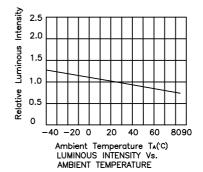
Super Bright Yellow

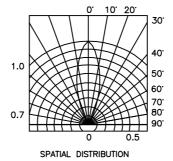
L-7104SYC











### Remarks:

If special sorting is required (e.g. binning based on forward voltage, luminous intensity, or wavelength), the typical accuracy of the sorting process is as follows:

- 1. Wavelength: +/-1nm
- 2. Luminous Intensity: +/-15%
- 3. Forward Voltage: +/-0.1V

Note: Accuracy may depend on the sorting parameters.

SPEC NO: DSAA6169 REV NO: V.6 DATE: MAR/24/2005 PAGE: 3 OF 3
APPROVED: J. Lu CHECKED: Allen Liu DRAWN: H.Q.YUAN

## **Mouser Electronics**

**Authorized Distributor** 

Click to View Pricing, Inventory, Delivery & Lifecycle Information:

Kingbright:
L7104SYC