

4.0x4.0mm RIGHT ANGLE SURFACE MOUNT **LED LAMP**

Green

Part Number: AA4040ZGC



ATTENTION OBSERVE PRECAUTIONS FOR HANDLING **ELECTROSTATIC** DISCHARGE SENSITIVE **DEVICES**

Description

The Green source color devices are made with InGaN on Sapphire Light Emitting Diode.

Static electricity and surge damage the LEDS.

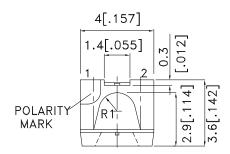
It is recommended to use a wrist band or anti-electrostatic glove when handling the LEDs.

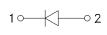
All devices, equipment and machinery must be electrically grounded.

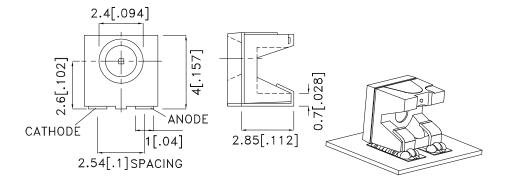
Features

- Single color.
- •Suitable for all SMT assembly and solder process.
- Available on tape and reel.
- •Ideal for backlighting.
- ●Package: 500pcs / reel.
- •Moisture sensitivity level : level 4.
- ●RoHS compliant.

Package Dimensions







- 1. All dimensions are in millimeters (inches).
- 2. Tolerance is $\pm 0.25(0.01")$ unless otherwise noted.
- 3. Specifications are subject to change without notice.4. The device has a single mounting surface. The device must be mounted according to the specifications.





SPEC NO: DSAH1840 **REV NO: V.5** DATE: MAR/27/2009 PAGE: 1 OF 5 APPROVED: WYNEC CHECKED: Allen Liu DRAWN: X.J.Guo ERP: 1201004478

Selection Guide

Part No.	Dice	Dice Lens Type Iv (mcd)		,	Viewing Angle [1]
		2.	Min.	Тур.	201/2
AA4040ZGC	Green (InGaN)	WATER CLEAR	380	600	90°

- 1. 01/2 is the angle from optical centerline where the luminous intensity is 1/2 the optical centerline value. 2. Luminous intensity/ luminous Flux: +/-15%.

Electrical / Optical Characteristics at TA=25°C

Symbol	Parameter	Device	Тур.	Max.	Units	Test Conditions
λpeak	Peak Wavelength	Green	515		nm	IF=20mA
λD [1]	Dominant Wavelength	Green	525		nm	IF=20mA
Δλ1/2	Spectral Line Half-width	Green	30		nm	IF=20mA
С	Capacitance	Green	45		pF	VF=0V;f=1MHz
VF [2]	Forward Voltage	Green	3.3	4.1	V	IF=20mA
lr	Reverse Current	Green		10	uA	V _R =5V

- 1.Wavelength: +/-1nm. 2. Forward Voltage: +/-0.1V.

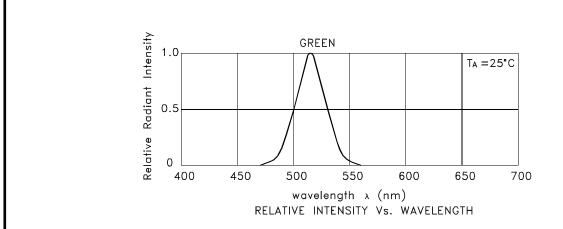
Absolute Maximum Ratings at TA=25°C

Parameter	Green	Units		
Power dissipation	102.5	mW		
DC Forward Current	25	mA		
Peak Forward Current [1]	150	mA		
Reverse Voltage	5	V		
Operating Temperature	-40°C To +85°C			
Storage Temperature	-40°C To +85°C			

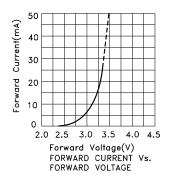
Note:

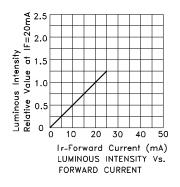
1. 1/10 Duty Cycle, 0.1ms Pulse Width.

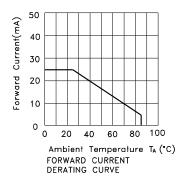
SPEC NO: DSAH1840 **REV NO: V.5** DATE: MAR/27/2009 PAGE: 2 OF 5 APPROVED: WYNEC **CHECKED: Allen Liu** DRAWN: X.J.Guo ERP: 1201004478

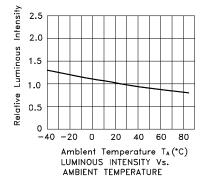


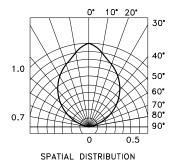
Green AA4040ZGC











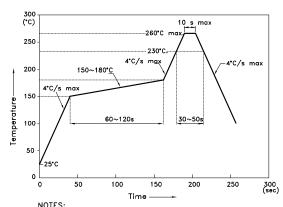
 SPEC NO: DSAH1840
 REV NO: V.5
 DATE: MAR/27/2009
 PAGE: 3 OF 5

 APPROVED: WYNEC
 CHECKED: Allen Liu
 DRAWN: X.J.Guo
 ERP: 1201004478

AA4040ZGC

Reflow soldering is recommended and the soldering profile is shown below. Other soldering methods are not recommended as they might cause damage to the product.

Reflow Soldering Profile For Lead-free SMT Process.



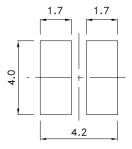
- NOTES:

 1.We recommend the reflow temperature 245°C(+/-5°C). The maximum soldering temperature should be limited to 260°C.

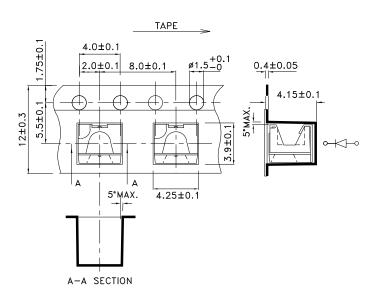
 2.Don't cause stress to the epoxy resin while it is exposed to high temperature. to high temperature.

 3.Number of reflow process shall be 2 times or less.

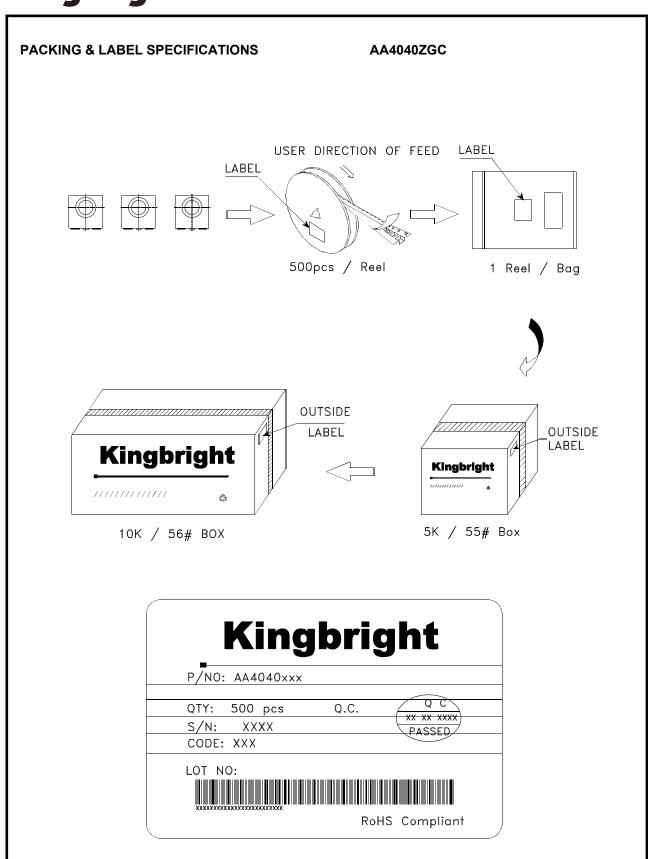
Recommended Soldering Pattern (Units: mm; Tolerance: ± 0.1)



Tape Dimensions (Units: mm)



SPEC NO: DSAH1840 **REV NO: V.5** DATE: MAR/27/2009 PAGE: 4 OF 5 **APPROVED: WYNEC CHECKED: Allen Liu** DRAWN: X.J.Guo ERP: 1201004478



SPEC NO: DSAH1840 APPROVED: WYNEC REV NO: V.5 CHECKED: Allen Liu DATE: MAR/27/2009 DRAWN: X.J.Guo PAGE: 5 OF 5 ERP: 1201004478

Mouser Electronics

Authorized Distributor

Click to View Pricing, Inventory, Delivery & Lifecycle Information:

Kingbright:

AA4040ZGC