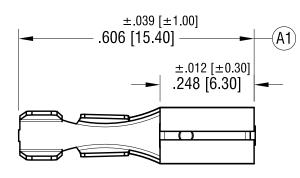
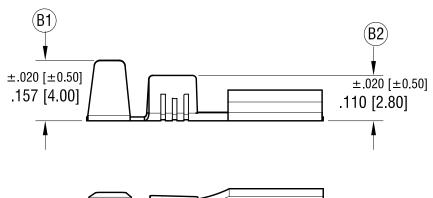
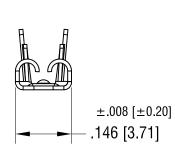
THIS DOCUMENT IS THE PROPERTY OF KEYSTONE ELECTRONICS CORP. AND SHALL NOT BE REPRODUCED, DISTRIBUTED OR USED AS A BASIS FOR MANUFACTURE WITHOUT PRIOR WRITTEN PERMISSION FROM KEYSTONE ELECTRONICS CORP.

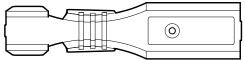
ACTUAL SIZE











NOTES:

1. DESIGNED FOR .110 [2.79] x .020 [0.51] TAB

2. WIRE RANGE: 22-18 AWG

				CCTRONICS CORP. PARK NY 11040 • Tel (516)328-7500
			PART NAME QUICK-FIT FEMALE TERMINAL	
7.24.23	(B1) WAS .130±.012, (B2) WAS .110±.012 CHANGE AS PER ECN 23-125	В		TH'K BRASS
	(A1) WAS .640 [16.26], SPLIT C/M		TIN PLATE	BOONE 10.08.99 APP'D RH SCALE 3X
12.01.14	CHANGE AS PER ECN 14-116	A	TOLERANCES INCH [MM] CODE DECIMAL ± .010 [± 0.25]	DWG NO.
DATE	DESCRIPTION	REV.	ANGULAR ± 1° C UNLESS OTHERWISE SPECIFIED	1252

Mouser Electronics

Authorized Distributor

Click to View Pricing, Inventory, Delivery & Lifecycle Information:

Keystone Electronics:

1252