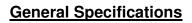






Model A40B50X1A

Chip Termination 40 Watts, 50Ω



Resistive Element Thick film

Substrate Beryllium oxide ceramic

Terminals Thick film Silver



Resistance Range: 50 ohms, ± 2% DC - 3.0 GHz Frequency Range: Power:


40 Watts

1.25:1 DC - 2.5 GHz **VSWR:** @ 3.0 GHz 1.43:1

Note: Tolerance is ± 0.010 ", unless otherwise specified. Designed to meet of exceed applicable portions of MIL-E-5400. Operating temperature is -55°C to 150°C (see chart for derating temperatures).

All dimensions in inches.

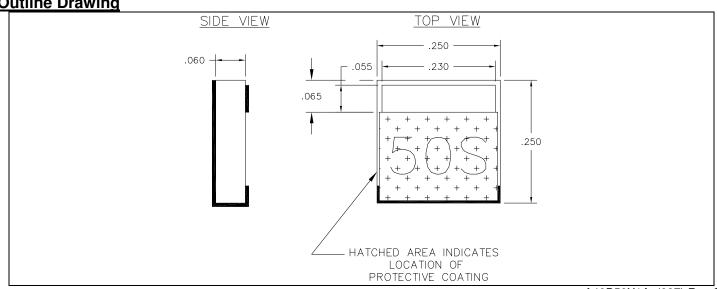
Specifications subject to change with out notice.



Features:

- DC 3.0 GHz
- 40 Watts
- **BeO Ceramic**
- **Non-Nichrome Resistive Element**
- Low VSWR
- 100% Tested
- **RoHS Compliant**

Outline Drawing



A40B50X1A (097) Rev C





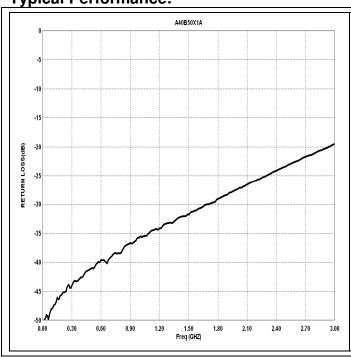
Available on Tape and Reel For Pick and Place Manufacturing.

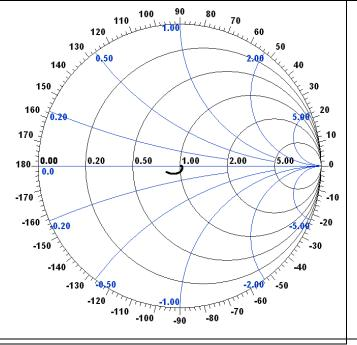
USA/Canada: (315) 432-8909 Toll Free: (800) 544-2414 Europe: +44 2392-232392



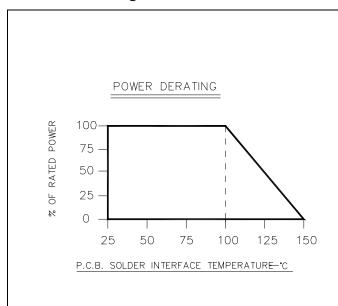


Typical Performance:

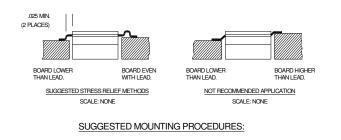




Power De-rating:



Mounting Footprint and Procedure:



- MAKE SURE THAT THE DEVICES ARE MOUNTED ON FLAT SURFACES (.001" UNDER THE DEVICE) TO OPTIMIZE THE HEAT TRANSFER.
- 2. DRILL & TAP THE HEATSINK FOR THE APPROPRIATE THREAD SIZE TO BE USED.
- COAT HEATSINK WITH A MINIMUM AMOUNT OF HIGH QUALITY SILICONE GREASE (.001" MAX. THICKNESS).
- POSITION DEVICE ON MOUNTING SURFACE & SECURE USING SOCKET HEAD SCREWS, FLAT & SPLIT WASHER. TORQUE SCREWS TO THE APPROPRIATE VALUE. MAKE SURE THAT THE DEVICE IS FLAT AGAINST THE HEATSINK. (CARE SHOULD BE TAKEN TO AVOID UPWARD PRESSURE OF THE LEADS TOWARDS THE LID).
- 5. SOLDER LEADS IN PLACE USING APPROPROATE SOLDER WITH A CONTROLLED TEMPERATURE IRON.

** FOR MORE DETAILS CONTACT FACTORY **

A40B50X1A (097) Rev C

USA/Canada: Toll Free: Europe: (315) 432-8909 (800) 544-2414 +44 2392-232392 Available on Tape and Reel For Pick and Place Manufacturing.



Mouser Electronics

Authorized Distributor

Click to View Pricing, Inventory, Delivery & Lifecycle Information:

Anaren:
A40B50X1A