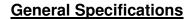




Flanged Termination 60 Watts, 50Ω



Resistive Element Thick film

Substrate Aluminum nitride ceramic

Cover Alumina Ceramic

Mounting flange Copper, nickel plated per QQ-N-290

Leads 99% pure silver (.005" thick)



Resistance Range: 50 ohms, \pm 5% **Frequency Range;** DC - 3.0 GHz **Power:** 60 Watts

VSWR 1.25:1 DC – 3.0 GHz

Note: Tolerance is ± 0.010 ", unless otherwise specified. Designed to meet of exceed applicable portions of MIL-E-5400. Operating temperature is -55 $^{\circ}$ C to 150 $^{\circ}$ C (see chart for derating temperatures).

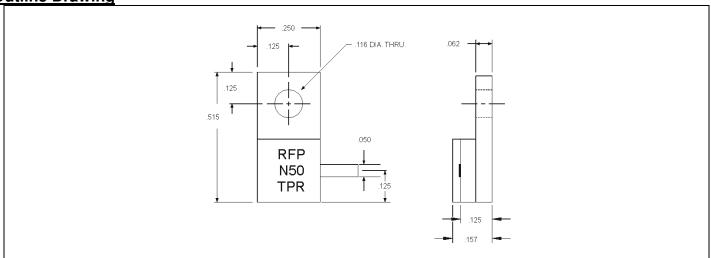
All dimensions in inches.

Specifications subject to change with out notice.

Features:

- DC 3 GHz
- 60 Watts
- AIN Ceramic
- Non-Nichrome Resistive Element
- Low VSWR
- 100% Tested

Outline Drawing



60N50TPR (097) Rev A



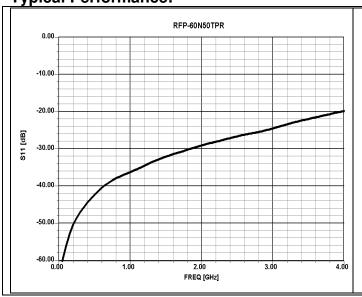


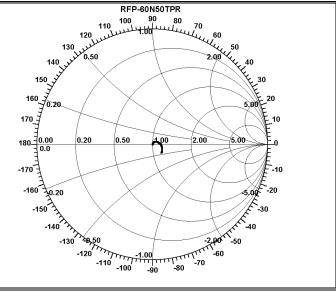
Available on Tape and Reel For Pick and Place Manufacturing. USA/Canada: (315) 432-8909 Toll Free: (800) 544-2414 Europe: +44 2392-232392





Typical Performance:






Power De-rating:

POWER DERATING WEY 100 75 0 25 50 75 100 125 150

Mounting Footprint and Procedure:



60N50TPR (097) Rev A

USA/Canada: Toll Free: Europe: (315) 432-8909 (800) 544-2414 +44 2392-232392

P.C.B. SOLDER INTERFACE TEMPERATURE-C

Available on Tape and Reel For Pick and Place Manufacturing.



Mouser Electronics

Authorized Distributor

Click to View Pricing, Inventory, Delivery & Lifecycle Information:

Anaren: 60N50TPR