

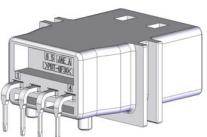
**NFW** Compact Waterproof Automotive Connectors with Low Pin Counts CONNECTOR

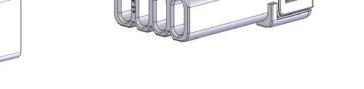
# **MX44 Series**

MB-0185-1

June 2008

**RoHS** Compliant





JAE has developed the MX44 Series compact waterproof connector for automotive applications.

It has been made more compact by adopting a structure that closely presses the rubber seals to mating surfaces. Due to the vibration absorption function of the rubber the connector has an improved vibration resistance. Moreover, each contacts is individually waterproof, making the connector suitable for use in harsh environments such as engine areas.

#### Features

•3.5 mm side pitch, 1row, compact waterproof board to wire connector

•Connector size reduced by waterproof structure with tight sealing rubber in the mating area.

•Vibration resistance improved by rubber absorbing unsteadiness of connector and contact.

•Adopts single contact waterproof structure which makes each contact separately waterproof.

•Socket contact is a box type which is strong against external force, and contact area adopts a proven double spring which is resistant to twisting.

•Contacts set in position by inserting retainer from wire side. Retainer protects connector lock portion.

#### General Specifications

•No. of Contacts: 2, 4, 6 pos

•Contact Resistance: 5m ohm max. (initial) 10m ohm max. (after test)

•Rated Current: 3A

•Insulation Resistance: 100M ohm min

Waterproof: 98 kPa min. (initial)
Vibration Proof: 30G (50 to 1000Hz) each pole/ 3 Hours
Applicable Cable: AVSS 0.3 to 0.5sq
Operating Temperature: -40 Deg. C to +125 Deg. C

#### Materials and Finishes

### Pin Connector

Component	Material/ Finish
Pin Housing	30%GF PBT
Pin Contact	Brass/ Sn plating
Header Seal Rubber	Silicon rubber

## Socket Connector

Component	Material/ Finish
Socket Housing	30%GF PBT

#### Retainer

Component	Material/ Finish
Retainer	30%GF PBT

#### Socket Contact

Component	Material/ Finish
Socket Contact	High conductive material/ Sn plating

## Wire Seal

Component	Material/ Finish
Wire Seal	Silicon rubber

**Press-Fit Tool** 

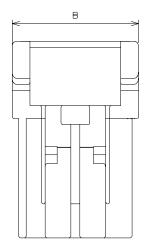
Part Number	Hand Crimp Tool	Semi-Automatic Applicator
M44S05K4F1	CT150-2-MX44	3502-MX44-2

**Extraction Tool** 

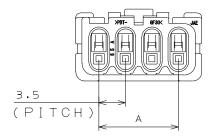
ET-MX44-1

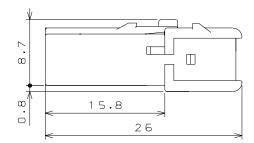
Drawings

## ■Socket Housing



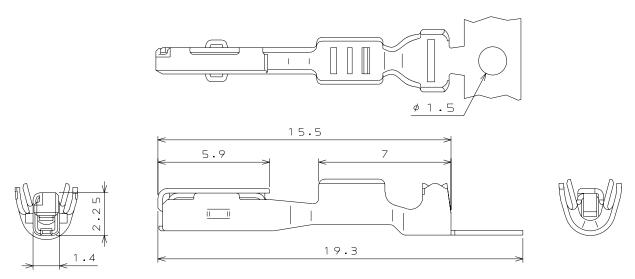
No. of Cartage Part Number			Dimensions	
Contacts	Part Number	SJ Drawing	А	В
2	MX44002SF1	SJ107057	3.5	9.7
4	MX44004SF1	SJ107058	10.5	16.7
6	MX44006SF1	SJ107059	17.5	23.7





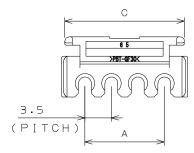
Socket Contact

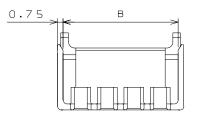
Part Number: M44S05K4F1 Drawing: SJ107063

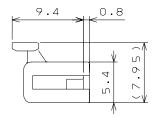


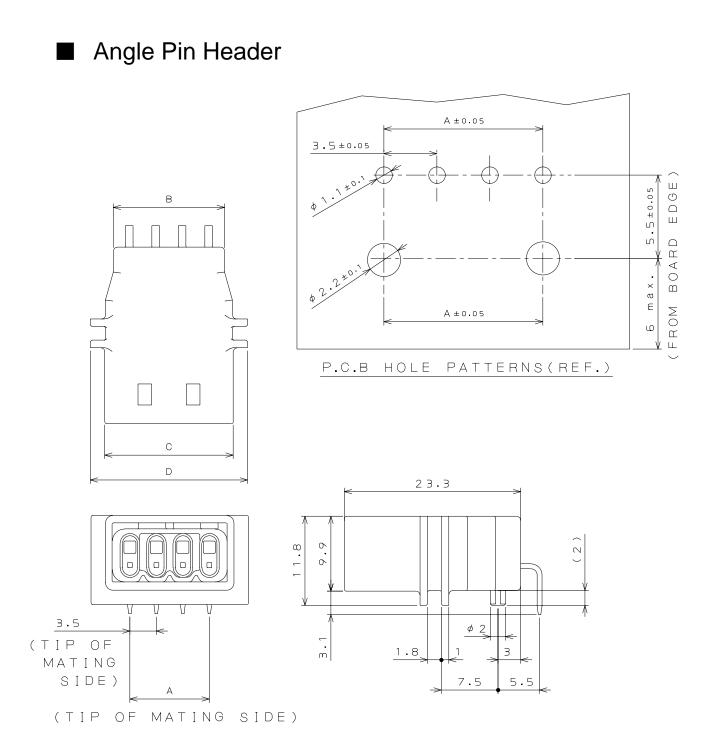
# Retainer

No. of Contacts	Part Number	SJ Drawing	ſ	Dimension	6
Contacto			А	В	С
2	MX44002XR1	SJ107060	3.5	8.2	8.8
4	MX44004XR1	SJ107061	10.5	15.2	15.8
6	MX44006XR1	SJ107062	17.5	22.2	22.8



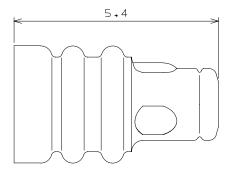


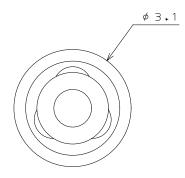





No. of Contacts	Part Number	SJ Drawing	Dimensions			
Contable			А	В	С	D
2	MX44002NF1	SJ107054	3.5	8.2	10.5	14.3
4	MX44004NF1	SJ107055	10.5	14.7	17.0	20.8
6	MX44006NF1	SJ107056	17.5	21.7	24.0	27.8

# Wire seal





Part Number	SJ Drawing	Applicable Wire	Applicable Wire Insulation Outer Diameter
MX44000XP1	SJ107064	AVSS0.3sq	1.4 dia. to 1.5 dia.
MX44000XP2	SJ107065	AVSS0.5sq	1.6 dia. to 1.7 dia.



\* The specifications in this brochure are subject to change without notice. Please contact JAE for information. JAE PMK Div. Proprietary. Copyright © 2008. Japan Aviation Electronics Industry. Ltd.

# **Mouser Electronics**

Authorized Distributor

Click to View Pricing, Inventory, Delivery & Lifecycle Information:

JAE Electronics: CT150-2-MX44