

a PennEngineering® Company



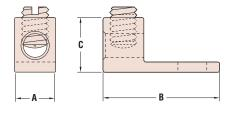
- Compact design—lightweight yet strong.
- Electro-tin plated for low contact resistance and corrosion protection when used with copper conductors.
- Require no special installation tools.
- UL and CSA certified for use with copper and aluminum conductors.
- Ports are marked with catalog description and conductor range.
- DFARS Compliant

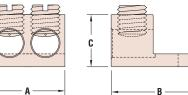


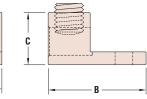
- 100% conductivity for highest efficiency.
- Completely reuseable.
- Require no special installation tools.
- UL listed and CSA certified for use with copper conductors.
- Marked with catalog description and conductor range.
- DFARS Compliant

Heyco[®] Aluminum Solderless Connectors

WIRE Range (AWG)	PART NO.	DESCRIPTION	A Width in. ∣ mm.		PART DIM B Length in. mm.		IENSIONS C Height in. mm.		Bolt Size			
Single Conductor												
4-14	1863	A35	.50	12,7	1.06	26,9	.50	12,7				
2-14	1864	A90	.50	12,7	1.16	29,5	.56	14,2	1/4	6,4		
1/0-14	1884	A125	.63	16,0	1.47	37,3	.79	20,1				
Two Conductors												
2-14	1864-2	A90-2	.91	23,0	1.16	29,5	.56	14,2	474	6.4		
1/0-14	1884-2	A125-2	1.12	28,4	1.47	37,3	.78	19,8	1/4	6,4		



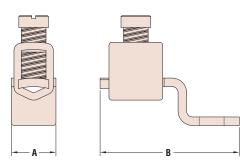




Heyco[®] Copper Lug Connectors

Copper Single Hole Offset Lugs

WIRE	PART	DESCRIPTION	CURRENT	HEIGH	т with	PART DIMENSIONS					
RANGE (AWG)	NO.		RATING AMPS	MAX. WIRE		A Tang Width		B Length		Bolt Size	
				in.	mm.	in.	mm.	in.	mm.	in.	mm.
6-14	1851	CB 35	50	3/4	19,1	.38	9,7	1.38	35,1	3/16	4,8



Materials Certifications

6061-T6 aluminum alloy; electrolytic copper Listed under Underwriters' Laboratories File E80121

Flammability Rating

(F) Certified by the Canadian Standards Association File 242954 & 246619 94V-0

Mouser Electronics

Authorized Distributor

Click to View Pricing, Inventory, Delivery & Lifecycle Information:

Heyco: 1864 1851 1884 1864-2