



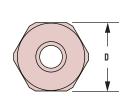
- Ideal for applications where Electromagnetic Interference (EMI) protection or Electromagnetic Compatibility (EMC) is needed.
- Innovative contact spring, due to strong clamping, virtually guarantees a secure shielded tap connection.
- Contact spring can be precisely positioned due to its clearly defined limit stop, making installation simple.
- Clamping technique ensures the cable can be rotated, pushed and easily dismantled during mounting.
- Excellent 360° shield contact with contact sleeve due to braided shield which runs into the gland.
- Combination of the sealing insert and the contact socket guarantees a constant contact quality with minimal transfer impedance.
- For use in clearance or threaded holes.
- EMC Locknuts available see page 3-40.
- DFARS Compliant

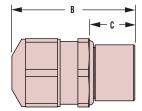
## Heyco®-Tite EMC-2 Brass Liquid Tight Cordgrips

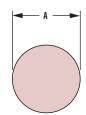
Straight-Thru, Metric Hubs

EMC Nickel-Plated Brass with Contact Sleeve
The Ultimate in Liquid Tight Strain Relief Protection

CABLE DIA. RANGE				PART NO.	THREAD SIZE	(VL)	PART DIMENSIONS  A B C							
Minimum		Maximum				or <b>91</b>	Clearance Hole Dia.		Max. O.A. Length		Thread Length		Wrenching Nut Flat Size	
in.	mm.	in.	mm.				in.	mm.	in.	mm.	in.	mm.	in.	mm.
Standard Thread														
.138 .197	3,5 5,0	.197 .256	5,0 6,5	4594 4595	M12 x 1,5	c <b>91</b> 0s	.472	12,0	1.26	32,0	.39	10,0	.59	15,0
.236	6,0	.413	10,5	4596	M16 x 1,5	c <b>FL</b> us	.643	16,0	1.38	35,0	.39	10,0	.71	18,0
.315	8,0	.591	15,0	4597	M20 x 1,5	c <b>FL</b> 'us	.747	20,0	1.46	37,0	.39	10,0	.94	24,0
.492	12,5	.807	20,5	4598	M25 x 1,5	c <b>FU</b> °us	.984	25,0	1.73	44,0	.43	11,0	1.18	30,0
.669	17,0	1.004	25,4	4599	M32 x 1,5	c <b>FL</b> us	1.260	32,0	1.81	46,0	.51	13,0	1.42	36,0
Short Thread — ALL NEW PRODUCTS!														
.138	3,5	.197	5,0	14594	M12 x 1.5	c <b>91</b> .us	.472	12.0	1.06	27.0	.20	5.0	.59	15.0
.197	5,0	.256	6,5	14595	WITE X 1,0	0.1		12,0	1.00	21,0		0,0	.00	10,0
.236	6,0	.413	10,5	14596	M16 x 1,5	c <b>AU</b> us	.630	16,0	1.18	30,0	.20	5,0	.71	18,0
.315	8,0	.591	15,0	14597	M20 x 1,5	c <b>FU</b> 'us	.787	20,0	1.30	33,0	.24	6,0	.94	24,0
.492	12,5	.807	20,5	14598	M25 x 1,5	c <b>FU</b> 'us	.984	25,0	1.57	40,0	.28	7,0	1.18	30,0
.669	17,0	1.004	25,5	14599	M32 x 1,5	c <b>FU</b> °us	1.260	32,0	1.61	41,0	.31	8,0	1.42	36,0









Material Nickel-Plated Brass W/TPE Sealing Gland

Certifications c Recognized under the Component Program of Underwriters' Laboratories

File E51579 to both Canadian and U.S. requirements

Temperature Range -40°F (-40°C) to 212°F (100°C)

IP Rating IP 68, IP 69K

## **Mouser Electronics**

**Authorized Distributor** 

Click to View Pricing, Inventory, Delivery & Lifecycle Information:

## Heyco:

14598 14595 14599 14597 14594 14596 4598 4594 4595 4599 4596 4597