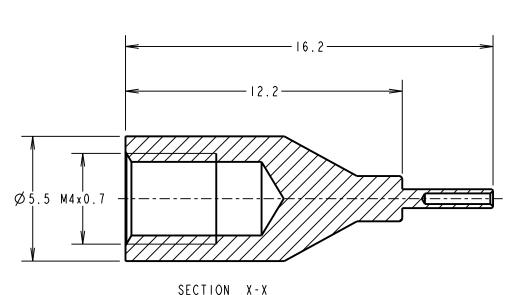
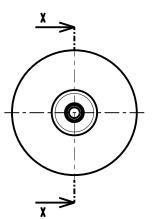
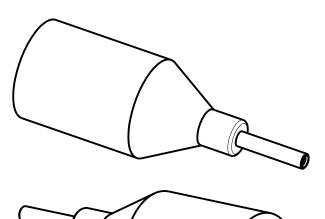

Customer Information Sheet

IF IN DOUBT - ASK NOT TO SCALE DRAWING No.: Z125-923 THIRD ANGLE PROJECTION ALL DIMENSIONS IN mm









NOTES:

- I. TIP IS SUITABLE FOR USE WITH INSERTION AND WITHDRAWAL TOOL Z125-902.
- 2. FOR USE WITH G125-1500005 MALE CRIMP CONTACTS.
- 3. SEE TOOLING INSTRUCTION SHEET IS-47 FOR INSERTION AND WITHDRAWAL INSTRUCTIONS.

RTP	2	14.01.21	30342
NAME	188.	DATE	CN/CO
APPROVED: R.PORTLOCK			
CHECKED: M.RUDKIN			
DRAWN:		R.PORTLO	OC K
CUSTOMER REF.:			
ASSEN	MBLY I	ORG:	

www.harwin.com technical@harwin.com THIS DRAWING AND ANY INFORMATION OR DESCRIPTIVE MATTER SET OUT HEREON ARE CONFIDENTIAL AND COPYRIGHT PROPERTY OF THE HARWIN GROUP AND MUST NOT BE DISCLOSED, LOANED, COPIED OR USED FOR MANUFACTURING, TENDERING OR FOR ANY OTHER PURPOSE WITHOUT THEIR WRITTEN PERMISSION

TOLERANCES $X. = \pm 1 mm$

 $X.X = \pm 0.50$ mm $X.XX = \pm 0.20$ mm $X.XXX = \pm 0.01$ mm

ANGLES = ±5° UNLESS STATED MATERIAL:

S/AREA:

STAINLESS STEEL

FINISH:

CLEAN

mm²

TITLE:

DRAWING NUMBER:

SHT ² OF ₂

Z125-923

REMOVAL TIP FOR MALE

G125 CRIMP CONTACTS

Mouser Electronics

Authorized Distributor

Click to View Pricing, Inventory, Delivery & Lifecycle Information:

Harwin: Z125-923