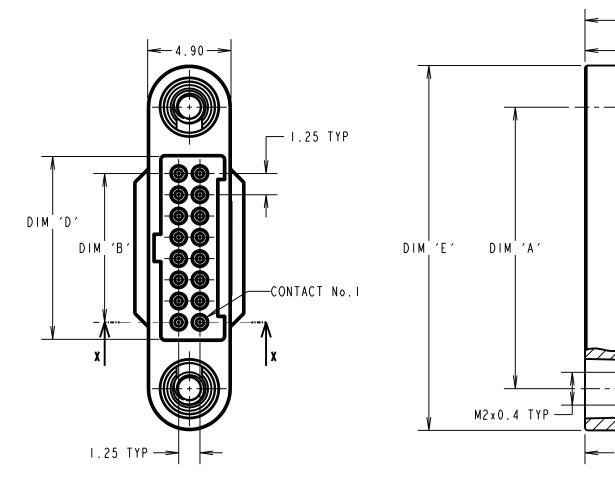
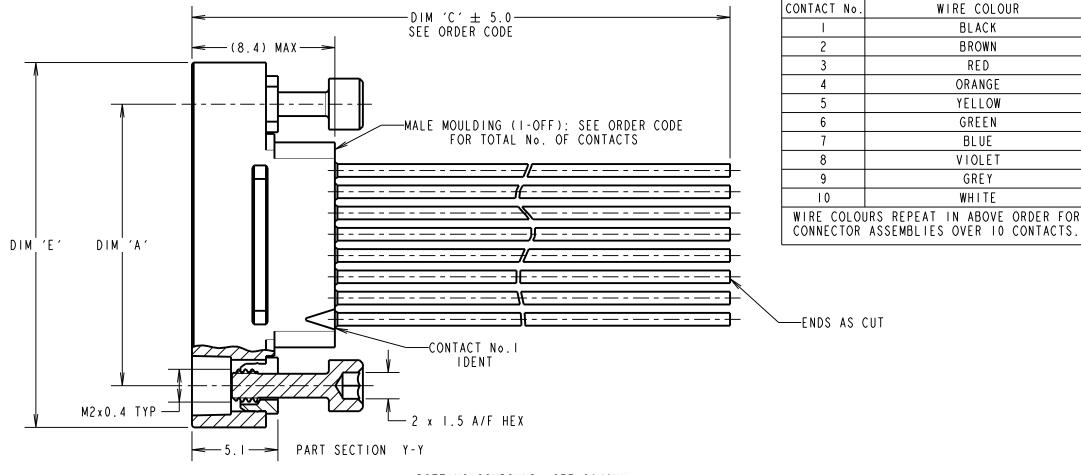
### Customer Information Sheet

NOT TO SCALE DRAWING No.: G125-MCXXX68M3-XXXXL IF IN DOUBT - ASK THIRD ANGLE PROJECTION ALL DIMENSIONS IN mm





# -POTTING COMPOUND, SEE C049XX COMPONENT SPECIFICATION SECTION X-X SEE TABLE FOR COLOUR ARRANGEMENT (MIL-STD-681). SEE CO49XX COMPONENT SPECIFICATION FOR WIRE TYPE

- I. CABLE ASSEMBLIES WILL BE BULK PACKED IN BAGS
- 2. CUSTOM LENGTH CABLE ASSEMBLIES CAN BE PRODUCED FROM 60mm TO
- 3. FOR COMPLETE SPECIFICATION SEE COMPONENT SPECIFICATIONS CO49XX AND CI25XX (LATEST ISSUES).

DIMENSION	MEASUREMENT
DIM 'A'	(TOTAL No. OF CONTACTS - 2) x 0.625 + 7.80
DIM 'B'	(TOTAL No. OF CONTACTS - 2) x 0.625 ±0.20
DIM 'D'	(TOTAL No. OF CONTACTS - 2) x 0.625 + 2.00
DIM 'E'	(TOTAL No. OF CONTACTS - 2) x 0.625 + 12.7
EXAMPLE PART No. 12 CONTACT CONNECTOR WITH 150mm OF 26AWG WIRE =	

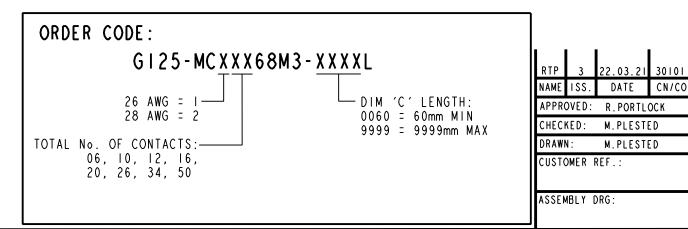
G125-MC11268M3-0150L

50 CONTACT CONNECTOR WITH 450mm OF 28AWG WIRE =

G125-MC25068M3-0450L



PATENTED TECHNOLOGY



www.harwin.com technical@harwin.com

THIS DRAWING AND ANY
INFORMATION OR DESCRIPTIVE
MATTER SET OUT HEREON ARE
CONFIDENTIAL AND COPYRIGHT
PROPERTY OF THE HARWIN
GROUP AND MUST NOT BE
DISCLOSED, LOANED, COPIED
OR USED FOR MANUFACTURING,
TENDERING OR FOR ANY
OTHER PURPOSE WITHOUT
THEIR WRITTEN PERMISSION.

TOLERANCES X. = ±1mm X.X = ±0.50mm  $X.XX = \pm 0.20$ mm  $X.XXX = \pm 0.01$ mm

SEE ORDER CODE FOR GAUGE

MATERIAL:

SEE ABOVE

GECKO SL MALE CRIMP CONNECTOR WITH PIGTAIL

WIRE COLOUR

BLACK

BROWN

RED

ORANGE

YELLOW

GREEN

BLUE

VIOLET GREY

WHITE

DRAWING NUMBER: SEE ABOVE

G125-MCXXX68M3-XXXXL

ANGLES = ±5° UNLESS STATED

FINISH: S/AREA:

OF,

## **Mouser Electronics**

**Authorized Distributor** 

Click to View Pricing, Inventory, Delivery & Lifecycle Information:

### Harwin:

G125-MC11068M3-0450L G125-MC12068M3-0450L G125-MC11068M3-0130L