SPOTM Low Loss, Low PIM Coaxial Cables

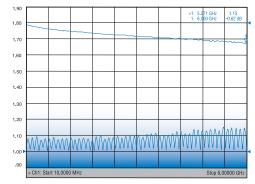
Flexible, Low PIM, Jumper Cables

- -160dBc PIM for optimal system performance
- Super flexible for ease of installation
- Corrugated copper outer conductor providing greater than 100dB Shielding
- Durable black polyethelene outer jacket suitable for outdoor use



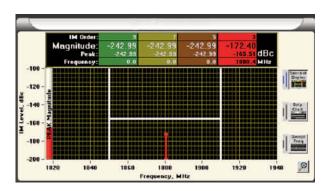
SPO-250, SPO-375, SPO-500 50 Ohm low loss, low PIM cable assemblies

- Available in any required connector configuration and length
- Large selection of standard configurations for quick delivery
- Check inventory at StockCheck on our website
- 100% tested for static and dynamic PIM, VSWR and insertion loss
- Serial marker band includes PIM, VSWR and IL test data which is retained and accessible on the Times website
- 10 year Times Microwave warranty



SPO250NMNM1.0M

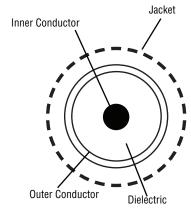
Dynamic PIM Test Results



Typical VSWR



SPOTM Coaxial Cables



Cable Construction

Inner Conductor:

- SPO-250: Solid bare copper
- SPO-375: BCCAL
- SPO-500: BCCAL

Dielectric: Foam Polyethylene

Outer Conductor: Seam welded corrugated copper tube

Jacket: UV and sunlight resistant black polyethylene

Physi	ysical Specifications		SPO-250			SPO-375			SPO-500		
Jacket: E	xtruded Polyethylene; OD: in(mm)	0.30	0	(7.7)	0.42	5	(10.8)	0.52	25	(13.4)	
Outer Co	nductor: Corrugated Copper Tube; OD: in(mm)	0.25	0	(6.3)	0.38	0	(9.6)	0.47	'2	(12.1)	
	: Foam PE; OD: in(mm)	0.19	0	(4.8)	0.28	5	(7.1)	0.37	'0	(9.4)	
	onductor: Solid BCCAI; OD: in(mm)	0.07		(1.9)	0.11		(2.8)	0.14		(3.6)	
Bend Rad	dius: in(mm)	1.0		(25)	1.7		(2.3)	2.0)	(51)	
Bending	Moment: ft-lbs (N-m)	1.84		(2.5)	2.07		(2.8)	3.2	5	(4.4)	
Tensile S	trength: lb (kg)	150		(68.2)	175		(79.5)	210)	(95.5)	
Flat Plate	e Crush Strength: Ib/in (kg/mm)	100		(1.8)	100		(1.8)	110)	(2.0)	
Weight: I	bs/1000 ft (kg/km)	46		(67)	78		(120)	140)	(210)	
Envir	nvironmental Specifications										
Installatio	allation Temperature Range °F/°C		-25/+60°C			-25/+60°C			-25/+60°C		
Storage ⁻	rage Temperature Range °F/°C		-70/+85°C			-70/+85°C			-70/+85°C		
Operating	erating Temperature Range °F/°C		-40/+85°C			-40/+85°C			-40/+85°C		
Elect	trical Specifications										
Velocity	locity of Propagation: %		84			84			84		
Impedan	pedance: Ohms		50			50			50		
Capacita	nce: pF/ft (pF/m)	24.2		(79.4)	24.3		(79.7)	25.	2	(82.7)	
Inductan	ce: µH/ft (uH/m)	0.61		(0.200)	0.61		(0.200)	0.6	3	(0.205)	
Shielding	hielding Effectiveness: dB		>100		>100			>100			
Center C	Center Conductor DC Resistance: Ohms/1000 ft/(km)			(9.84)	1.30		(4.26)	0.82	2	(2.70)	
Shield DC	Resistance: Ohms/1000 ft (km)	2.00		(6.56)	1.52		(4.98)	1.00)	(3.28)	
Attenuat	ion & Average Power @ MHz	dB/100 ft	(dB/10	0m) kW	dB/100 ft	(dB/100	lm) kW	dB/100	ft (dB/100)m) kW	
	450	4.1	(13.3)) 1.01	2.8	(9.1)	2.11	2.2	(7.2)	2.63	
	700	5.1	(17.1)			(11.5)	1.67	2.2	(9.1)	2.03	
	850	5.7	(18.7)			(12.8)	1.50	3.1	(10.2)	1.87	
	1900		(29.2)	0.47	6.0	(21.0)	0.97	4.8	(15.7)	1.20	
	2100	9.4	(30.8)		6.4	(21.0)	0.92	5.2	(17.1)	1.14	
	2300 2400	9.9 10.1	(32.5) (33.1)			(22.0)		5.6 5.7	(18.4)		
	4900	15.0	(49.2)			(22.6) (34.4)	0.85 0.57	5.7 9.6	(18.7) (31.5)	1.05 0.70	
	5800	16.5	(54.1)		11.6	(38.0)	0.52	10.9	(35.8)	0.63	
Con	nectors (solder body) (connector	's with	BLK :	suffix	packe	d 100	piece	s per	bulk	pack)	
N Male S	Male Straight		TC-SP0250-NM-LP			TC-SP0375-NM-LP			TC-SP0500-NM-LP		
			(3190-6053BLK)			(3190-6059BLK) TC-SP0375-NM-RA			(3190-6004BLK) TC-SP0500-NM-RA-LP		
N Male F	Male Right Angle		TC-SP0250-NM-RA-LP (3190-6055BLK)			(3190-6061BLK)			(3190-6065BLK)		
N Female	Female		TC-SP0250-NF-LP (3190-6054BLK)			TC-SP0375-NF-LP (3190-6060BLK)			TC-SP0500-NF-LP (3190-6005BLK)		
7-16 DIN	7-16 DIN Male Straight		TC-SP0250-716M-LP (3190-6056BLK)			TC-SP0375-716M-LP (3190-6062BLK)			TC-SP0500-716M-LP (3190-6066BLK)		
7-16 DIN	7-16 DIN Male Right Angle		TC-SP0250-716M-RA-LP (3190-6058BLK)			TC-SP0375-716M-RÁ-LP (3190-6064BLK)			TC-SP0375-716M-RA-LP (3190-6068BLK)		
7-16 DI	7-16 DIN Female Straight		TC-SP0250-716-F-LP (3190-6057BLK)			TC-SP0375-716F-LP (3190-6063BLK)			TC-SP0500-716F-LP 3190-6067BLK		
SMA Ma	SMA Male Straight		TC-SPP250-SM-LP (3190-6182BLK)			N/A			N/A		

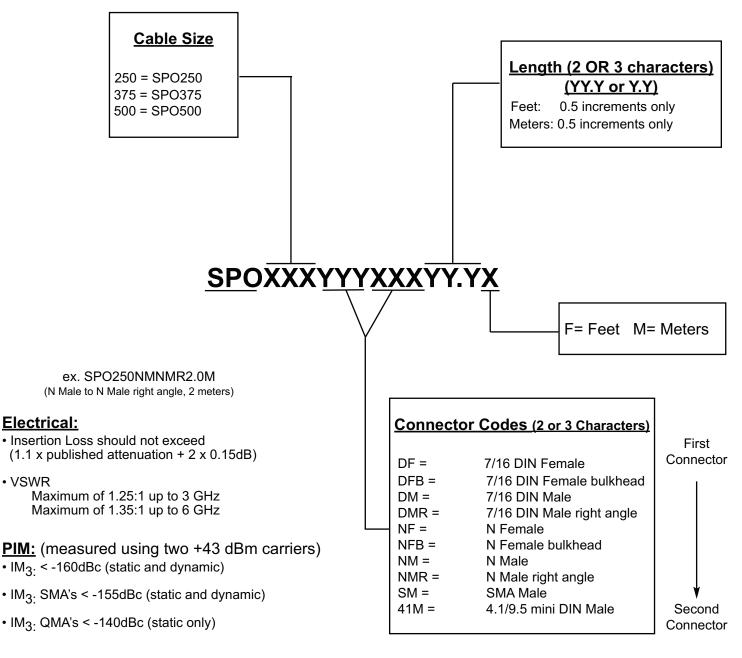
• Jumpers available in any length with most popular connector combinations

• iBwave VEX files available at <u>www.iBwave.com</u>





Smart Part Number Key for Low PIM Jumpers



Many assembly configurations are available from stock. Refer to the on-line <u>StockCheck</u> for specific configurations.



SPOTM Coaxial Cables

About TIMES MICROWAVE SYSTEMS

Times Microwave Systems, was founded in 1948 as the Times Wire and Cable Company. Today, the company specializes in the design and manufacture of high performance flexible, semi-flexible and semi-rigid coaxial cable, connectors and cable assemblies. With over 60 years of leadership in the design, development, and manufacture of coaxial products for defense microwave systems, Times Microwave Systems is the acknowledged leader, offering high tech solutions for today's most demanding applications.

Cable assemblies from Times Microwave Systems are used as interconnects for microwave transmitters, receivers, and antennas on airframes, missiles, ships, satellites, and ground based communications systems, and as leads for test and instrumentation applications.

As a highly specialized and technically focused company, Times Microwave Systems has been able to continually meet the challenges of specialty engineered transmission lines for both the military and commercial applications, drawing upon our:

- Thousands of unique cable and connector designs
- Exceptional RF and microwave design capability
- Precise material and process controls
- Unique in-house testing capabilities including RF shielding/leakage, vibration, moisture/vapor sealing, phase noise and flammability
- Years of MIL-T-81490, MIL-C-87104, and MIL-PRF-39012 experience
- ISO 9001 Certification

In 2010, Times Microwave Systems introduced its Times-Protect[™] line of lightning and surge protection solutions to address the challenging needs of wireless systems in the 21st century.

With over 60 years of Times Microwave Systems aerospace cable and connector technology experience and unparalleled design expertise, Times Microwave Systems' staff of Field Applications Engineers can help to provide the right solution for your interconnect applications.



World Headquarters: 358 Hall Avenue, Wallingford, CT 06492 • Tel: 203-949-8400, 1-800-867-2629 Fax: 203-949-8423 International Sales: 1+ 203-949-8503 • 1+ 800-867-2629 China Sales: TMC Building 4, No. 318 Yuanshan Road, Xinzhuang Industrial Park, Shanghai, China 201108 Tel: 86-21-5176-1209 Fax: 86-21-64424098 www.timesmicrowave.com

Mouser Electronics

Authorized Distributor

Click to View Pricing, Inventory, Delivery & Lifecycle Information:

Amphenol: <u>SPO-250</u> <u>SPO-375</u> <u>SPO-500</u>