FLB Series Bases and Domes

ANSI C136.41 COMPATIBLE BASES AND DOMES FOR ROADWAY AND OUTDOOR LIGHTING

The FLB series base assembly provides a platform for a customer supplied PCBA providing photocell or other control functionality. The FLB base mates with the FLA series receptacle and utilizes twist lock technology to provide a secure, integrated power and signal interface solution for use in roadway and area lighting applications. The FLB series cover couples with the base to provide IP66 protection (per IEC 60529) for the mated photocell/control assembly. All base assembly components meet the UL94V-0 flammability rating, and the cover meets the UL94-5VA flammability rating.

- 0, 2 or 4 dimming contacts options
- RoHS Compliant
- Bases available in 76mm diameter
- Domes available in 35mm, 50mm, 60mm, 75mm, 100mm & 130mm heights
- Domes available in Grey, Clear, Red, Black, White and Translucent colors



FEATURES

- 0, 2 or 4 dimming contacts options
- UL94V-0 rated engineering thermoplastic bases and UL94-5VA Polycarbonate domes
- RoHS compliant
- Vented and non-vented base options are available for moisture control
- Utilizes twist lock technology
- Integrated mating gaskets and O-rings on the bases

BENEFITS

- Supports power only, or power plus 1 or 2 sets of dimming and/or additional control functions
- Meets critical safety standards
- Meets environmental, health and safety requirement
- Venting allows air pressure equalization while preventing moisture ingress to the photocell assembly
- Provides securely latched power and signal interface
- Ensures IP66 rating performance to protect equipment from moisture ingress

TECHNICAL INFORMATION

MATERIAL

- Bases: Engineering thermoplastic, UL94V-0 flammability
- Domes: Polycarbonate, UL94V-5V flammability rated
- Mating Gasket: Self-adhesive EPDM/SILICONE foam rubber with self-adhesive, UL94V-0 flammability rating
- O-Ring: Silicone rubber, UL94V-0 flammability rating
- Dimming Contacts: Copper alloy plated with Nickel overall, matte Tin on the tails and 0.76µm Gold in the mating area
- Power Contacts: Copper alloy plated with tin over nickel

MECHANICAL PERFORMANCE

- Thermal Shock: 25 cycles between -40°C and +105°C, per EIA-364-32
- Mechanical Shock: 30 G's, ½ sine, 11 ms, per EIA-364-27
- Humidity: Per EIA-364-31, Method IV, Cond. B, Omitting 7b
- Vibration with load: 15 A load, per EIA-364-28, Cond. I
- Salt Spray: 240 hrs, per EIA364-26
- Durability: 25 cycles, per EIA-364-09
- Operating Temperature: -40°C to 85°C
- \blacksquare Temperature Rise: 30°C max ΔT @ rated current, per EIA-364-70
- Ingress Protection Ratings: IP66 (with approved domes)
- Impact Rating: IK09/Top Side and IK07 (side)

ELECTRICAL CHARACTERISTICS

- Power Contact Voltage Rating: 600V AC/DC
- Power Contact Current Rating: 15A max. per circuit @ 25°C
- Dimming Contact Current Rating: 1.5A max per circuit @ 25° C, 30° C max Δ T
- Dimming Contact Voltage Rating: 30V DC
- Contact Resistance LLCR: $\Delta 30 \text{m}\Omega$ max.
- Insulation Resistance: 500M Ω min. @ 500VDC test voltage
- Dielectric Withstanding Voltage: 2500V AC

PACKAGING

Box

SPECIFICATION

Amphenol Specification: S6169C

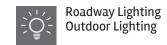
ENVIRONMENTAL

 RoHS compliant per EU directive 2011/65/EU and amendments

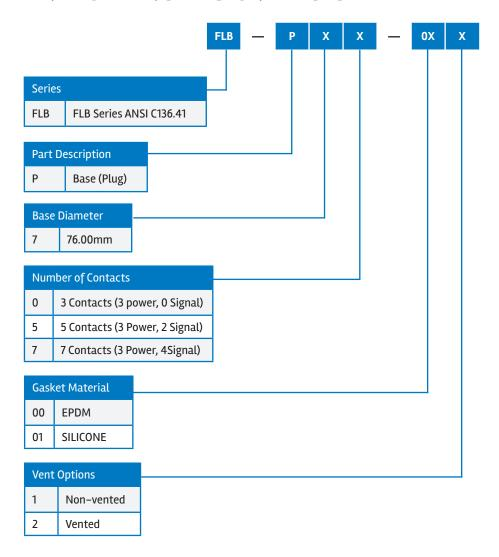
APPROVALS & CERTIFICATION

UL Pending

TARGET MARKETS/APPLICATIONS



PART NUMBER SELECTOR - BASES



ENVIRONMENTAL CHARACTERISTICS

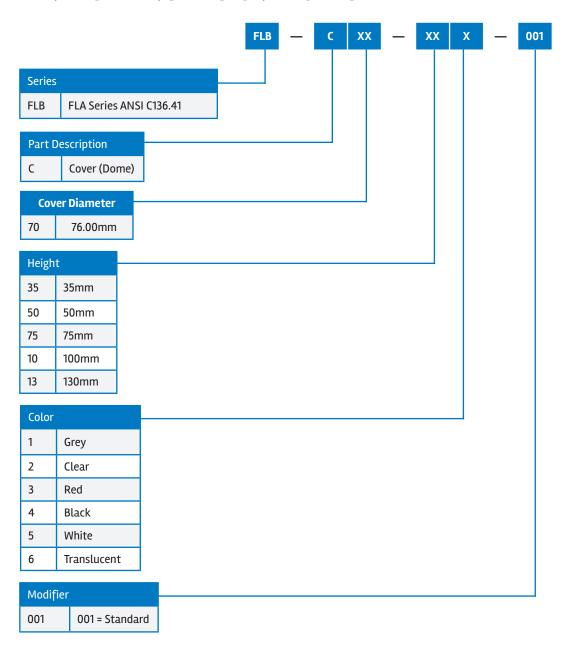
GASKET MATERIAL	IP RATING* (PER IEC 60529)	OPERATING TEMPERATURE	
EPDM	IP53	-40°C to +65°C	
SILICONE RUBBER	IP66	-40°C to +85°C	

PART NUMBERS - BASES / EXAMPLES

Descrption	Part Numbers
FLB Base NEMA ANSI C136.41, 76mm, 3 Power, No Signal, Non-Vented	FLB-P70-001
FLB Base NEMA ANSI C136.41, 76mm, 3 Power, 2 Signal, Non-Vented	FLB-P75-001
FLB Base NEMA ANSI C136.41, 76mm, 3 Power, 4 Signal, Non-Vented	FLB-P77-001

FLB Series Bases and Domes

PART NUMBER SELECTOR - DOMES



PART NUMBERS – DOMES/ EXAMPLES

Descrption	Part Numbers
FLB Dome, NEMA ANSI C136.41, 76mm, 35mm Height, Grey	FLB-C70-351-001
FLB Dome, NEMA ANSI C136.41, 76mm, 50mm Height, Grey	FLB-C70-501-001

Disclaimer

Mouser Electronics

Authorized Distributor

Click to View Pricing, Inventory, Delivery & Lifecycle Information:

Amphenol:

```
FLB-P70-001 FLB-P75-001 FLB-P77-001 FLB-P70-002 FLB-P75-002 FLB-P77-002 FLB-P7
```