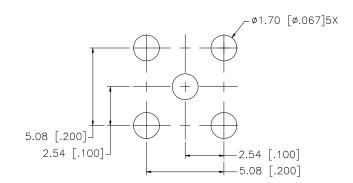
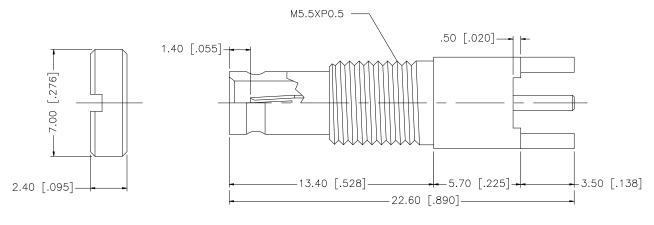
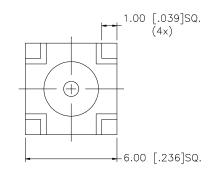
REV.	DATE	DESCRIPTION
NC	01/02/07	INITIAL RELEASE







	8					UNLESS OTHERWISE SPECIFIED DIMENSION IN MILLIMETERS. DIMENSIONS IN [] AF INCHES AND FOR CUSTOMER REFERANCE
	7					UNLESS OTHERWISE SPECIFIED TOLERANCES FOR MILLIMETERS AF
	6					0.5 - 8mm ± 0.20m
	5					8 - 30mm ± 0.40m
	4	SPANNER NUT	BRASS	NICKEL	1	30 - 120mm ± 0.50m
	3	CONTACT PIN	BER. COPPER	GOLD	1	UNLESS OTHERWISE SPECIFIED TOLERANCES FOR INCHES ARE:
2	2	INSULATOR	TEFLON	NATURAL	1	$.020315 = \pm 0.00$
	1	BODY	BRASS	GOLD	1	$315 - 1.180 = \pm 0.0$ $1.180 - 4.724 = \pm 0.0$
		DECODIDATION	MATERIAL	EINIGH	0.777	
		DESCRIPTION	MATERIAL	FINISH	QTY	DO NOT SCALE DRAWING

UNLESS OTHERWISE SPECIFIED DIMENSIONS ARE IN MILLIMETERS, DIMENSIONS IN [] ARE IN INCHES AND FOR CUSTOMER REFERANCE ONLY.	APPROVALS	DATE		
UNLESS OTHERWISE SPECIFIED TOLERANCES FOR MILLIMETERS ARE:	DRAWN G.R.S.	01/02/07		
$0.5 - 8mm \pm 0.20mm$ $8 - 30mm \pm 0.40mm$	CHECKED			
30 - 120mm ± 0.50mm	ISSUED			
TOLERANCES FOR INCHES ARE: $.020315 = \pm 0.007$ "	SHEET 1 OF 1			
$.315 - 1.180 = \pm 0.015$ " $1.180 - 4.724 = \pm 0.020$ "	•			
DO NOT SCALE DRAWING	cad file C:/282/282121-75.DWG			

Amphenol Connex

PART DESCRIPTION

1.0/2.3 PCB BULKHEAD RECEPTACLE - 75ohm

	PART NO.	282121-75					
3	DWG. NO.	282121-75.DWG		REV. A	size A	SCALE NA	

Mouser Electronics

Authorized Distributor

Click to View Pricing, Inventory, Delivery & Lifecycle Information:

<u>Amphenol</u>: 282121-75