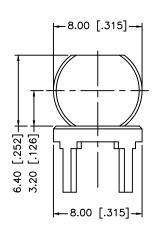
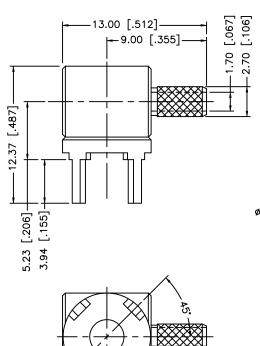
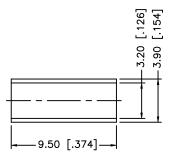
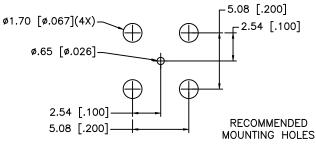


RECOMMENDED CABLE STRIPPING DIM'S









NOTE:

1. CRIMPED FERRULE HEX CRIMP SIZE .128"

8					
7					
6					
5					
4					
3	FERRULE	COPPER	GOLD	1	
2	BARREL	BRASS	GOLD	1	
1	BODY	BRASS	GOLD	1	
	DESCRIPTION	MATERIAL	FINISH	QTY	

UNLESS OTHERWISE SPECIFED DIMENSIONS ARE IN MILLIAMETERS. DIMENSIONS IN [] ARE IN MICHES AND FOR CUSTOMER REPERÂNCE OUNT. CLUBERS OTHERWISE SPECIFIED TOLERANCES FOR MILLIAMETERS ARE: $0.5-8 \text{ Brim} \pm 0.20 \text{ mm} \\ 8-30 \text{ mm} \pm 0.40 \text{ mm} \\ 30-120 \text{ mm} \pm 0.50 \text{ mm}$

UNLESS OTHERWISE SPECIFIED TOLERANCES FOR INCHES ARE: $.020 - .315 = \pm 0.007"$ $.315 - 1.180 = \pm 0.015"$ $1.180 - 4.724 = \pm 0.020"$

DO NOT SCALE DRAWING

APPROVALS	DATE				
DRAWN G.R.S.	04/02/08				
CHECKED					
ISSUED					
SHEET 1 OF 1					
CAD FILE					
C:/142/142268.DWG					

Amphenol Connex

PART DESCRIPTION

R/A PCB CABLE TERMINATION
(RG-174/U, 1888/U, 179/U, 1874/U, 316/U)

(11.0	17470,	1000,	17370,	10/7/	0, 3	10/0)
PART NO.		14	12268			
DWG. NO.	142268.	DWG	R	EV. C	SIZE A	SCALE NA

Mouser Electronics

Authorized Distributor

Click to View Pricing, Inventory, Delivery & Lifecycle Information:

Amphenol: 142268