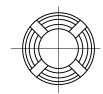
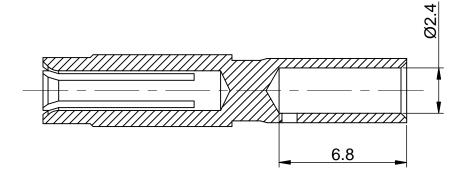
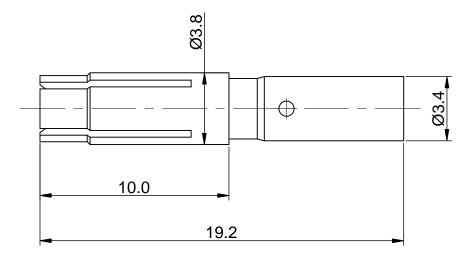
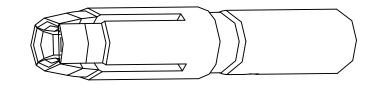
REVISIONS					
REV	ECO	DESCRIPTION	DATE	BY	APPR
B1	-	RELEASE NEW DWG FORMAT	06/16/14	TOD	TOMMY









NOTES: UNLESS OTHERWISE SPECIFIED

1. MATERIAL: COPPER ALLOY, GOLD PLATED

2. SPECIFICATIONS:

2.1 RATED CURRENT: 30 AMPS

2.2 CONTACT RESISTANCE: <3 milliohm

2.3 AVAILABLE WIRE RANGE: 18AWG~14AWG

2.4 RoHS COMPLIANT

3. ALL DIMENSIONS ARE FOR REFERENCE USE ONLY.

SEE PART NUMBER CHART PART NUMBER DESCRIPTION QUANTITY ITEM MATERIALS LIST UNLESS OTHERWISE SPECIFIED Amphenol SIGNATURES DATE 1) All dimensions are in metric(mm) 1) All dimensions are in metric(mm).
2) Tolerances are as follows:
1 PL DEC ±0.30
2 PL DEC ±0.30
3 PL DEC ±0.08
Angles ±1° 06/16/14 Sine Systems - www.amphenol-sine.com 3) Note reference = X 44724 Morley Drive Clinton Township, MI 48036 MATERIAL SPECIFICATIONS: Socket, Machined, 14#, Crimp 18~14AWG THIS DRAWING IS SUPPLIED FOR
INFORMATION ONLY. DESIGN FEATURES,
SPECIFICATIONS AND PERFORMANCE DATA
SIZE
SHOWN HEREON ARE THE PROPERTY OF
THE AMPHENOL CORPORATION. NO RIGHTS
OF REPRODUCTION ARE IMPLIED. ALL
DIMENSIONS ARE SUBJECT TO NORMAL
MANUFACTURING VARIATIONS.

SCALE PROCESS SPECIFICATIONS: C-SC000045 **B**1 В NEXT ASS'Y: SCALE: NONE SHEET 1 OF 1

Socket, Machined, 14#, Crimp 18~14AWG

Mouser Electronics

Authorized Distributor

Click to View Pricing, Inventory, Delivery & Lifecycle Information:

Amphenol: SC000045