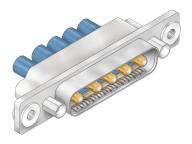


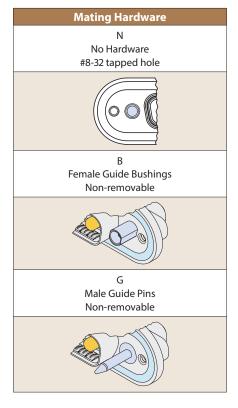
# 280-058P float mount combo pin connectors for blind mating, crimp termination



Combo HiPer-D° pin connectors feature size #20 signal contacts and size #8 power or coax contacts. *Size #8 contacts are ordered separately*. The HiPer-D° features a rugged machined aluminum shell, waterproof sealing and optional ground springs for improved resistance to electromagnetic interference. Size #20 contacts are packaged with connector. Terminate contacts with crimp tools purchased separately. Glass-reinforced thermoset epoxy insulators, copper alloy retention clips. Fluorosilicone face seal and rear grommet meet IP67 immersion requirement. 1000 VAC, 7.5 Amps (#20), up to 40 Amps with size #8 power contacts.

How To Order								
Sample Part Number	280-058P	4-25W3	JF	G	P			
Basic Part Number	280-058P							
Shell Size- Contact Arrangement	See Shell Size - Contact Arrangements Table							
Shell Finish	ME = Electroless Nickel MT = Nickel-PTFE sh JF = Cadmium with Yellow Chromate Z2 = Gold Z1 = Passivated Stainless Steel							
Ground Spring	G = Supplied with EMI Ground Spring N = No Ground Spring							
Mating Hardware	<ul> <li>N = No Hardware</li> <li>G = Male Guide Pins</li> <li>B = Female Guide Bushings</li> </ul>							

Contact Arrangements							
Shell Size-	Contact Size and Qty						
Contact Arr.	#20	#8					
1-2W2		2					
1-5W1	4	1					
2-3W3		3					
2-7W2	5	2					
2-11W1	10	1					
3-5W5		5					
3-9W4	5	4					
3-13W3	10	3					
3-17W2	15	2					
3-21W1	20	1					
4-8W8		8					
4-13W6	7	6					
4-17W5	12	5					
4-21WA4	17	4					
4-25W3	22	3					
4-27W2	25	2					
5-24W7	17	7					
5-36W4	32	4					
5-43W2	41	2					
5-47W1	46	1					



Specifications								
Current Rating	#20 7.5 AMPS, #8 40 AMPS							
Test Voltage	1000 VAC RMS							
Insulation Resistance	5000 megohms minimum							
Operating Temperature	-65° C. to +200° C.							
Ingress Protection	IP 67							
Shock	300 g.							
Vibration, Random	43.92 g.							

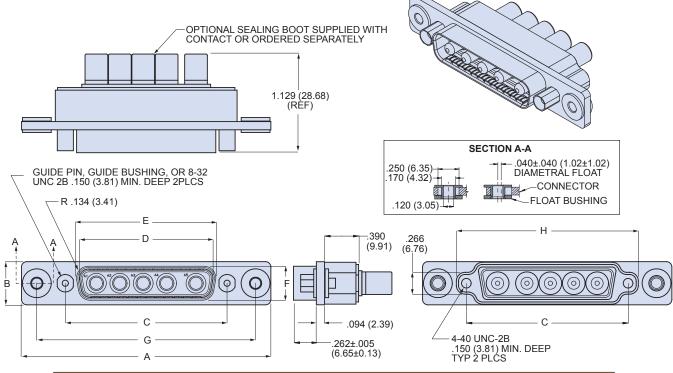
Materials and Finishes							
Shell	Aluminum alloy						
Contacts	Copper alloy, 50 microinches gold						
Insulators	Thermoset epoxy						
EMI Spring	Copper alloy, nickel plated						
Retention Clips	Copper alloy						
Grommet, Seal	Fluorosilicone rubber						
Hardware	300 series stainless steel						

C-14 Rev. 09.04.20

## **HiPer-D® Combo Connectors**

280-058P float mount combo pin connectors for blind mating, crimp termination

#### 280-058P DIMENSIONS



Dimensions														
A A		В		C Basic		E		F		G Basic		Н		
Shell Size	in ± .015	mm ± 0.38	in ± .015	mm ± 0.38	in.	mm	in ± .005	mm ± 0.13	in ±.005	mm ± 0.13	in	mm	in ±.005	mm ± 0.13
1	1.986	50.44	.494	12.55	.984	24.99	.726	18.44	.329	8.36	1.636	41.55	1.213	30.81
2	2.314	58.78	.494	12.55	1.312	33.32	1.054	26.77	.329	8.36	1.964	49.89	1.541	39.14
3	2.854	72.49	.494	12.55	1.852	47.04	1.594	40.49	.329	8.36	2.504	63.60	2.081	52.86
4	3.502	88.95	.494	12.55	2.500	63.50	2.242	56.95	.329	8.36	3.152	80.06	2.729	69.32
5	3.408	86.56	.600	15.24	2.406	61.11	2.139	54.33	.441	11.20	3.058	77.67	2.635	66.93

#### **NOTES**

- 1. See **About Series 28 HiPer-D° Shell Plating Options** for additional shell material and finish options. Glenair offers the industry's widest selection of plating options with no minimum order quantities or setup charges.
- 2. For panel cutouts, refer to Panel Cutouts and Printed Circuit Board Footprints.
- 3. Connectors are supplied with size #20 crimp contacts per M39029. Contacts are not installed. Refer to *HiPer-D*° *Contacts and Tools* section for contact part numbers, specifications, crimp tool information, and insertion/extraction tools.
- Size 8 contacts are ordered separately. Refer to HiPer-D\* Contacts and Tools section for contact ordering information, specifications, crimp tool information, and insertion/extraction tools.
- 5. Combo HiPer-D° connectors meet the applicable requirements of MIL-DTL-24308 and are intermateable with standard non-environmental D Subminiature connectors with corresponding contact arrangements and type. Size 8 contacts from other manufacturers cannot be installed in HiPer-D° connectors.
- 6. Additional electrical, mechanical and environmental specifications are listed in HiPer-D\* Product Specification.

## **Mouser Electronics**

**Authorized Distributor** 

Click to View Pricing, Inventory, Delivery & Lifecycle Information:

### Glenair:

<u>280-058P4-13W6Z1GG</u> <u>280-058P1-2W2MEGN</u> <u>280-058P2-3W3MEGB</u> <u>280-058P3-13P3MEGB</u> <u>280-058P3-</u> 9W4MEGB <u>280-058P4-13W6MTNG</u> <u>280-058P4-8W8MEGB</u> <u>280-058P5-43W2MEGG</u> <u>280-058P5-43W2MTNG</u>