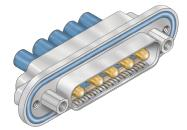
# SERIES 28 HiPer-D<sup>®</sup> Combo Connectors



4-8W8 JE G

280-048P panel mount pin combo connectors with O-ring mounting flange, crimp termination



Combo HiPer-D<sup>°</sup> pin connectors feature size #20 signal contacts and size #8 power or coax contacts. *Size #8 contacts are ordered separately*. The HiPer-D<sup>°</sup> features a rugged machined aluminum shell, waterproof sealing and optional ground springs for improved resistance to electromagnetic interference. Size #20 contacts are packaged with connector. Terminate contacts with crimp tools purchased separately. Glass-reinforced thermoset epoxy insulators, copper alloy retention clips. Fluorosilicone face seal and rear grommet meet IP67 immersion requirement. 1000 VAC, 7.5 Amps (#20), up to 40 Amps with size #8 power contacts.

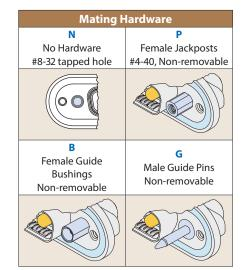
280-048P

#### Sample Part Number

Sumple Full Humber						· ·
Basic Part Number	280-048P					
Shell Size- Contact Arrangement	See Contact Arrangements Table	-				
Shell Finish						
Ground Spring	<b>G</b> = Supplied with EMI Ground Spring <b>N</b> = No Ground Spring					
Mating Hardware	<ul> <li>N = No Hardware</li> <li>P = #4-40 Female Jackposts</li> <li>G = Male Guide Pins</li> <li>B = Female Guide Bushings</li> </ul>					

How To Order

Contact Arrangements								
Shell Size-	Contact Size and Qty							
Contact Arr.	#20	#8						
1-2W2		2						
1-5W1	4	1						
2-3W3		3						
2-7W2	5	2						
2-11W1	10	1						
3-5W5		5						
3-9W4	5	4						
3-13W3	10	3						
3-17W2	15	2						
3-21W1	20	1						
4-8W8		8						
4-13W6	7	6						
4-17W5	12	5						
4-21WA4	17	4						
4-25W3	22	3						
4-27W2	25	2						
5-24W7	17	7						
5-36W4	32	4						
5-43W2	41	2						
5-47W1	46	1						



Specifications						
Current Rating	#20 7.5 AMPS, #8 40 AMPS					
Test Voltage	1000 VAC RMS					
Insulation Resistance	5000 megohms minimum					
Operating Temperature	-65° C. to +200° C.					
Ingress Protection	IP 67					
Shock	300 g.					
Vibration, Random	43.92 g.					

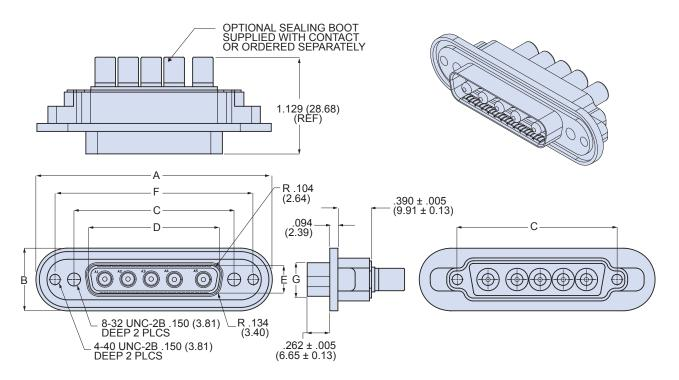
Materials and Finishes						
Shell	Aluminum alloy					
Contacts	Copper alloy, 50 microinches gold					
Insulators	Thermoset epoxy					
EMI Spring	Copper alloy, nickel plated					
Retention Clips	Copper alloy					
Grommet, Seal, O-ring	Fluorosilicone rubber					
Hardware	300 series stainless steel					

## SERIES 28 HiPer-D<sup>®</sup> Combo Connectors



280-048P panel mount pin combo connectors with O-ring mounting flange, crimp termination

#### 280-048P DIMENSIONS



Dimensions														
Shell Size		4	В		C Basic		D		E		F Basic		G	
	in ± .015	mm ± 0.38	in ± .015	mm ± 0.38	in.	mm	in ± .005	mm ± 0.13	in ± .005	mm ± 0.13	in	mm	in ± .015	mm ± 0.38
1	1.865	47.37	.725	18.42	.984	24.99	.726	18.44	.329	8.36	1.424	36.17	.389	9.88
2	2.200	55.88	.725	18.42	1.312	33.32	1.054	26.77	.329	8.36	1.752	44.50	.389	9.88
3	2.736	69.49	.725	18.42	1.852	47.04	1.594	40.49	.329	8.36	2.292	58.22	.389	9.88
4	3.385	85.98	.725	18.42	2.500	63.50	2.242	56.95	.329	8.36	2.940	74.68	.389	9.88
5	3.289	83.54	.837	21.26	2.406	61.11	2.139	54.33	.441	11.20	2.846	72.29	.501	12.73

### NOTES

- 1. See *About Series 28 HiPer-D*<sup>•</sup> *Shell Plating Options* for additional shell material and finish options. Glenair offers the industry's widest selection of plating options with no minimum order quantities or setup charges.
- 2. For panel cutouts, refer to Panel Cutouts and Printed Circuit Board Footprints.
- 3. Connectors are supplied with size #20 crimp contacts per M39029. Contacts are not installed. Refer to *HiPer-D*<sup>\*</sup> *Contacts and Tools* section for contact part numbers, specifications, crimp tool information, and insertion/extraction tools.
- Size 8 contacts are ordered separately. Refer to HiPer-D<sup>\*</sup> Contacts and Tools section for contact ordering information, specifications, crimp tool information, and insertion/extraction tools.
- 5. Combo HiPer-D<sup>\*</sup> connectors meet the applicable requirements of MIL-DTL-24308 and are intermateable with standard nonenvironmental D Subminiature connectors with corresponding contact arrangements and type. *Size 8 contacts from other manufacturers cannot be installed in HiPer-D*<sup>\*</sup> *connectors.*
- 6. Additional electrical, mechanical and environmental specifications are listed in *HiPer-D<sup>®</sup> Product Specification*.

## **Mouser Electronics**

Authorized Distributor

Click to View Pricing, Inventory, Delivery & Lifecycle Information:

### Glenair:

280-048P1-5W1MENN 280-048P2-11W1MEGP 280-048P2-3W3MENN 280-048P2-7P2MEGP 280-048P2-7P2MTNP 280-048P2-7W2MEGP 280-048P3-13P3MTGP 280-048P3-13P3MTGP-588 280-048P3-13W3MTGP-588 280-048P3-17W2MEGP 280-048P3-5W5MEGP 280-048P3-5W5MTGP 280-048P4-25W3MEGP 280-048P4-27P2MENP-588 280-048P4-27W2JFGP 280-048P4-27W2MEGG 280-048P5-43P2MTGB 280-048P5-43P2MTGP 280-048P5-43W2Z1GP 280-048P5-24W7MEGB 280-048P5-24W7MEGP