
RC Series

Electronics



- Available to EN140101 & IECQ-CECC40101 release
- Resistance tolerance down to 0.05%
- Wide resistance range
- Low noise and negligible voltage coefficient
- Screened parts available for critical applications
- Temperature coefficient of resistance down to 5ppm/°C
- Options for Pb-free and Pb-bearing wire finishes





All Pb-free parts comply with EU Directive 2011/65/EU amended by (EU) 2015/863 (RoHS3)

Electrical Data

Commercial		RC55	RC65	RC70		
Power rating @70°C	W	0.4	0.5	1		
Resistance range	ohms	1R0 -	- 4M0	1R0 – 10M		
Limiting element voltage	V	350	50	0		
Isolation voltage V		500	500 750			
TCR (20 - 70°C) 1	ppm/°C		5, 10, 15, 25, 50, 100			
Resistance tolerance 1	%	0.05, 0.1, 0.25, 0.5, 1				
Standard values ²		E24 & E96 preferred				
Thermal impedance	110 70 60					
Ambient temperature range	°C	-55 to 155				

Note 1: See table of resistance restrictions.

Note 2: Non-standard values may be requested.

The requirements of the following standards are met or exceeded by the corresponding RC series products above

he requirements of the following standards are met of exceeded by the corresponding he series products									
EN140101-806 Requirements		В	С						
Power rating @70°C	W	0.4	0.5						
Qualified resistance range	ohms	56R – 820K	56R – 1M0						
Limiting element voltage	V	300	500						
Isolation voltage	V	500	750						
TCR ¹	ppm/°C 10, 15, 25, 50								
Resistance tolerance	%	0.1, 0.25	, 0.5, 1						

IECQ-CECC 40101-004 Requirements			J	К	K	L	
Power rating @70°C	W	0.063	0.125		0.5		
Qualified resistance range	ohms	1	LRO – 1M	0	10R – 1M0		
Limiting element voltage	V	20	00		350		
Isolation voltage	V	28	80		500		
TCR ¹	ppm/°C			15, 25, 50, 100			
Resistance tolerance	%	0.05, 0.1, 0.25, 0.5, 1					

IECQ-CECC 40101-804 Requirements		Α	В	В	С	
Power rating @70°C	0.125		0.25	0.5		
Qualified resistance range	ohms	1R0 -	- 1M0	MO 10R – 1M0		
Limiting element voltage	٧	200	250		350	
Isolation voltage	٧	280	350		500	
TCR ¹	ppm/°C	15, 25, 50				
Resistance tolerance	%	0.1, 0.25, 0.5, 1				

Note 1: In these standards TCRs are not specified for values <5R0, and for values ≥5R0 and <10R the TCR limit is 2 x the stated figure.

© TT Electronics plc





Physical Data

Dimens	ions in mm a	nd weight in	g					
Туре	L max	D max	f min ¹	d nom	PCB mounting centres	Min. bend radius	Wt.	
RC55	7.2	2.5	30	0.6	10.2	0.6	0.24	α Ď
RC65	10	3.7	30	0.6	12.7	0.6	0.4	⊢——L——+— f — l
RC70	15.5	5.5	30	0.8	18.4	1.2	1.15	

Note 1: Dimension relates only to bulk packed products.

Construction

A metal film is deposited onto a high quality ceramic rod. Nickel-plated steel caps are force fitted to the rod and termination wires are welded to the caps. The resistor is adjusted to value by a helical cut in the film and the body is protected with a specially formulated epoxy coating.

Marking

Type reference, TCR code, resistance value and tolerance code are legend marked. The resistance values conform to IEC 62.

Terminations

Material Copper wire with Sn or SnPb finish.

Strength The terminations meet the requirements of IEC 68.2.21.

Solderability The terminations meet the requirements of IEC 115-1, clause 4.17.3.2.

Solvent Resistance

The body protection and marking are resistant to all normal industrial cleaning solvents suitable for printed circuit boards.

Performance Data

		EN140101-806	6 IECQ-CECC 40101- IECQ-CECC 40101-		Actual Perf	ormance
		Requirements	004 Requirements	804 Requirements	Maximum ^{1,2}	Typical
Load at full rated power: P _r for 1000 hours at 70°C	±ΔR%		0.3	0.1		
Load at EN140101 & IECQ-						
CECC40101 ratings: 1000 hours at 70°C	±ΔR%	0.25 ³	0.5 3	0.5 3	0.3	0.05
Dry heat:	±ΔR%	0.25 ³	0.5 3	0.5 ³	1	0.15
No load, 1000 hours at 155°C	±Δ11/0	0.23	0.5	0.5	1	
Shelf-life test:	±∆R%		Not specified		0.1	0.03
12 months at room temperature	±Δ11/0	1MOL Specified		0.1	0.05	
Derating from rated power at 70°C		Zero @125°C	Zero @155°C	50% @125°C	50% @125°C, zero @155°	
Short term overload: Lesser of 6.25xP _r or 2.5xLEV for 5s	±ΔR%	0.5 ²	0.1 ²	0.1 ³	0.1	0.02
Climatic	±ΔR%	0.25 ³	0.5 ³	0.5 ³	0.3	0.1
Climatic category		55/125/56	55/155/56	55/125/56	55/155/56	
Long term damp heat	±ΔR%	0.25 ³	0.5 ³	0.5 ³	0.5	0.1
Temperature rapid change	±ΔR%	0.05 ²	0.1 ²	0.1 ²	0.2	0.05
Resistance to solder heat	±ΔR%	0.05 ²	0.1 ²	0.1 ²	0.06	0.03
Vibration	±ΔR%	0.05 ²	0.1 ²	0.1 ²	0.06	0.02
Bump	±ΔR%		Not specified			0.02
Noise in a decade of frequency	μV/V	<0.5	Not sp	1	0.1	
Voltage coefficient of resistance	ppm/V		Not spe	cified		<1

Note 1: All values within the qualified resistance range meet EN140101 and IECQ-CECC40101 requirements.

Note 2: Apply an ohmic addition of R01.

Note 3: Apply an ohmic addition of R05.

© TT Electronics plc





Table of Resistance Restrictions

	Tolerance %										
TCR	RC55			RC65			RC70				
ppm/°C	0.05	0.1 - 0.25	0.5 ³ – 1 ³	0.05	0.1 - 0.25	0.5 ³ – 1 ³	0.05	0.1 - 0.25	$0.5^3 - 1^3$		
5 ¹	10R to 500K		10R to 500K 1R0 to 500K		10R to 500K 1R0 to 500		10R to 750K				
10		10R to 1M0	1R0 to 1M0		10R to 1M0	1R0 to 1M0		10R to 1M0	1R0 to 1M0		
15		TOK TO TIVIO	TKU to TIVIO		5R0 to 1M0	TRO TO TIVIO		10R to 2M0	1R0 to 2M0		
25	10R to 1M0		1R0 to 2M0	10R to 1M0	5R0 to 2M0	1R0 to 2M0	10R to 1M0	10R to 5M0	1R0 to 5M0		
50 ²		10R to 2M0	100 to 4040		SKU LO ZIVIU	100+- 4140		5R0 to 10M	1R0 to 10M		
100 ²			1R0 to 4M0		1R0 to 2M0	1R0 to 4M0		1R0 to 10M	TKU to TUIVI		

Note 1: Based on sampling. 100% screened product is available.

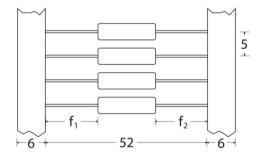
Application Notes

Matched Sets

TT Electronics has many years' experience in the supply of matched sets of precision resistors. Resistors can be supplied matched for tolerance and TCR down to $\pm 0.02\%$ and ± 2 ppm/°C.

Packaging

RC55 and RC65 standard packing is in tape, as shown below, whilst RC70 is bulk packed. Taped resistors on reel or loose packed components can also be supplied by special request.



Body location $f_1 - f_2 \le 1.4 \text{ mm}$

Note 2: For maximum availability, where the ohmic value permits, 25ppm/°C is preferred to 50 or 100ppm/°C.

Note 3: For maximum availability, where the ohmic value permits, 0.25% is preferred to 0.5 or 1%.

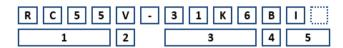




Ordering Procedure

This product has two valid part numbers:

European (Welwyn) Part Number: RC55V-31K6BI (RC55 with TCR ±5ppm/°C at 31.6 kilohms ±0.1%, Pb-free)



1	2	3	4	5					
Туре	TCR (ppm/°C)	Value	Tolerance	Finish, Screening & Packing					
RC55	V = ±5	E24 = 3/4 characters	W = ±0.05%	I	Pb-free (RoHS)				
RC65	T = ±10	E96 = 3/4 characters	B = ±0.1%	SC	Pb	-free with screened TCR (5ppm only			
RC70	Y = ±15	R = ohms	C = ±0.25%	PB		Sn(95)Pb(5) finish			
	D = ±25	K = kilohms	D = ±0.5%	D = ±0.5% HL Sn(6		Sn(60)Pb(4	Sn(60)Pb(40) high lead finish		
	C = ±50	M = megohms	F = ±1%		All above in Standard Packing				
	Z = ±100			RC	:55	Δ	Up to 5000/box		
				RC	65	Ammo	Up to 2500/box		
				RC70		Bulk	250/box		

Note: For product released to EN140101 or CECC40101, follow the MPN with text indicating the relevant release and style. For CECC40101-004 the style includes a TCR code which is the same as that used in the MPN. Note that this additional text does not form part of our MPN.

Examples: **RC55Y-31K6BI** EN140101-806 B

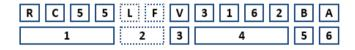
RC55Y-31K6BI CECC40101-004 JY

For CECC 40101-804 the TCR codes T and E are used in the style for 15 and 25ppm/°C, coded in the MPN as Y and D respectively. Also an additional suffix -804 is added after, or in the case of Pb-free, instead of, the Finish, Screening & Packing code.

Examples: RC65Y-31K6B-804 CECC 40101-804 BT

RC55D-31K6BPB-804 CECC 40101-804 AE

USA (IRC) Part Number: RC55LFV3162BA (RC55 with TCR ±5ppm/°C at 31.6 kilohms ±0.1%, Pb-free)



1	2	3	4	5			6
Type ¹	Termination	TCR (ppm/°C)	Value	Tolerance			Packing
RC55	Omit for	V = ±5	3 digits + multiplier	A = ±0.05%		RC55	Ammo, up to 5000/box
RC65	Sn(95)Pb(5)	T = ±10	R = ohms for values	$B = \pm 0.1\%$	А	RC65	Ammo, up to 2500/box
RC70	LF = Pb-free	Y = ±15	<100 ohms	$C = \pm 0.25\%$	В	RC70	Bulk, 250/box
		D = ±25		D = ±0.5%			
		C = ±50		F = ±1%			
		Z = ±100					

Note 1: The optional family prefix RC- may be used, e.g. RC-RC55.

10.24

Mouser Electronics

Authorized Distributor

Click to View Pricing, Inventory, Delivery & Lifecycle Information:

Cicor:

RC70D-511KWI