

## LCCA30673-FT1



### Configuration

- Connector 1: N Male Right AngleConnector 2: N Male Right Angle
- · Cable Type: RG58


#### **Features**

- 50 Ohm RF (Radio Frequency) Transmission
- RG58 stranded center conductor enhances flexibility
- · Same day shipping available

#### **Applications**

- · RFID systems up to 1 GHz
- · General Purpose Test and Measurements

- Right angle body style accommodates tight fit applications
- · Heat shrink strain relief for a highly durable RF cable assembly
- · Wireless Infrastructure
- · GPS Timing and telematics



#### Description

L-com's LCCA30673-FT1 is a N male right angle to N male right angle cable assembly using RG58 coax, 1 FT and ships same-day. The RG58 coax of this N cable uses the PTFE dielectric with a VoP of 69.5%. These flexible RF cable assemblies are ideal for applications where flexure is required. Our L-com N to N cable assembly has a male to male gender configuration with flexible RG58 series coax and operates to 1 GHz. The shielding of this N cable is comprised of tinned copper braid. This right angle N cable interface on the RG58 coax allows for easier connections in tight spaces.

Custom versions of this N male to N male cable, along with the rest of L-com's other RF assemblies, can also be built and shipped same day. Other available RF cable assembly value added services from L-com include connector orientation or clocking, heat shrink booting and custom labeling. RF testing can also be performed to document the electrical performance of your cable assembly. Contact a sales representative for testing or custom RF cable quotes. Part number LCCA30673-FT1 L-com N Male Right Angle to N Male Right Angle Cable Assembly using RG58 Coax, 1 FT data sheet PDF includes details of the RF product specifications, CAD drawing(s) and dimensions below.

### **Electrical Specifications**

Description	Minimum	Typical	Maximum	Units
Frequency Range	DC		1,000	MHz



# LCCA30673-FT1



VSWR		1.4:1
Velocity of Propagation	69.5	%
Capacitance	16.1 [52.82]	pF/ft [pF/m]

# **Specifications by Frequency**

Description	F1	F2	F3	F4	F5	Units	
Frequency	50	100	200	400	1,000	MHz	
Insertion Loss (Typ.)	0.43	0.45	0.47	0.51	0.61	dB	

#### **Electrical Specification Notes:**

The Insertion Loss data above is based on the performance specifications of the coax cable and connectors used in this assembly. The Insertion Loss includes an estimated insertion loss of 0.2 dB per connector.

#### **Mechanical Specifications**

#### **Cable Assembly**

Length 12 in [304.8 mm]

## Cable

Cable TypeRG58Impedance50 OhmsInner Conductor TypeStrandedInner Conductor Material and PlatingCopper, SilverDielectric TypePTFENumber of Shields1

Shield Layer 1 Tinned Copper Braid
Jacket Material PVC, Black
Jacket Diameter 0.197 in [5 mm]

Repeated Minimum Bend Radius 2 in [50.8 mm]



# LCCA30673-FT1



### **Connectors**

Description	Connector 1	Connector 2
Туре	N Male Right Angle	N Male Right Angle
Impedance	50 Ohms	50 Ohms
Contact Material and Plating	Brass, Gold	Brass, Gold
Dielectric Type	PTFE	PTFE
Body Material and Plating	Brass, Nickel	Brass, Nickel
Coupling Nut Material and Plating	Brass, Nickel	Brass, Nickel

**Environmental Specifications** 

**Temperature** 

Operating Range -20 to +80 deg C

Compliance Certifications (see product page for current document)

**Plotted and Other Data** 

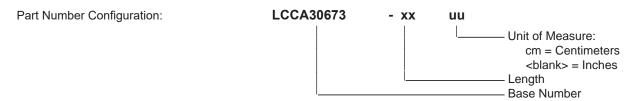
Notes:



# LCCA30673-FT1



#### **How to Order**



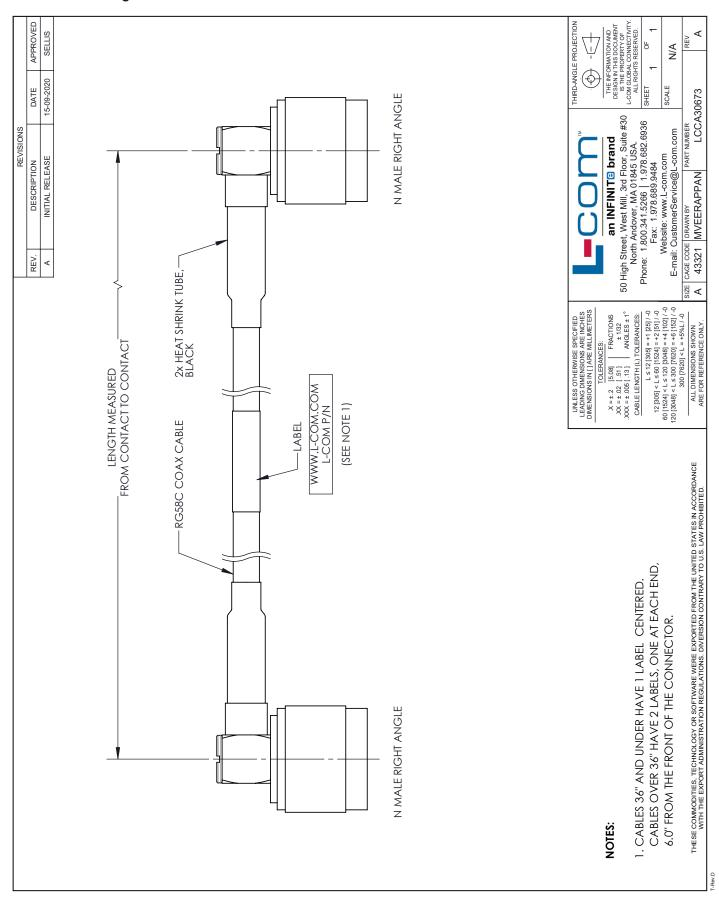
Example: LCCA30673-12 = 12 inches long cable

LCCA30673-100cm = 100 cm long cable

N Male Right Angle to N Male Right Angle Cable Assembly using RG58 Coax, 1 FT from L-com has same day shipment for domestic and International orders. L-com is a leading manufacturer of wired and wireless connectivity products and committed to in-stock availability and same day shipping. Our portfolio includes coaxial cable assemblies, connectors, adapters and custom products as well as lightning and surge protectors, NEMA rated enclosures, and an RF product line which includes antennas, amplifiers, passive, and active components.

The information contained within this document is accurate to the best of our knowledge and representative of the part described herein. It may be necessary to make modifications to the part and/or the documentation of the part in order to impliment improvements. L-com reserves the right to make such changes as required. Unless otherwise stated, all specifications are nominal. L-com does not make any representation or warranty regarding the suitability of the part described herein for any particular purpose, and L-com does not assume liability arising out of the use of any part or document.ontained within this document is accurate to the best of our knowledge and representative of the part described herein. It may be necessary to make modifications to the part and/or the documentation of the part in order to impliment improvements. L-com reserves the right to make such changes as required. Unless otherwise stated, all specifications are nominal. L-com does not make any representation or warranty regarding the suitability of the part described herein for any particular purpose, and L-com does not assume liability arising out of the use of any part or document.

# **L-com CAD Drawing**



# **Mouser Electronics**

**Authorized Distributor** 

Click to View Pricing, Inventory, Delivery & Lifecycle Information:

infinite Electronics:

LCCA30673-FT1