

# LCCA30024-FT1.5



# Configuration

• Connector 1: TNC Male

Connector 2: TNC Female Bulkhead

· Cable Type: LL142

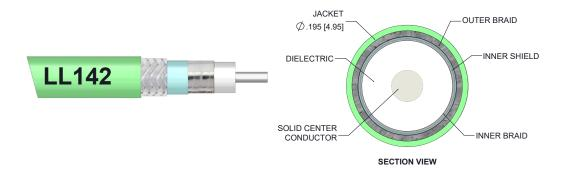
### **Features**

- Max Frequency 18 GHz
- Shielding Effectivity > 95dB
- Low Loss Expanded PTFE Dielectric with 80% VoP

### **Applications**

- General Purpose
- · Laboratory Use
- Flexible RF Interconnect

- FEP Jacket
- Triple Shielded
- · Heavy Duty Heat Shrink Strain Relief Boot
- Automated (ATE) Test Systems
- Antenna Range Applications and Long Cable Runs



### **Description**

L-com's LCCA30024-FT1.5 is a low loss TNC male to TNC female bulkhead cable assembly with heavy duty heat shrink boot using LL142 coax, 1.5 FT and ships same-day. The LL142 coax of this TNC cable uses the tape wrapped PTFE dielectric with a VoP of 80%, resulting in very low insertion loss compared to solid dielectrics. These flexible RF cable assemblies are ideal for applications where flexure is required. Our L-com TNC to TNC cable assembly has a male to female gender configuration with flexible LL142 series coax and operates to 18 GHz. The triple shield of this TNC cable is layered by silver plated copper braid over silver plated copper tape providing excellent shielding effectiveness greater than 95dB. L-com's RF cable assembly with TNC bulkhead interface enables system designers to have external connections on their product enclosures or to be used for other rack mount and panel mount applications. Highly durable stainless-steel connectors and heavy-duty booting extend the life of these versatile, flexible TNC to TNC cables.

Custom versions of this TNC male to TNC female cable, along with the rest of L-com's other RF assemblies, can also be built and shipped same day. Other available RF cable assembly value added services from L-com include connector orientation or clocking, heat shrink booting and custom labeling. RF testing can also be performed to document the electrical performance of your cable assembly. Contact a sales representative for testing or custom RF cable quotes. Part number LCCA30024-FT1.5 L-com Low Loss TNC Male to TNC Female Bulkhead Cable Assembly with Heavy Duty Heat Shrink Boot using LL142 Coax, 1.5 FT data sheet PDF includes details of the RF product specifications, CAD drawing(s) and dimensions below.





### LCCA30024-FT1.5

## **Electrical Specifications**

| Description             | Minimum | Typical    | Maximum | Units        |
|-------------------------|---------|------------|---------|--------------|
| Frequency Range         | DC      |            | 18      | GHz          |
| VSWR                    |         |            | 1.35:1  |              |
| Velocity of Propagation |         | 80         |         | %            |
| RF Shielding            | 95      |            |         | dB           |
| Capacitance             |         | 25 [82.02] |         | pF/ft [pF/m] |
|                         |         |            |         |              |

### Specifications by Frequency

| Description           | F1   | F2   | F3   | F4   | F5 | Units |
|-----------------------|------|------|------|------|----|-------|
| Frequency             | 1    | 2    | 4.5  | 9    | 18 | GHz   |
| Insertion Loss (Max.) | 0.24 | 0.33 | 0.49 | 0.69 | 1  | dB    |

# **Electrical Specification Notes:**

The Insertion Loss data above is based on the performance specifications of the coax cable and connectors used in this assembly. The Insertion Loss is estimated as 0.05\*SQRT(FGHz) dB per TNC male connector and as 0.05\*SQRT(FGHz) dB per TNC female bulkhead connector.

# **Mechanical Specifications**

# **Cable Assembly**

 Length
 18 in [457.2 mm]

 Diameter
 0.195 in [4.95 mm]

 Weight
 0.067 lbs [30.39 g]

## Cable

Cable TypeLL142Impedance50 OhmsInner Conductor TypeSolidInner Conductor Material and PlatingCopper, SilverDielectric TypeTape wrapped

Dielectric Type

Number of Shields

Shield Layer 1

Shield Layer 2

Shield Layer 3

Tape wrapped PTFE

Silver Plated Copper Tape

Aluminum Polyester

Silver Plated Copper Braid

Jacket MaterialFEP, GreenJacket Diameter0.195 in [4.95 mm]

Repeated Minimum Bend Radius 0.975 in [24.77 mm]



# LCCA30024-FT1.5

## **Connectors**

| Description                           | Connector 1                        | Connector 2                        |
|---------------------------------------|------------------------------------|------------------------------------|
| Туре                                  | TNC Male                           | TNC Female Bulkhead                |
| Specification                         | MIL-STD-348                        | MIL-STD-348                        |
| Impedance                             | 50 Ohms                            | 50 Ohms                            |
| Contact Material and Plating          | Beryllium Copper, Gold over Nickel | Beryllium Copper, Gold over Nickel |
| Contact Plating Specification         | 50 μin minimum                     | 50 μin minimum                     |
| Dielectric Type                       | PEI                                | PEI                                |
| Outer Conductor Material and Plating  |                                    | Passivated Stainless Steel         |
| Outer Conductor Plating Specification |                                    | SAE-AMS-2700                       |
| Body Material and Plating             | Passivated Stainless Steel         | Passivated Stainless Steel         |
| Body Plating Specification            | SAE-AMS-2700                       | SAE-AMS-2700                       |
| Coupling Nut Material and Plating     | Passivated Stainless Steel         |                                    |
| Coupling Nut Plating Specification    | SAE-AMS-2700                       |                                    |
| Hex Size                              | 9/16 inch                          |                                    |
| Torque                                | 15 in-lbs 1.7 Nm                   |                                    |
| Boot Material                         | Heavy Duty Heat Shrink Boot        | Heavy Duty Heat Shrink Boot        |

# **Environmental Specifications**

**Temperature** 

Operating Range

-55 to +200 deg C

Compliance Certifications (see product page for current document)

## **Plotted and Other Data**

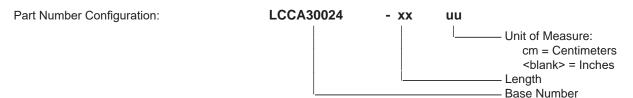
Notes:

• Values at 25°C, sea level.



# LCCA30024-FT1.5

### **How to Order**



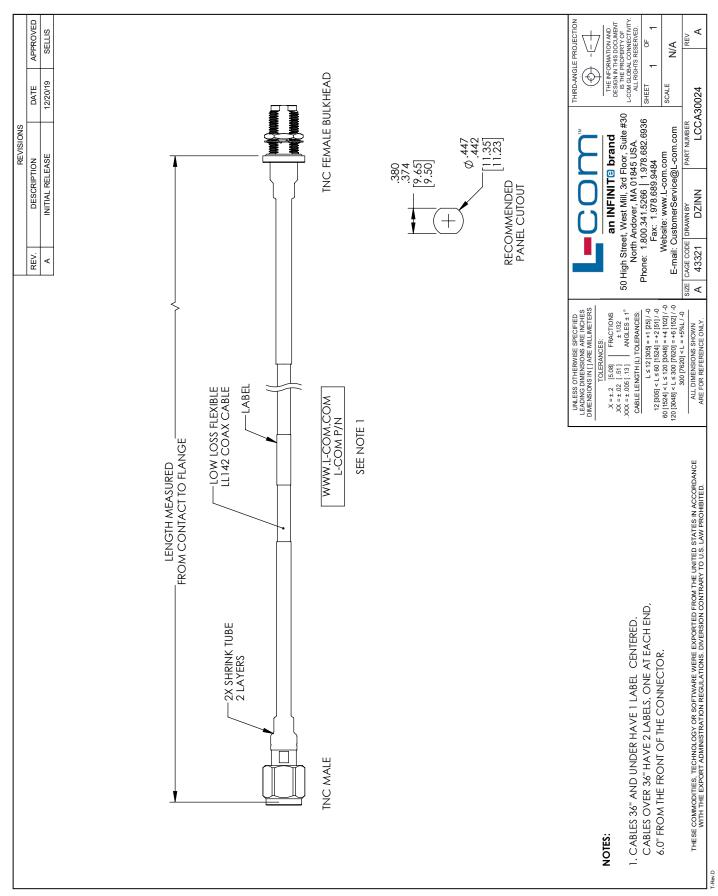
Example: LCCA30024-12 = 12 inches long cable

LCCA30024-100cm = 100 cm long cable

Low Loss TNC Male to TNC Female Bulkhead Cable Assembly with Heavy Duty Heat Shrink Boot using LL142 Coax, 1.5 FT from L-com has same day shipment for domestic and International orders. L-com is a leading manufacturer of wired and wireless connectivity products and committed to in-stock availability and same day shipping. Our portfolio includes coaxial cable assemblies, connectors, adapters and custom products as well as lightning and surge protectors, NEMA rated enclosures, and an RF product line which includes antennas, amplifiers, passive, and active components.

The information contained within this document is accurate to the best of our knowledge and representative of the part described herein. It may be necessary to make modifications to the part and/or the documentation of the part in order to impliment improvements. L-com reserves the right to make such changes as required. Unless otherwise stated, all specifications are nominal. L-com does not make any representation or warranty regarding the suitability of the part described herein for any particular purpose, and L-com does not assume liability arising out of the use of any part or document.ontained within this document is accurate to the best of our knowledge and representative of the part described herein. It may be necessary to make modifications to the part and/or the documentation of the part in order to impliment improvements. L-com reserves the right to make such changes as required. Unless otherwise stated, all specifications are nominal. L-com does not make any representation or warranty regarding the suitability of the part described herein for any particular purpose, and L-com does not assume liability arising out of the use of any part or document.

# **L-com CAD Drawing**



# **Mouser Electronics**

**Authorized Distributor** 

Click to View Pricing, Inventory, Delivery & Lifecycle Information:

infinite Electronics:

LC3MP2156-24