

Additional Resources: Product Page | 3D Model | PCB Footprint

date 09/12/2024

page 1 of 3

## SERIES: TBP04R2-500 | DESCRIPTION: TERMINAL BLOCK

#### **FEATURES**

- 2~24 poles
- vertical orientation
- 5.0 mm pitch
- UL and CE safety approvals






#### **SPECIFICATIONS**

parameter	conditions/description	min	typ	max	units
rated voltage (per contact)	UL IEC			300 400	V
rated current (per contact)	UL IEC			15 10	A A
withstanding voltage	for 1 minute		1600		Vac
surge voltage				4000	V
contact resistance				20	mΩ
insulation resistance	at 500 Vdc	500			МΩ
operating temperature		-40		105	°C
safety approvals	UL 1059, EN61984:2009				
flammability rating	UL94V-0				
RnHS	Ves				

#### SOLDERABILITY

parameter	conditions/description	min	typ	max	units
wave soldering	for maximum 5 seconds		250		°C

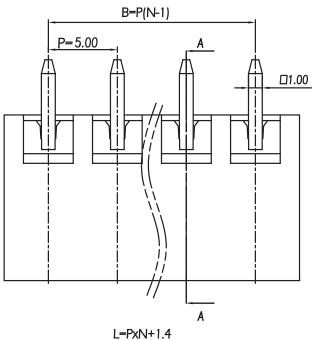
#### PART NUMBER KEY

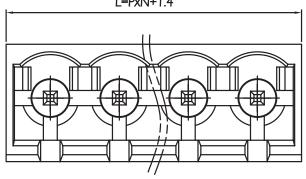


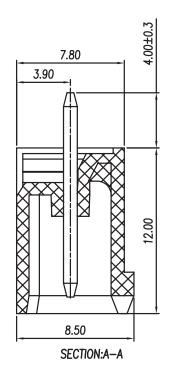
### **MECHANICAL DRAWING**

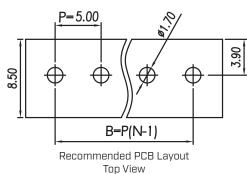
units: mm tolerance:  $X \le 6.00$ :  $\pm 0.20$  mm  $6.00 < X \le 10.00$ :  $\pm 0.30$  mm  $10.00 < X \le 30.00$ :  $\pm 0.50$  mm  $30.00 < X \le 60.00$ :  $\pm 0.70$  mm  $60.00 < X \le 100.00$ :  $\pm 1.00$  mm  $100.00 < X \le 160.00$ :  $\pm 1.30$  mm 100.00:  $\pm 1.60$  mm unless otherwise noted

DESCRIPTION	MATERIAL	PLATING/COLOR
housing	PA66 (UL94V-0)	
contacts	copper alloy	tin









	This series is constructed of single piece modules where L is the total length, P is the pitch, and N is the number of poles.											
N	02	03	04	05	06	07	08	09	10	11	12	13
L	11.40	16.40	21.40	26.40	31.40	36.40	41.40	46.40	51.40	56.40	61.40	66.40
В	5.00	10.00	15.00	20.00	25.00	30.00	35.00	40.00	45.00	50.00	55.00	60.00
N	14	15	16	17	18	19	20	21	22	23	24	
L	71.40	76.40	81.40	86.40	91.40	96.40	101.40	106.40	111.40	116.40	121.40	
В	65.00	70.00	75.00	80.00	85.00	90.00	95.00	100.00	105.00	110.00	115.00	

Additional Resources: Product Page | 3D Model | PCB Footprint

SAME SKY | SERIES: TBP04R2-500 | DESCRIPTION: TERMINAL BLOCK

**date** 09/12/2024 | **page** 3 of 3

#### **REVISION HISTORY**

rev.	description	date
1.0	initial release	10/07/2021
1.01	logo, datasheet style update	08/11/2022
1.02	CUI Devices rebranded to Same Sky	09/12/2024

The revision history provided is for informational purposes only and is believed to be accurate.



Same Sky offers a one (1) year limited warranty. Complete warranty information is listed on our website.

Same Sky reserves the right to make changes to the product at any time without notice. Information provided by Same Sky is believed to be accurate and reliable. However, no responsibility is assumed by Same Sky for its use, nor for any infringements of patents or other rights of third parties which may result from its use.

Same Sky products are not authorized or warranted for use as critical components in equipment that requires an extremely high level of reliability. A critical component is any component of a life support device or system whose failure to perform can be reasonably expected to cause the failure of the life support device or system, or to affect its safety or effectiveness.

# **Mouser Electronics**

**Authorized Distributor** 

Click to View Pricing, Inventory, Delivery & Lifecycle Information:

## Same Sky:

<u>TBP04R2-500-12GR</u> <u>TBP04R2-500-06GR</u> <u>TBP04R2-500-04GR</u> <u>TBP04R2-500-11GR</u> <u>TBP04R2-500-08GR</u> <u>TBP04R2-500-02GR</u> <u>TBP04R2-500-09GR</u> <u>TBP04R2-500-10GR</u> <u>TBP04R2-500-05GR</u> <u>TBP04R2-500-07GR</u> <u>TBP04R2-500-03GR</u>