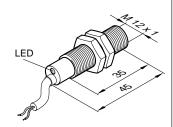
DC - 2 WIRE SENSORS
Brass, Nickel Plated (BN),
Cylindrical, Threaded,
M12 - 5-30V DC, 100mA
M18, M30 - 10-55V DC, 200 mA
1 LED for Output Energized

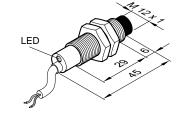
- 2 Wire devices reduce wiring requirements
- Economically Priced
- Carries (€ mark
- IEC(529) IP67 (NEMA 1, 3, 4, 6, 12, 13) Protection
- Reverse Polarity Protection
- Temperature Range: -25 to 70°C (-13 to 158°F)

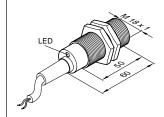
		M12 Flus	h Mount	M12 Non-Fl	ush Mount	M18 Flush Mount
Sensing distance		2mm (.08 in.)		4mm (.16 in.)		5mm (0.2 in.)
Cable or Connector Style Ca	at. No.	Cable	65	Cable	65	Cable
Normally Open Normally Closed	! -	9962-5600	9962-5665	9962-5700	9962-5765	9964-5400
Ripple Voltage		≤10%	≤10%	≤10%	≤10%	≤10%
Voltage Range		5V-30V	5V-30V	5V-30V	5V-30V	10V-55V
Supply Current		≤3mA	≤3mA	≤3mA	≤3mA	≤5mA
Max. Load Current		100mA	100mA	100mA	100mA	200mA
Voltage Drop Across Sensor		≤5V	≤5V	≤5V	≤5V	≤6.5V
Max. Leakage Currrent		≤0.5mA	≤0.5mA	≤0.5mA	≤0.5mA	≤1.5mA
Switching Frequency		500Hz	500Hz	500Hz	500Hz	1000Hz
Hysterisis		≤15%	≤15%	≤15%	≤15%	≤15%
Temperature Drift		≤10%	≤10%	≤10%	≤10%	≤10%
Repeatability		.20mm (.008 in.)	.20mm (.008 in.)	.40mm (.016 in.)	.40mm (.016 in.)	.40mm (.016 in.)
Front Cap Material		PBTP	PBTP	PBTP	PBTP	PBTP

Fixed Cable

PVC 2m (6ft. 6in.). For 5m (16 ft. 5 in.) cable length, change the last two digits of the part number to 02. For other cable lengths and/or PUR cable, please consult Altech. Supplied with Brass, Nickel Plated (BN) locknuts.

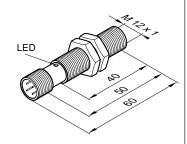


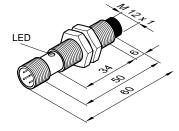




65 Style Connector

4-pin, Micro style, 12mm (.47 in.) supplied with Brass, Nickel Plated (BN) locknuts.







Metric/in. Conversion Table

1.5 mm = .06 in.	23.0 mm = .08 in.
2.0 mm = .08 in.	28.0 mm = 1.10 in
4.0 mm = .16 in	30.0 mm = 1.18 in.
5.0 mm = .20 in.	32.0 mm = 1.26 in.
6.0 mm = .23 in.	34.0 mm = 1.34 in.
8.0 mm = .31 in.	40.0 mm = 1.57 in.
10.0 mm = .39 in.	50.0 mm = 1.97 in.
12.0 mm = .47 in.	51.0 mm = 2.01 in.
15.0 mm = .59 in.	60.0 mm = 2.36 in.
18.0 mm = .70 in.	80.0 mm = 3.12 in.

This table converts millimeters to inches in reference to the illustrations included on these pages

	18.0 mm = .70 in.	80.0 mm = 3.12 in.
M18 Non-Flush Mount 8mm (.31 in.)	M30 Flush Mount 10mm (.39 in.)	M30 Non-Flush Moun
Cable	Cable	Cable
9964-5500	9966-5400	9966-5500
1100	400/	17.00
≤10% 10V-55V	≤10% 10V-55V	≤10% 10V-55V
10V-55V ≤5mA	≤5mA	≤5mA
200mA	200mA	200mA
≤6.5V	≤6.5V	≤6.5V
≤1.5mA	≤1.5mA	≤1.5mA
500Hz	500Hz	300Hz
≤15%	≤15%	≤15%
≤10%	≤10%	≤10%
.80mm (.03 in.)	1mm (.039 in.)	1.5mm (.059 in.)
PBTP	PBTP	PBTP
		Note: Sensor dimensions in m
LED	LED STATE OF THE PARTY OF THE P	LED CONTRACTOR OF THE PARTY OF

Accessories

2 meter (6 ft. 6 in.) DC Cable Assemblies for Quick Disconnect Sensors

65 Connector 8000-5110 PVC, Straight 65 Connector 8000-5120 PVC, Right Angle

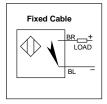
Change last digit of connector number to 5 for 5 meter cable

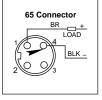
Refer to pages 116-121 for more cable information

Mounting Brackets - see Pages 114-115

Wiring Diagrams

Note: Wire colors are applicable to cable purchased from Altech





Mouser Electronics

Authorized Distributor

Click to View Pricing, Inventory, Delivery & Lifecycle Information:

Altech:

9962-5600 9964-5500 9966-5500 9966-5400 9962-5765 9962-5665 9962-5700 9964-5400