

Altech Corporation

Since 1984, Altech Corporation has grown to become a leading supplier of automation and industrial control components. Headquartered in Flemington, NJ, Altech has an experienced staff of engineering, manufacturing and sales personnel to provide the highest quality products with superior service. This is the Altech Commitment!

Altech 22 and 30mm Push Buttons offer ideal cost-effective solutions for control circuits utilizing both direct and remote management applications. Ease of assembly has been engineered into the design; the only tool necessary for installation is a screwdriver.

- LED Indicating Devices
- Pilot Lights
- Push Button Stations
- Push Button Enclosures
- UL Recognized
- Custom Push Button Assemblies
- All Very Competitively Priced

Our well trained technical experts welcome the opportunity to answer your technical questions and provide solutions to your automation and control needs. Give us a call or visit www.altechcorp.com.



Table of Contents

Altech

22mm Push Buttons



Introduction - 4-5



22mm Non-Illuminated **Metal Operators** 6-7



22mm Non-Illuminated **Mushroom Metal Operators** 8-11



22mm LED Illuminated **Mushroom Metal Operators**



22mm Twin Touch Non-**Illuminated and LED Illuminated Metal Operators** 14-15



22mm Non-Illuminated Metal **Selector Switch Operators** 16-17



22mm LED Illuminated **Metal Selector Switches** 18-19



22mm LED Illuminated **Projecting Metal Operator** 20-21



22mm LED Illuminated **Flush Metal Operators** 22-23



22mm LED **Metal Pilot Lights**



Economy Non-Illuminated Plastic Push Buttons 26-27

22mm Specifications - 25



Unibody LED Illuminated Plastic Pilot Lights 28-29



22mm Plastic Enclosures, Control **Boxes & Installation Instructions** 30-35



22mm Aluminum **Enclosures** 36-37



22mm Push Button Accessories & Switch Contacts 38-41



Pre-assembled or Ready to **Assemble Control Stations** 42-43





Introduction - 44 30mm Non-Illuminated **Metal Operators**

44-45



30mm LED Illuminated **Metal Operators** 46-47



30mm Non-Illuminated **Metal Selector Switches** 48-49



30mm Non-Illuminated MushroomMetal Operators 50-51



30mm Metal Pilot Lights **52**



30mm Aluminum **Enclosures** 53



30mm Push Button Accessories. **Contact Blocks & Technical Notes** 54-56

Index - 57-60 Terms and Conditions - 62



22mm Metal Push Buttons



Control and Signalling devices Ø 22.5mm

This range of Ø 22.5mm push buttons, selector switches, illuminated switches, illuminated selector switches and pilot lights have been designed to provide the following features:

- Economy of space
- Self-wiping contacts
- Safe operation
- Simple to mount (screw driver is all that is required)
- Fixing method unaffected by excessive vibration-unit does not loosen
- · Protection against electric shock (unit grounded)
- · Aesthetically pleasing
- Heavy-duty construction
- Shrouded terminals
- Flame resistant materials
- Use of LEDs for long life and minimum maintenance

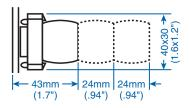
Actuators

The circular actuators have chrome plated metal bezels, and are interchangeable with different contact elements. Custom colors and finishes (black, silver satin, etc.) are available.

Contact Elements

The contact elements are double break and have self-wiping contacts. The elements are interchangeable and can be stacked without additional hardware. 1 to 6 elements (NO or NC) can be used with non-Illuminated actuators, whereas, 1 to 4 elements (NO or NC) can be used for illuminated actuators. Gold plated NO and NC contact elements for low voltage, low current switching circuits < 25 mA, are available.

Multiple Switch Contact Assembly



LED Illuminated Actuators and Pilot Lights

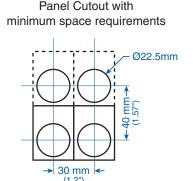
LED illuminated actuators & pilot lights are supplied with LED in bayonet cap suitable for operating at various voltages. LED bulbs with bayonet cap are constructed in the standard BA9S design.

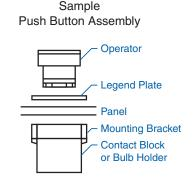
Terminals

Contact elements and pilot lights are designed to have shrouded terminals with combination flat/phillips screws.

Mounting

These \emptyset 22.5 control devices can be mounted in any position in panels of 1 to 6 mm (.039 - .236 in.) thickness. We recommend minimum fixing centers of 30 x 40mm (1.2 x 1.57 inches). However, the dimensions and configuration should be decided on the basis of the application. The actuators and the lens assemblies lock on to the holding bracket using a bayonet type of fixing which enables a simple and fast assembly. The complete assembly is locked into position on the panel by two M4 pointed screws on the bracket, tightened equally from the rear. The screws should be tightened to such an extent as to pierce through the paint on the panel from inside. These screws also ensure the grounding of the unit.





22mm Non-Illuminated Metal Operators









Certified for **NEMA Type 4X** 12 environment.

Flush Momentary with mounting bracket





Color	Cat No.
White	2AF1
Black	2AF2
Green	2AF3
Red	2AF4
Blue	2AF6
Yellow	2AF8

Booted Momentary with mounting bracket





Color	Cat No.
White	2AB1
Black	2AB2
Green	2AB3
Red	2AB4
Blue	2AB6
Yellow	2AB8

Projecting Momentary with mounting bracket






Color	Cat No.
White	2AP1
Black	2AP2
Green	2AP3
Red	2AP4
Blue	2AP6
Yellow	2AP8

Recessed Momentary with mounting bracket





Color	Cat No.
White	2AF1RH
Black	2AF2RH
Green	2AF3RH
Red	2AF4RH
Blue	2AF6RH
Yellow	2AF8RH







All above operators available with remote attachment. Standard length is 50mm (2 in.), other lengths available upon request. Contact Altech for Part Number.





Markings on Request











Altech Push Buttons are available in a variety of markings, including molded arrows. Please contact Altech for further information and part numbers.

Switch Contacts (sold separately)





- · Heavy-duty contact blocks with mounting screws. Blocks can be stacked 2 blocks across by 3 blocks deep for a total of 6 circuits.
- · Contact blocks are available with silver contacts or gold plated contacts
- · Self-wiping contacts

Panel Mount

Normally Open Silver	S1
Normally Closed Silver	S2
Normally Open Gold Plated	S3
Normally Closed Gold Plated	S4

Base Mount*

Normally Open Silver	S5
Normally Closed Silver	S6
Normally Open Gold Plated	S7
Normally Closed Gold Plated	S8

* For use with non-illuminated operators in thermoplastic or aluminum enclosures listed on pages 30 and 36-37.

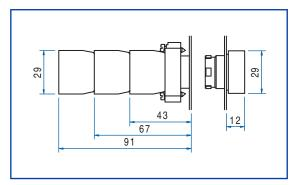
22mm Non-Illuminated Metal Operators



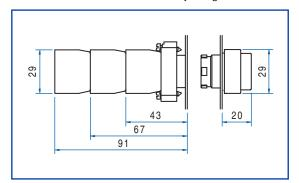
Dimensional Drawings

All dimensions shown in millimeters. To convert to inches multiply by 0.03937

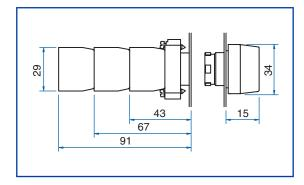
Non-Illuminated Flush



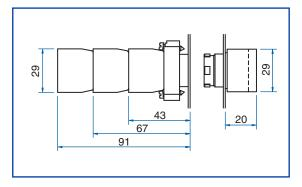
Non-Illuminated Projecting



Non-Illuminated Booted




Non-Illuminated Recessed



Exploded Assembly View

- Up to six switch contacts can be installed on any non-Illuminated operator.
- Up to four switch contacts can be installed if maintained action attachment (2PPM) is used.











Certified for **NEMA Type 4X** 12 environment.

Mushroom Momentary with mounting bracket



Color	Description	Cat No.
□ White	40mm, Head	2AM1
■ Black	40mm, Head	2AM2
Green	40mm, Head	2AM3
Red	40mm, Head	2AM4
Blue	40mm, Head	2AM6
Yellow	40mm, Head	2AM8

Mushroom Momentary Large with mounting bracket



Color	Description	Cat No.
□ White	60mm, Head	2AMJ1
■ Black	60mm, Head	2AMJ2
Green	60mm, Head	2AMJ3
Red	60mm, Head	2AMJ4
Blue	60mm, Head	2AMJ6
Yellow	60mm, Head	2AMJ8

Mushroom Push-Pull with mounting bracket



Color	Description	Cat No.
☐ White	40mm, Head	2AMPP1
■ Black	40mm, Head	2AMPP2
Green	40mm, Head	2AMPP3
Red	40mm, Head	2AMPP4
Blue	40mm, Head	2AMPP6
Yellow	40mm, Head	2AMPP8

Mushroom Push-Pull Large with mounting bracket





Color	Description	Cat No.
☐ White	60mm, Head	2AMPPJ1
■ Black	60mm, Head	2AMPPJ2
Green	60mm, Head	2AMPPJ3
Red	60mm, Head	2AMPPJ4
Blue	60mm, Head	2AMPPJ6
Yellow	60mm, Head	2AMPPJ8

Markings on Request



Altech Push Buttons are available in a variety of custom markings.

Switch Contacts (sold separately)





- · Heavy-duty contact blocks with mounting screws. Blocks can be stacked 2 blocks across by 3 blocks deep for a total of 6 circuits.
- · Contact blocks are available with silver contacts or gold plated contacts
- · Self-wiping contacts

Panel Mount

Normally Open Silver	S1
Normally Closed Silver	S2
Normally Open Gold Plated	S3
Normally Closed Gold Plated	S4

Base Mount*

Normally Open Silver	S5
Normally Closed Silver	S6
Normally Open Gold Plated	S7
Normally Closed Gold Plated	S8

* For use with non-illuminated operators in thermoplastic or aluminum enclosures listed on pages 30 and 36-37.

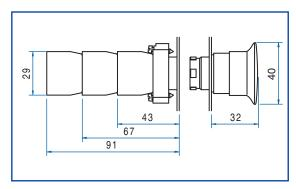


9

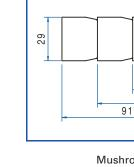
Dimensional DrawingsAll dimensions shown in millimeters.

All dimensions shown in millimeters. To convert to inches multiply by 0.03937

Mushroom Momentary



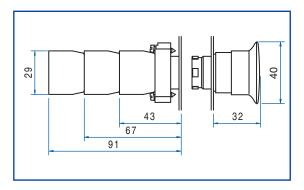
Mushroom Push-Pull

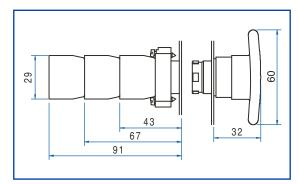


Mushroom Push-Pull Large


67

Mushroom Momentary Large





Exploded Assembly View











Certified for **NEMA Type 4X** 12 environment.

Mushroom

Push-Turn Small with mounting bracket





Color	Description	Cat No.
White	30 mm, Head	2AMLS1
Black	30 mm, Head	2AMLS2
Green	30 mm, Head	2AMLS3
Red	30 mm, Head	2AMLS4
Blue	30 mm, Head	2AMLS6
Yellow	30 mm. Head	2AMLS8

Mushroom

Push-Turn with mounting bracket





Color	Description	Cat No.
☐ White	40mm, Head	2AML1
■ Black	40mm, Head	2AML2
Green	40mm, Head	2AML3
Red	40mm, Head	2AML4
Blue	40mm, Head	2AML6
Yellow	40mm, Head	2AML8

Mushroom

Push-Turn Large with mounting bracket





C	olor	Description	Cat No.
□ V	Vhite	60mm, Head	2AMLJ1
■ B	lack	60mm, Head	2AMLJ2
■ G	ireen	60mm, Head	2AMLJ3
■ F	Red	60mm, Head	2AMLJ4
■ B	llue	60mm, Head	2AMLJ6
□ Y	ellow	60mm, Head	2AMLJ8

Mushroom

with Key Release with mounting bracket





All keys are "keyed alike". Different keys are available on request.

Color	Description	Cat No.
White	40mm, Head	2AMLKB1
Black	40mm, Head	2AMLKB2
Green	40mm, Head	2AMLKB3
Red	40mm, Head	2AMLKB4
Blue	40mm, Head	2AMLKB6
Yellow	40mm, Head	2AMLKB8

Replacement Key

2KY455

Markings on Request



Altech Push Buttons are available in a variety of custom markings.

Switch Contacts (sold separately)





- · Heavy-duty contact blocks with mounting screws. Blocks can be stacked 2 blocks across by 3 blocks deep for a total of 6 circuits.
- · Contact blocks are available with silver contacts or gold plated contacts
- · Self-wiping contacts

Panel Mount

Normally Open Silver S1 Normally Closed Silver S2 Normally Open Gold Plated S3 Normally Closed Gold Plated **S4**

Base Mount*

Normally Open Silver **S**5 Normally Closed Silver **S6** Normally Open Gold Plated **S7** Normally Closed Gold Plated **S8**

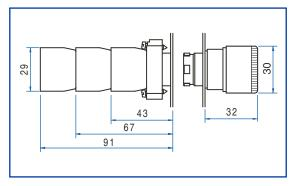
* For use with non-illuminated operators in thermoplastic or aluminum enclosures listed on pages 30 and 36-37.



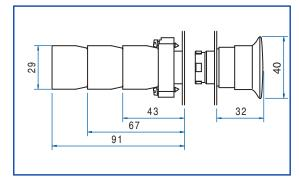
Dimensional Drawings

All dimensions shown in millimeters. To convert to inches multiply by 0.03937

Mushroom Push-Turn Small

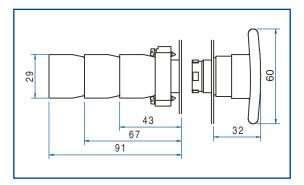


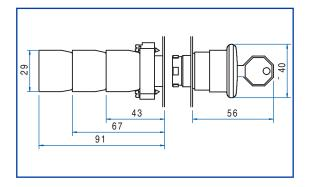
Mushroom Push-Turn Large




Mushroom Push-Turn

Mushroom with Key Release





Exploded Assembly View











Certified for **NEMA Type 4X** 12 environment.

Mushroom Illuminated Momentary

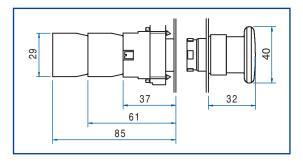


with LED bulb, bulb holder and mounting bracket

Dimensional Drawings

All dimensions shown in millimeters. To convert to inches multiply by 0.03937

Illuminated Mushroom Momentary



Switch Contacts (sold separately)





- Heavy-duty contact blocks with mounting screws.
 Blocks can be stacked 2 blocks across by 3 blocks deep for a total of 6 circuits.
- Contact blocks are available with silver contacts or gold plated contacts
- Self-wiping contacts

Panel Mount

Normally Open Silver	S1
Normally Closed Silver	S2
Normally Open Gold Plated	S3
Normally Closed Gold Plated	S4

Base Mount*

Normally Open Silver	S5
Normally Closed Silver	S6
Normally Open Gold Plated	S7
Normally Closed Gold Plated	S8

* For use with non-illuminated operators in thermoplastic or aluminum enclosures listed on pages 30 and 36-37.

Color	Description	Cat No.
12V AC/D	C	
White	40mm Head, 12VAC/DC	2ALM1LB-012
Green	40mm Head, 12VAC/DC	2ALM3LB-012
Red	40mm Head, 12VAC/DC	2ALM4LB-012
Amber	40mm Head, 12VAC/DC	2ALM5LB-012
Blue	40mm Head, 12VAC/DC	2ALM6LB-012
Clear	40mm Head, 12VAC/DC	2ALM7LB-012
Yellow	40mm Head, 12VAC/DC	2ALM8LB-012
24V AC/D	C	
White	40mm Head, 24VAC/DC	2ALM1LB-024
Green	40mm Head, 24VAC/DC	2ALM3LB-024
Red	40mm Head, 24VAC/DC	2ALM4LB-024
Amber	40mm Head, 24VAC/DC	2ALM5LB-024
Blue	40mm Head, 24VAC/DC	2ALM6LB-024
Clear	40mm Head, 24VAC/DC	2ALM7LB-024
Yellow	40mm Head, 24VAC/DC	2ALM8LB-024
48V AC/D	•	
White	40mm Head, 48VAC/DC	2ALM1LB-048
Green	40mm Head, 48VAC/DC	2ALM3LB-048
Red	40mm Head, 48VAC/DC	2ALM4LB-048
Amber	40mm Head, 48VAC/DC	2ALM5LB-048
Blue	40mm Head, 48VAC/DC	2ALM6LB-048
Clear	40mm Head, 48VAC/DC	2ALM7LB-048
Yellow	40mm Head, 48VAC/DC	2ALM8LB-048
	10111111110000, 101710720	L/ (LIVIOLD O 10
110V AC* White	40mm Head, 110VAC*	2ALM1LB-110
Green	40mm Head, 110VAC*	2ALM3LB-110
Red	40mm Head, 110VAC*	2ALM4LB-110
Amber	40mm Head, 110VAC*	2ALM5LB-110
Blue	40mm Head, 110VAC*	2ALM6LB-110
Clear	40mm Head, 110VAC*	2ALM7LB-110
Yellow		
Yellow	40mm Head, 110VAC*	2ALM8LB-110
230V AC*		
White	40mm Head, 230VAC*	2ALM1LB-230
Green	40mm Head, 230VAC*	2ALM3LB-230
Red	40mm Head, 230VAC*	2ALM4LB-230
Amber	40mm Head, 230VAC*	2ALM5LB-230
Blue	40mm Head, 230VAC*	2ALM6LB-230
Clear	40mm Head, 230VAC*	2ALM7LB-230
Yellow	40mm Head, 230VAC*	2ALM8LB-230
*110V DC and	230V DC version is available on re	quest.

Exploded Assembly View

• Up to four switch contacts can be installed with any illuminated operators.













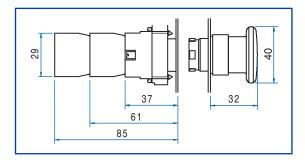
Certified for **NEMA Type 4X** 12 environment.



Dimensional DrawingsAll dimensions shown in millimeters.

To convert to inches multiply by 0.03937

Illuminated Mushroom Push-Pull



Switch Contacts (sold separately)





- Heavy-duty contact blocks with mounting screws. Blocks can be stacked 2 blocks across by 3 blocks deep for a total of 6 circuits.
- · Contact blocks are available with silver contacts or gold plated contacts
- · Self-wiping contacts

Panel Mount

Normally Open Silver	S1
Normally Closed Silver	S2
Normally Open Gold Plated	S3
Normally Closed Gold Plated	S4

Base Mount*

Normally Open Silver	S5
Normally Closed Silver	S6
Normally Open Gold Plated	S7
Normally Closed Gold Plated	S8

^{*} For use with non-illuminated operators in thermoplastic or aluminum enclosures listed on pages 30 and 36-37.

Color	Description	Cat No.
12V AC/DC		
White	40mm Head, 12VAC/DC	2ALMPP1LB-012
Green	40mm Head, 12VAC/DC	2ALMPP3LB-012
Red	40mm Head, 12VAC/DC	2ALMPP4LB-012
Amber	40mm Head, 12VAC/DC	2ALMPP5LB-012
Blue	40mm Head, 12VAC/DC	2ALMPP6LB-012
Clear	40mm Head, 12VAC/DC	2ALMPP7LB-012
Yellow	40mm Head, 12VAC/DC	2ALMPP8LB-012
24V AC/DO		
White	40mm Head, 24VAC/DC	2ALMPP1LB-024
Green	40mm Head, 24VAC/DC	2ALMPP3LB-024
Red	40mm Head, 24VAC/DC	2ALMPP4LB-024
Amber	40mm Head, 24VAC/DC	2ALMPP5LB-024
Blue	40mm Head, 24VAC/DC	2ALMPP6LB-024
Clear	40mm Head, 24VAC/DC	2ALMPP7LB-024
Yellow	40mm Head, 24VAC/DC	2ALMPP8LB-024
48V AC/DO	2	
White	40mm Head, 48VAC/DC	2ALMPP1LB-048
Green	40mm Head, 48VAC/DC	2ALMPP3LB-048
Red	40mm Head, 48VAC/DC	2ALMPP4LB-048
Amber	40mm Head, 48VAC/DC	2ALMPP5LB-048
Blue	40mm Head, 48VAC/DC	2ALMPP6LB-048
Clear	40mm Head, 48VAC/DC	2ALMPP7LB-048
Yellow	40mm Head, 48VAC/DC	2ALMPP8LB-048
110V AC*		
White	40mm Head, 110VAC*	2ALMPP1LB-110
Green	40mm Head, 110VAC*	2ALMPP3LB-110
Red	40mm Head, 110VAC*	2ALMPP4LB-110
Amber	40mm Head, 110VAC*	2ALMPP5LB-110
Blue	40mm Head, 110VAC*	2ALMPP6LB-110
Clear	40mm Head, 110VAC*	2ALMPP7LB-110
Yellow	40mm Head, 110VAC*	2ALMPP8LB-110
230V AC*		
White	40mm Head, 230VAC*	2ALMPP1LB-230
Green	40mm Head, 230VAC*	2ALMPP3LB-230
Red	40mm Head, 230VAC*	2ALMPP4LB-230
Amber	40mm Head, 230VAC*	2ALMPP5LB-230
Blue	40mm Head, 230VAC*	2ALMPP6LB-230
Clear	40mm Head, 230VAC*	2ALMPP7LB-230
Yellow	40mm Head, 230VAC*	2ALMPP8LB-230
*110V DC and 2	230V DC version is available on re	auest

^{*110}V DC and 230V DC version is available on request.

Exploded Assembly View

· Up to four switch contacts can be installed with any illuminated operators.



22mm Twin Touch Metal Non-Illuminated Operators





Twin Touch/ Not Marked with mounting bracket



Color	Description	Cat No.
GREEN-RED	Flush	2ATF3-F4
YELLOW-BLACK	Flush	2ATF8-F2
BLACK-WHITE	Flush	2ATF2-F1
GREEN-RED	Green Flush, Red Projecting	2ATF3-P4
YELLOW-BLACK	Yellow Flush, Black Projecting	2ATF8-P2
WHITE-BLACK	White Flush, Black Projecting	2ATF1-P2

Arrows marking available upon request.

Tν	/in	То	uch
I-O	Ma	ırke	ed
with	moui	nting	bracket



Arrows marking available upon request.

GREEN-RED Flush 2ATF3-F4-IO YELLOW-BLACK Flush 2ATF8-F2-IO **BLACK-WHITE*** Flush 2ATF2-F1-IO **GREEN-RED** Green Flush, Red Projecting 2ATF3-P4-IO YELLOW-BLACK Yellow Flush, Black Projecting 2ATF8-P2-IO WHITE-BLACK* White Flush, Black Projecting 2ATF1-P2-IO *Comply with vision impaired requirements.

Description

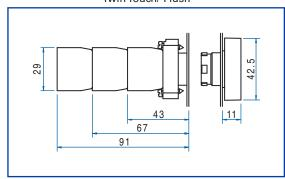
Cat No.

Color

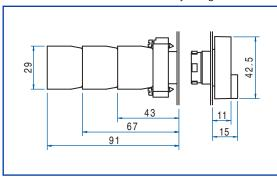
Dimensional Drawings


All dimensions shown in millimeters. To convert to inches multiply by 0.03937

Twin Touch/ Flush



Twin Touch/ Flush/ Projecting





separately. Preassembled push buttons are available on request.

Switch Contacts (sold separately)





- · Heavy-duty contact blocks with mounting screws. Blocks can be stacked 2 blocks across by 3 blocks deep for a total of 6 circuits.
- · Contact blocks are available with silver contacts or gold plated contacts
- Self-wiping contacts

	Panel Mount	Base Mount*
	Cat No.	Cat No.
Normally Open Silver	S1	S5
Normally Closed Silver	S2	S6
Normally Open Gold plated	S3	S7
Normally Closed Gold plated	S4	S8

^{*}For use with non-illuminated operators in thermoplastic or aluminum enclosures listed on pages 30 and 36-37.

22mm Twin Touch Metal LED Illuminated Operators







Illuminated Center Twin Touch/ **Not Marked** with LED bulb, bulb holder and mounting bracket

Arrows marking available upon request. Other lense colors available upon request.

Illuminated Center

Twin Touch/

I-O Marked

Color	Description	Cat No.
GREEN-RED	, Flush, Illuminated Cei	
Amber	12VAC/DC	2ATL5LB F3F4-012
Amber	24VAC/DC	2ATL5LB F3F4-024
Amber	48VAC/DC	2ATL5LB F3F4-048
Amber	110VAC**	2ATL5LB F3F4-110
Amber	230VAC**	2ATL5LB F3F4-230
GREEN-RED	, Green Flush/ Red Pro	jecting, Illuminated center
Amber	12VAC/DC	2ATL5LB F3P4-012
Amber	24VAC/DC	2ATL5LB F3P4-024
Amber	48VAC/DC	2ATL5LB F3P4-048
Amber	110VAC**	2ATL5LB F3P4-110
Amber	230VAC**	2ATL5LB F3P4-230

	Color	Description	Cat No.
	GREEN-RED, FI	ush, Illuminated Center	
	Amber	12VAC/DC	2ATL5LB F3F4-IO-012
	Amber	24VAC/DC	2ATL5LB F3F4-IO-024
	Amber	48VAC/DC	2ATL5LB F3F4-IO-048
. #	Amber	110VAC**	2ATL5LB F3F4-IO-110
	Amber	230VAC**	2ATL5LB F3F4-IO-230
	GREEN-RED, GI	reen Flush/ Red Projectii	ng, Illuminated Center
	Amber	12VAC/DC	2ATL5LB F3P4-IO-012
	Amber	24VAC/DC	2ATL5LB F3P4-IO-024
	Amber	48VAC/DC	2ATL5LB F3P4-IO-048
	Amber	110VAC**	2ATL5LB F3P4-IO-110
1	Amber	230VAC**	2ATL5LB F3P4-IO-230
L	WHITE-BLACK*,	, Flush, Illuminated Cent	er
	Amber	12VAC/DC	2ATL5LB F2F1-IO-012
	Amber	24VAC/DC	2ATL5LB F2F1-IO-024
	Amber	48VAC/DC	2ATL5LB F2F1-IO-048
	Amber	110VAC**	2ATL5LB F2F1-IO-110
	Amber	230VAC**	2ATL5LB F2F1-IO-230

Comply with vision impaired requirements.

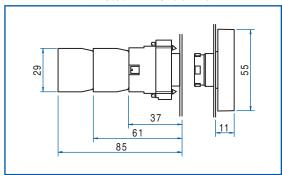
Arrows marking available upon request. Other lense colors available upon request.

Dimensional Drawings

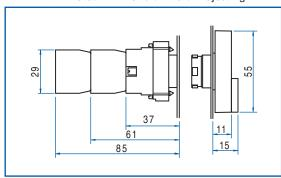
with LED bulb, bulb holder and mounting bracket


All dimensions shown in millimeters. To convert to inches multiply by 0.03937

Illuminated Twin Touch/ Flush



Illuminated Twin Touch/ Flush/ Projecting





Switch contacts and operators are sold separately. Preassembled push buttons are

Switch





	Panel Mount Cat No.	Base Mount* Cat No.	
Normally Open Silver	S 1	S5	
Normally Closed Silver	S2	S6	
Normally Open Gold plated	S3	S7	
Normally Closed Gold plated	S4	S8	

For use with non-illuminated operators in thermoplastic or aluminum enclosures listed on pages 30 and 36-37.

^{** 110}V DC and 230V DC version is available on request.

22mm Non-Illuminated Metal Selector Switch Operators









Certified for **NEMA Type 4X** 12 environment.

Key Selector with mounting bracket



Other key combinations and colors are available on request.

All keys are "keyed alike". Different keys are available on request.

	Color		Description	Key Removal	Cat No.
	Black	V	Maintained	Left/Right	2AK2-01
	Black	\checkmark	Maintained	Left	2AK2-02
П	Black	V	Maintained	Right	2AK2-03
	Black	\$	Spring Return	Left	2AK2-04
	Black	ψ	Maintained	Left/Right	2AK2-05
	Black	$\mathring{\mathbb{V}}$	Maintained	All	2AK2-06
	Black	$\stackrel{\circ}{\mathbb{V}}$	Maintained	Center	2AK2-07
	Black	₩,	Spring Return	Center	2AK2-08
	Black	❖	Spring Return	Center	2AK2-09
	Black	❖	Spring Return	Center	2AK2-10
	Black	ψ	Maintained	Left	2AK2-11
	Replace	emen	ıt Key		2KY455

Selectorwith mounting bracket





Other colors are available on request.

Color		Description	Cat No.
Black	V	Maintained	2AS2-1
Black	~ ∞	Spring Return	2AS2-2
Black	ŵ	Maintained	2AS2-3
Black	₩,	Spring Return	2AS2-4
Black	₩	Spring Return	2AS2-5
Black	Ŷ	Spring Return	2AS2-6

Extended Selector





Other colors are available on request.

C	olor	Description	Cat No.
■ Bla	ack 💙	Maintained	2AS2E-1
■ Bla	ack 💝	Spring Return	2AS2E-2
■ Bla	ack 🖞	Maintained	2AS2E-3
■ Bla	ack 쁓	Spring Return	2AS2E-4
■ Bla	ack 🍄	Spring Return	2AS2E-5
■ Bla	ack 🔑	Spring Return	2AS2E-6





Markings on Request









Altech Push Buttons are available in a variety of markings, including molded arrows. Please contact Altech for further information and part numbers.

Switch Contacts (sold separately)





- Heavy-duty contact blocks with mounting screws. Blocks can be stacked 2 blocks across by 3 blocks deep for a total of 6 circuits.
- Contact blocks are available with silver contacts or gold plated contacts
- · Self-wiping contacts

Panel Mount

Normally Open Silver	S1
Normally Closed Silver	S2
Normally Open Gold Plated	S3
Normally Closed Gold Plated	S 4

Base Mount*

Normally Open Silver	S5
Normally Closed Silver	S6
Normally Open Gold Plated	S7
Normally Closed Gold Plated	S8

* For use with non-illuminated operators in thermoplastic or aluminum enclosures listed on pages 30 and 36-37.

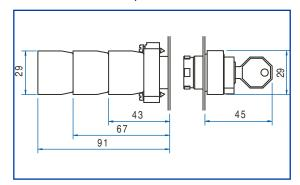
22mm Non-Illuminated Metal Selector Switch Operators Altech



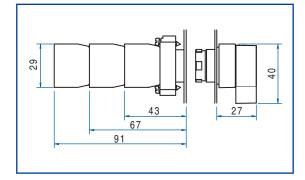
Dimensional Drawings

All dimensions shown in millimeters. To convert to inches multiply by 0.03937

Key Selector



Extended Selector

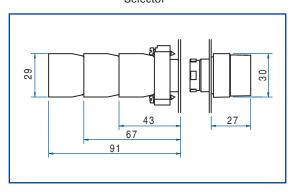


3 POSITION SELECTOR SWITCH **CONTACT BLOCK GUIDE**


®	①	Ø	CONTACTOR BLOCK GUIDE
×	0	0	1 NO (left)
0	×	0	2 NC in series (side × side)
0	0	×	1 NO (right)
×	×	0	1 NC (right)
0	×	×	1 NC (left)
×	0	×	2 NO in parallel (side × side)

(Left or right as seen from front of operator)

Selector



Exploded Assembly View



22mm LED Illuminated Metal Selector Switch Operators









Certified for **NEMA Type 4X** 12 environment.

Selector

with bulb holder, LED bulb and mounting bracket





Other combinations and colors available upon request. Please contact Altech for further information and part numbers.

XXX = Voltage Codes

012	=	12VAC/DC
024	=	24VAC/DC
048	=	48VAC/DC
110	=	110VAC/DC
230	=	230VAC
230D	=	230VDC





Push button assemblies are available in a variety of custom configurations.





Replacement bulbs available. See page 39.

Color 2 Position		Function	Cat No.
White	~	Maintained	2ASL1LB-1-XXX
Green	~	Maintained	2ASL3LB-1-XXX
Red	V	Maintained	2ASL4LB-1-XXX
Amber	9,0	Maintained	2ASL5LB-1-XXX
Blue	V	Maintained	2ASL6LB-1-XXX
Clear	٩٥	Maintained	2ASL7LB-1-XXX
Yelllow	v°	Maintained	2ASL8LB-1-XXX
2 Position			
White	\$	Spring Return	2ASL1LB-2-XXX
Green	\$	Spring Return	2ASL3LB-2-XXX
Red	\$	Spring Return	2ASL4LB-2-XXX
Amber	\$	Spring Return	2ASL5LB-2-XXX
Blue	\$	Spring Return	2ASL6LB-2-XXX
Clear	\$	Spring Return	2ASL7LB-2-XXX
Yelllow	\$	Spring Return	2ASL8LB-2-XXX
3 Position			
White	ŵ	Maintained	2ASL1LB-3-XXX
Green	Ŷ	Maintained	2ASL3LB-3-XXX
Red	Ŵ	Maintained	2ASL4LB-3-XXX
Amber	Ŷ	Maintained	2ASL5LB-3-XXX
Blue	Ŵ	Maintained	2ASL6LB-3-XXX
Clear	Ŷ	Maintained	2ASL7LB-3-XXX
Yelllow	Ŷ	Maintained	2ASL8LB-3-XXX
		return from left an	
White	₩	Spring Return	2ASL1LB-4-XXX
Green	oo∳o	Spring Return	2ASL3LB-4-XXX
Red	₩.	Spring Return	2ASL4LB-4-XXX
Amber	oo∳o	Spring Return	2ASL5LB-4-XXX
Blue	₩	Spring Return	2ASL6LB-4-XXX
Clear	or∯o	Spring Return	2ASL7LB-4-XXX
Yelllow	₩	Spring Return	2ASL8LB-4-XXX
		return from right	
White	₩,	Spring Return	2ASL1LB-5-XXX
Green	ૐ	Spring Return	2ASL3LB-5-XXX
Red	Å,	Spring Return	2ASL4LB-5-XXX
Amber	À	Spring Return	2ASL5LB-5-XXX
Blue	Å,	Spring Return	2ASL6LB-5-XXX
Clear	ૐ	Spring Return	2ASL7LB-5-XXX
Yelllow	Ŷ	Spring Return	2ASL8LB-5-XXX
3 Position,	spring	return from left	
White	\$\psi_{\psi}	Spring Return	2ASL1LB-6-XXX
Green	Q 150	Spring Return	2ASL3LB-6-XXX
Red	~ ~ ~ ~ ~ ~ ~ ~ ~ ~ ~ ~ ~ ~ ~ ~ ~ ~ ~	Spring Return	2ASL4LB-6-XXX
	v		

Spring Return

Spring Return

Spring Return

Spring Return

2ASL5LB-6-XXX

2ASL6LB-6-XXX

2ASL7LB-6-XXX

2ASL8LB-6-XXX

Amber

Blue

Clear

Yelllow

22mm LED Illuminated Metal Selector Switch Operators Altech



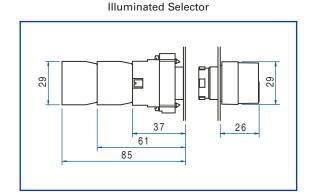
Dimensional Drawings

All dimensions shown in millimeters. To convert to inches multiply by 0.03937

3 POSITION SELECTOR SWITCH CONTACT BLOCK GUIDE

(S)	①	Ø	CONTACTOR BLOCK GUIDE
×	0	0	1 NO (left)
0	×	0	2 NC in series (side × side)
0	0	×	1 NO (right)
×	×	0	1 NC (right)
0	×	×	1 NC (left)
×	0	×	2 NO in parallel (side x side)

(Left or right as seen from front of operator)



Switch Contacts (sold separately)





- Heavy-duty contact blocks with mounting screws. Blocks can be stacked 2 blocks across by 3 blocks deep for a total of 6 circuits.
- · Contact blocks are available with silver contacts or gold plated contacts
- Self-wiping contacts

Panel Mount


Normally Open Silver	S1
Normally Closed Silver	S2
Normally Open Gold Plated	S3
Normally Closed Gold Plated	S4

Base Mount*

Normally Open Silver	S5
Normally Closed Silver	S6
Normally Open Gold Plated	S7
Normally Closed Gold Plated	S8

^{*} For use with non-illuminated operators in thermoplastic or aluminum enclosures listed on pages 30 and 36-37.

Exploded Assembly View



22mm LED Illuminated Metal Projecting Operators









Certified for **NEMA Type 4X** 12 environment.

Projecting Momentary

withbulb, bulb holder and mounting bracket





SAMPLE ASSEMBLY



Replacement bulbs available. See page 39.

	Color	Voltage	Cat No.
	12V AC/DC White	12V AC/DC	2ALP1LB-012
	Green	12V AC/DC 12V AC/DC	2ALP3LB-012
	Red	12V AC/DC	2ALP4LB-012
_ = "	Amber	12V AC/DC	2ALP5LB-012
	Blue	12V AC/DC	2ALP6LB-012
	Clear	12V AC/DC	2ALP7LB-012
	Yelllow	12V AC/DC	2ALP8LB-012
	24V AC/DC		
	White	24V AC/DC	2ALP1LB-024
	Green	24V AC/DC	2ALP3LB-024
	Red	24V AC/DC	2ALP4LB-024
	Amber	24V AC/DC	2ALP5LB-024
	Blue	24V AC/DC	2ALP6LB-024
	Clear	24V AC/DC	2ALP7LB-024
	Yelllow	24V AC/DC	2ALP8LB-024
	48V AC/DC		
	White	48V AC/DC	2ALP1LB-048
	Green	48V AC/DC	2ALP3LB-048
	Red	48V AC/DC	2ALP4LB-048
	Amber	48V AC/DC	2ALP5LB-048
	Blue	48V AC/DC	2ALP6LB-048
	Clear	48V AC/DC	2ALP7LB-048
	Yelllow	48V AC/DC	2ALP8LB-048
	110V AC		
	White	110V AC	2ALP1LB-110
	Green	110V AC	2ALP3LB-110
	Red	110V AC	2ALP4LB-110
	Amber	110V AC	2ALP5LB-110
	Blue	110V AC 110V AC	2ALP6LB-110
	Clear Yelllow	110V AC	2ALP7LB-110 2ALP8LB-110
		1101710	ZALI OLD TIO
	110V DC	1101/00	041 D41 D 440D
	White	110V DC 110V DC	2ALP1LB-110D
	Green Red	110V DC	2ALP3LB-110D 2ALP4LB-110D
	Amber	110V DC	2ALP5LB-110D
	Blue	110V DC	2ALP6LB-110D
	Clear	110V DC	2ALP7LB-110D
	Yelllow	110V DC	2ALP8LB-110D
	230V AC		
П	White	230V AC	2ALP1LB-230
	Green	230V AC	2ALP3LB-230
	Red	230V AC	2ALP4LB-230
	Amber	230V AC	2ALP5LB-230
	Blue	230V AC	2ALP6LB-230
	Clear	230V AC	2ALP7LB-230
	Yelllow	230V AC	2ALP8LB-230
	230V DC		
	White	230V DC	2ALP1LB-230D
	Green	230V DC	2ALP3LB-230D
	Red	230V DC	2ALP4LB-230D
	Amber	230V DC	2ALP5LB-230D
	Blue	230V DC	2ALP6LB-230D
	Clear Yelllow	230V DC 230V DC	2ALP7LB-230D 2ALP8LB-230D
	TOMOVV	200 1 00	LILLI OLD LOOD

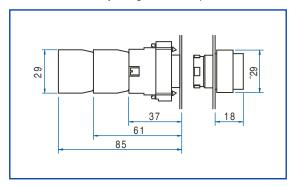


22mm LED Illuminated Metal Projecting Operators

Dimensional DrawingsAll dimensions shown in millimeters.

All dimensions shown in millimeters. To convert to inches multiply by 0.03937

Projecting Momentary



Switch Contacts (sold separately)





- Heavy-duty contact blocks with mounting screws. Blocks can be stacked 2 blocks across by 3 blocks deep for a total of 6 circuits.
- Contact blocks are available with silver contacts or gold plated contacts
- Self-wiping contacts

Panel Mount

Normally Open Silver	S1
Normally Closed Silver	S2
Normally Open Gold Plated	S3
Normally Closed Gold Plated	S4

Base Mount*

Normally Open Silver	S5
Normally Closed Silver	S6
Normally Open Gold Plated	S7
Normally Closed Gold Plated	S8

^{*} For use with non-illuminated operators in thermoplastic or aluminum enclosures listed on pages 30 and 36-37.

Exploded Assembly View

Up to four switch contacts can be installed with any Illuminated operator.
 Switch contacts and operators are sold separately. Preassembled push buttons are available on request.

22mm LED Illuminated Metal Flush Operators









Certified for **NEMA Type 4X** 12 environment.

Flush **Momentary**

with bulb, bulb holder and mounting bracket



SAMPLE ASSEMBLY



For installation of a metal operator in the plastic enclosure a Cat No. ADW washer is required.



Replacement bulbs available. See page 39.

	Color 12V AC/DC	Voltage	Cat No.
	White	12V AC/DC	2ALF1LB-012
	Green	12V AC/DC	2ALF3LB-012
	Red	12V AC/DC	2ALF4LB-012
	Amber	12V AC/DC	2ALF5LB-012
	Blue	12V AC/DC	2ALF6LB-012
	Clear	12V AC/DC	2ALF7LB-012
	Yelllow	12V AC/DC	2ALF8LB-012
	24V AC/DC		
	White	24V AC/DC	2ALF1LB-024
	Green	24V AC/DC	2ALF3LB-024
	Red	24V AC/DC	2ALF4LB-024
	Amber	24V AC/DC	2ALF5LB-024
	Blue	24V AC/DC	2ALF6LB-024
	Clear	24V AC/DC	2ALF7LB-024
	Yelllow	24V AC/DC	2ALF8LB-024
		211710/20	2,12,025,021
	48V AC/DC	40\/ AC/DC	0AL E4L D 040
	White	48V AC/DC 48V AC/DC	2ALF1LB-048 2ALF3LB-048
	Green Red	48V AC/DC	2ALF3LB-048
	Amber	48V AC/DC	2ALF4LB-048
	Blue	48V AC/DC	2ALF6LB-048
	Clear	48V AC/DC	2ALF7LB-048
	Yelllow	48V AC/DC	2ALF8LB-048
		40 V 110/DO	Z/ILI OLD 040
	110V AC	440)/ 40	041 541 0 440
	White	110V AC	2ALF1LB-110
	Green	110V AC	2ALF3LB-110
	Red	110V AC 110V AC	2ALF4LB-110 2ALF5LB-110
_	Amber Blue	110V AC	2ALF6LB-110
	Clear	110V AC	2ALF7LB-110
	Yelllow	110V AC	2ALF8LB-110
			_/(=/ 0 // 0
	110V DC	110V DC	0ALE4LD 440D
	White	110V DC	2ALF1LB-110D
-	Green Red	110V DC 110V DC	2ALF3LB-110D 2ALF4LB-110D
	Amber	110V DC	2ALF4LB-110D 2ALF5LB-110D
_	Blue	110V DC	2ALF6LB-110D
	Clear	110V DC	2ALF7LB-110D
	Yelllow	110V DC	2ALF8LB-110D
		1107 50	ZALI OLD TIOD
	230V AC	230V AC	2ALF1LB-230
	White Green	230V AC 230V AC	2ALF3LB-230
	Red	230V AC	2ALF4LB-230
	Amber	230V AC	2ALF5LB-230
	Blue	230V AC	2ALF6LB-230
	Clear	230V AC	2ALF7LB-230
	Yelllow	230V AC	2ALF8LB-230
_			
	230V DC White	230V DC	2ALF1LB-230D
	Green	230V DC	2ALF3LB-230D
	Red	230V DC	2ALF4LB-230D
	Amber	230V DC	2ALF5LB-230D
	Blue	230V DC	2ALF6LB-230D
	Clear	230V DC	2ALF7LB-230D
	Yelllow	230V DC	2ALF8LB-230D

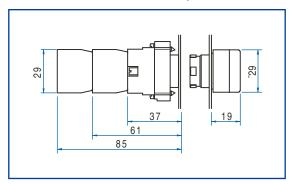


22mm LED Illuminated Metal Flush Operators

Dimensional Drawings

All dimensions shown in millimeters. To convert to inches multiply by 0.03937

Flush Momentary



Switch Contacts (sold separately)





- Heavy-duty contact blocks with mounting screws. Blocks can be stacked 2 blocks across by 3 blocks deep for a total of 6 circuits.
- Contact blocks are available with silver contacts or gold plated contacts
- Self-wiping contacts

Panel Mount

Normally Open Silver	S 1
Normally Closed Silver	S2
Normally Open Gold Plated	S3
Normally Closed Gold Plated	S4

Base Mount*

Normally Open Silver	S5
Normally Closed Silver	S6
Normally Open Gold Plated	S7
Normally Closed Gold Plated	S8

^{*} For use with non-illuminated operators in thermoplastic or aluminum enclosures listed on pages 30 and 36-37.

Exploded Assembly View

Up to four switch contacts can be installed with any Illuminated operator.
 Switch contacts and operators are sold separately. Preassembled push buttons are available on request.

22mm LED Metal Pilot Lights








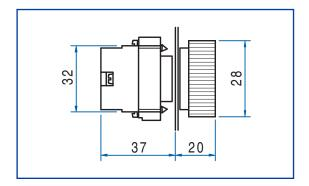


Certified for **NEMA Type 4X** 12 environment.

Pilot Light

with bulb, bulb holder and mounting bracket







Replacement bulbs available. See page 39.

Color 12V AC/DC	Voltage	Cat No.
White	12V AC/DC	2PLB1LB-012
Green	12V AC/DC	2PLB3LB-012
Red	12V AC/DC	2PLB4LB-012
Amber	12V AC/DC	2PLB5LB-012
Blue	12V AC/DC	2PLB6LB-012
Clear	12V AC/DC	2PLB7LB-012
Yelllow	12V AC/DC	2PLB8LB-012
24V AC/DC		
White	24V AC/DC	2PLB1LB-024
Green	24V AC/DC	2PLB3LB-024
Red	24V AC/DC	2PLB4LB-024
Amber	24V AC/DC	2PLB5LB-024
Blue	24V AC/DC	2PLB6LB-024
Clear	24V AC/DC	2PLB7LB-024
Yelllow	24V AC/DC	2PLB8LB-024
48V AC/DC		
White	48V AC/DC	2PLB1LB-048
Green	48V AC/DC	2PLB3LB-048
Red	48V AC/DC	2PLB4LB-048
 Amber	48V AC/DC	2PLB5LB-048
Blue	48V AC/DC	2PLB6LB-048
Clear	48V AC/DC	2PLB7LB-048
Yelllow	48V AC/DC	2PLB8LB-048
110V AC		
White	110V AC	2PLB1LB-110
Green	110V AC	2PLB3LB-110
Red	110V AC	2PLB4LB-110
Amber	110V AC	2PLB5LB-110
Blue	110V AC	2PLB6LB-110
Clear	110V AC	2PLB7LB-110
Yelllow	110V AC	2PLB8LB-110
110V DC		
White	110V DC	2PLB1LB-110D
Green	110V DC	2PLB3LB-110D
Red	110V DC	2PLB4LB-110D
Amber	110V DC	2PLB5LB-110D
Blue	110V DC	2PLB6LB-110D
Clear	110V DC	2PLB7LB-110D
Yelllow	110V DC	2PLB8LB-110D
230V AC		
White	230V AC	2PLB1LB-230
Green	230V AC	2PLB3LB-230
Red	230V AC	2PLB4LB-230
Amber	230V AC	2PLB5LB-230
Blue	230V AC	2PLB6LB-230
Clear	230V AC	2PLB7LB-230
Yelllow	230V AC	2PLB8LB-230
 230V DC	2001/ 20	0DI D4I D 000D
White	230V DC	2PLB1LB-230D
Green	230V DC	2PLB3LB-230D
Red	230V DC	2PLB4LB-230D
Amber	230V DC	2PLB5LB-230D
Blue	230V DC	2PLB6LB-230D
Clear	230V DC	2PLB7LB-230D
Yelllow	230V DC	2PLB8LB-230D

22mm Specifications



Electrical and Mechanical Characteristics

Standard conformity: IEC 60947-5-1 Approvals: VDE0660

CSA - C22.2 No. 14-95

UL508

IEC 947 - 5 (1) 1990, IS 13947

ASTA UK certified as per IEC 947 - 5 - (1) 1990

Degree of protection: IP 65 as per IEC 529

NEMA Type 4X, 12 as per UL50

Temperature Range: - 25°C to + 70°C (-13°F to +158°F)

Contact Block

Rated voltage: 600V AC /DC
Rated current: 10A AC / 2.5A DC

Contact operation: self-wiping, slow break NO or NC

UL508 rating (pilot duty):

CSA - C22.2 No. 14-95: A600: 10A; 600V AC Q600: 2.5A; 600V DC

Make and break capacity

Terminal capacity:

IEC 947 - 5 - (1) 1990: AC 15 4A, 415V AC DC 13 0.5A, 110V DC

minimum 20 AWG (0.5 mm²)

maximum 2x16 AWG (2 x 1.5 mm²) or 14 AWG (2.5 mm²)

Terminal marking: 1-2 for NC, 3-4 for NO

Short circuit protection: 10A cartridge fuse HRC type, rated for resistive loads

Mechanical life: 1 million operations

Modules for Pilot Lights & Illuminated Switches with LED Bulbs

Current consumption (applicable to all colors)

24 VAC/DC, 100 VAC & 240 VAC: max. 20 mA 110 VDC: max. 15 mA 220 VDC: max. 10 mA

Service life (at nominal voltage and at

ambient temperature of 25°C): 100,000 hours

Voltage limits (nominal voltage): <20% of rated voltage>
Short circuit protection: on specific request

Terminal capacity: min. 1 x 0.5 mm² (20 AWG), max. 2 x 1.5 mm² (2x16 AWG)

or 1 x 2.5 mm² (1x14 AWG)

Torque Specifications

Mounting bracket screws	1.2 Nm (10.8 lbs. in.)
Contact block to bracket screws	0.5 Nm (4.5 lbs. in.)
Terminal screws (wiring)	0.8 Nm (7.2 lbs. in.)

Economy Non-Illuminated Plastic Push Buttons



Momentary







Maintained







Momentary ☐ White Flush, 1NO Contact 3PSF110 Black Flush, 1NO Contact 3PSF210 Green Flush, 1NO Contact 3PSF310 3PSF410 Red Flush, 1NO Contact Blue Flush, 1NO Contact 3PSF610 Yellow Flush, 1NO Contact 3PSF810 ■ White Flush, 1NC Contact 3PSF101 Black Flush, 1NC Contact 3PSF201 Green Flush, 1NC Contact 3PSF301 Red Flush, 1NC Contact 3PSF401 Blue 3PSF601 Flush, 1NC Contact Yellow Flush, 1NC Contact 3PSF801 ☐ White Flush. 1NO + 1NC Contact 3PSF111 Black Flush, 1NO + 1NC Contact 3PSF211 Green 3PSF311 Flush, 1NO + 1NC Contact Red Flush, 1NO + 1NC Contact 3PSF411 Blue Flush, 1NO + 1NC Contact 3PSF611 Yellow Flush, 1NO + 1NC Contact 3PSF811 ■ White Flush, 2NO Contact 3PSF120 Black Flush, 2NO Contact 3PSF220 Green Flush, 2NO Contact 3PSF320 Red Flush, 2NO Contact 3PSF420 Blue Flush, 2NO Contact 3PSF620 Yellow Flush, 2NO Contact 3PSF820

Description & Function

Cat No.

3PSF102

3PSF202

3PSF302

3PSF402

3PSF602

Color

■ White

Black

Green

Red

Blue

Yellow	Flush, 2NC Contact	3PSF802
Maintained		
White	Flush, 1NO Push-Push	3PSFPP110
Black	Flush, 1NO Push-Push	3PSFPP210
Green	Flush, 1NO Push-Push	3PSFPP310
Red	Flush, 1NO Push-Push	3PSFPP410
Blue	Flush, 1NO Push-Push	3PSFPP610

Flush, 2NC Contact

Yellow	Flush, 1NO Push-Push	3PSFPP810
	Flush, 1NC Push-Push	3PSFPP101
Black	Flush, 1NC Push-Push	3PSFPP201
Green	Flush, 1NC Push-Push	3PSFPP301
Red	Flush, 1NC Push-Push	3PSFPP401
Blue	Flush, 1NC Push-Push	3PSFPP601
Yellow	Flush, 1NC Push-Push	3PSFPP801

☐ White	Flush, 1NO + 1NC Push-Push	3PSFPP111
Black	Flush, 1NO + 1NC Push-Push	3PSFPP211
Green	Flush, 1NO + 1NC Push-Push	3PSFPP311
Red	Flush, 1NO + 1NC Push-Push	3PSFPP411
Blue	Flush, 1NO + 1NC Push-Push	3PSFPP611
Vollow	Fluch 1NO + 1NO Buch Buch	2DCEDD011

reliow	Flush, TNO + TNC Push-Push	353555011
☐ White	Flush, 2NO Push-Push	3PSPP120
Black	Flush, 2NO Push-Push	3PSPP220
Green	Flush, 2NO Push-Push	3PSPP320
Red	Flush, 2NO Push-Push	3PSPP420
Blue	Flush, 2NO Push-Push	3PSPP620
Yellow	Flush, 2NO Push-Push	3PSPP820
□ \M/bito	Fluch 2NC Buch Buch	20000102

3PSPP102 White Flush, 2NC Push-Push Black Flush, 2NC Push-Push 3PSPP202 3PSPP302 Green Flush, 2NC Push-Push Red Flush, 2NC Push-Push 3PSPP402 3PSPP602 Blue Flush, 2NC Push-Push 3PSPP802 Yellow Flush, 2NC Push-Push

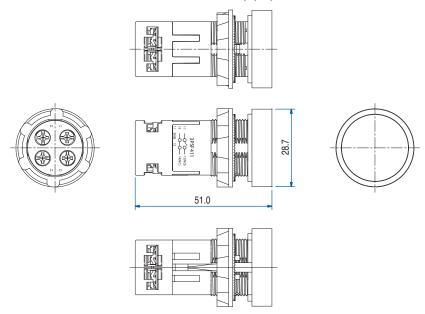


Economy Non-Illuminated Plastic Push Buttons Specifications

A. Mechanical Characteristics

, a moonamoa onaraotonono	
Contact Operation	NO/NC Slow Break
Operating Travel	Changing NC status = 2mm Changing NO status = 2mm Total travel = 3.5mm
Operating Force for 3PSF Series	Changing NC status = 4.22mm Changing NO status = 5.60mm Travel required to change NC status = 0.65mm Travel required to change NO status = 1.65 to 1.98mm Total travel = 3.8mm
Contact Configurations	1NO; 1NO + 1NC; 2NC
Terminal Torque	0.5Nm / 4.5lbs. in.
B. Mechanical Durability	
Push Button, Spring Return	1 Million Operations
Push-Push Type	100,000 Operations
Applicable Standard	UL508; IS13947-5-1; CSA 22.2
Degree of Protection	IP65 (as per IS 13947)
Temperature Range	-25° to +85°C (-13°F to 180°F)
C. Electrical Characteristics	
Rating	For AC: C300= 120V, make current 15A & break current 1.5A (thermal current=2.5A)
	For DC: R300= 125V, make or break current 0.22A (thermal current=1.0A)
Terminal Capacity for wiring	2 X 1.5mm ² ; 1 X 0.5mm ² (min); 1 X 2.5mm ² (max)
Contact Material	
	Moving contact = Phosphor BronzeFixed Contact = Brass silver plated 2 microns
Short Circuit Protection	4A fuse
Dielectric Test	2.5KV
Rated insulation Resistance	500M ohm
Rated Thermal Current	2.5A

Dimensional DrawingsAll dimensions shown in millimeters.
To convert to inches multiply by 0.03937




Unibody LED Indicator Plastic Pilot Lights









^{*110}V DC and 230V DC version is available on request.



Unibody LED Indicator Plastic Pilot Lights Specifications

A. Mechanical Characteristics

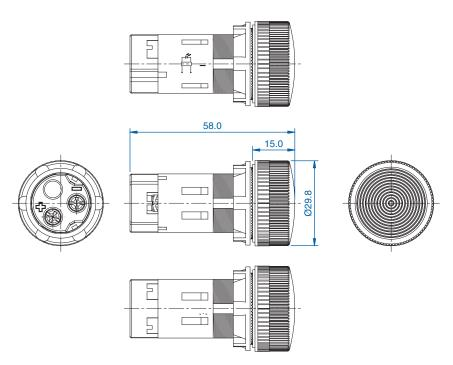
Applicable Standard	UL508 IEC 60947 CSA 22.2
Degree of Protection	IP65 as per IEC 60947,
Temperature Range	-25° to +70°C (-13 to +158°F)
Contact material	Phosphor bronze for LED, PCB contact brass (tin plated)
Corrosion protection	All metallic parts are electroplated for corrosion protection
Terminal Torque	0.5 Nm (4.5 lbs. / in.)
Viewing Angle	More than 100°
Optical Axial intensity	More than 100 mcd for all colors

B. Electrical Characteristics

Rating	Rated 6V AC/DC to 240V AC and 220V DC, 2W max. (Integral LEDs)
Terminal Capacity	Screw connection 2 X 1.5mm² 1 X 0.5mm² (min) 1 X 2.5mm² (max)
Dielectric Test	2.5KV
Rated insulation Resistance	500M ohm at 1000VDC
Polarity protection	Polarity protection is only in case of DC supply lamps
Low voltage protection	20V for 110V AC & 110V DC 40V for 240V AC & 220V DC (i.e. approx. 20% of Rated Voltage)
Current Consumption	Max. 20mA for AC circuits Max. 15mA for DC circuits

Dimensional DrawingsAll dimensions shown in millimeters.

All dimensions shown in millimeters. To convert to inches multiply by 0.03937



22mm Thermoplastic Enclosures



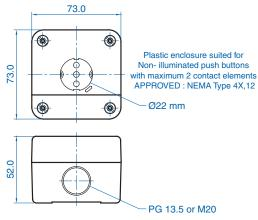


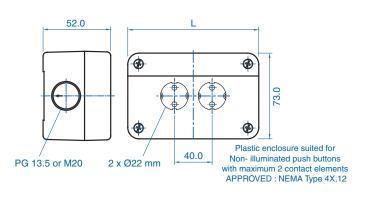
Certified for **NEMA Type 4X** 12 environment.



Base Mount Enclosures

Cat. No.	Operator Capacity	Material	Long Description	Dimensions L x W x H	Cable Entry Knockouts	Mounting Hole Size
4003A11	1	Thermo Plastic	White Top/Black Bottom	73 X 73 X 52	2 x M20	(4) - 4.4x6.4
4003C11	2	Thermo Plastic	White Top/Black Bottom	113 X 73 X 52	2 x M20	(4) - 4.4x6.4
4003E11	3	Thermo Plastic	White Top/Black Bottom	153 X 73X 52	2 x M20	(4) - 4.4x6.4
4003G11	4	Thermo Plastic	White Top/Black Bottom	193 X 73 X 52	2 x M20	(4) - 4.4x6.4
4003S11	5	Thermo Plastic	White Top/Black Bottom	233 X 73 X 52	2 x M20	(4) - 4.4x6.4
4003I11	6	Thermo Plastic	White Top/Black Bottom	273 X 73 X 52	2 x M20	(4) - 4.4x6.4
4004A10	1	Thermo Plastic	Yellow Top/Black Bottom	73 X 73 X 52	2 x M20	(4) - 4.4x6.4
4004C10	2	Thermo Plastic	Yellow Top/Black Bottom	113 X 73 X 52	2 x M20	(4) - 4.4x6.4
4004E10	3	Thermo Plastic	Yellow Top/Black Bottom	153 X 73X 52	2 x M20	(4) - 4.4x6.4
4004G10	4	Thermo Plastic	Yellow Top/Black Bottom	193 X 73 X 52	2 x M20	(4) - 4.4x6.4
4004S10	5	Thermo Plastic	Yellow Top/Black Bottom	233 X 73 X 52	2 x M20	(4) - 4.4x6.4
4004110	6	Thermo Plastic	Yellow Top/Black Bottom	273 X 73 X 52	2 x M20	(4) - 4.4x6.4





45 (max) Inside Depth

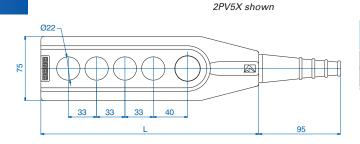
Ambient Temperature: -25°C to 70°C (-13°F to 158°F)

Control Boxes



10 _N	(ϵ

Cat. No.	Operator	Dimensions*
	Capacity	LxWxH mm
2PV2X	2	188x75x67
2PV3X	3	188x75x67
2PV4X	4	221x75x67
2PV5X	5	254x75x67
2PV6X	6	287x75x67
2PV7X	7	320x75x67
2PV8X	8	353x75x67
2PV9X	9	386x75x67



Contact Elements and Seal			
Cat. No.	Description		
S1	Normally open		
S2	Normally closed		
3PRG1*	Rubber gasket*		

^{*} To acheive IP65 rating for control boxes, this rubber gasket must be used.



22mm Thermoplastic Enclosure & Control Box Accessories









Certified for **NEMA Type 4X** 12 environment.





Color	Function	Marking	Cat No.
White	Momentary	None	P2AF1
White	Momentary	Black arrow, up/down	P2AF1WA0
White	Momentary	Black arrow, left/right	P2AF1WA90
Black	Momentary	None	P2AF2
Black	Momentary	White arrow, up/down	P2AF2WA0
Black	Momentary	White arrow, left/right	P2AF2WA90
Green	Momentary	None	P2AF3
Red	Momentary	None	P2AF4
Blue	Momentary	None	P2AF6
Yellow	Momentary	None	P2AF8

Mushroom

Momentary/Maintained with mounting bracket



Red	40mm Momentary	None	P2AM4
Red	40mm Push-Turn		P2AML4
Red	30mm Push-Turn		P2AMLS4
Red	40mm Push-Pull	0	P2AMPP4

Projecting with mounting bracket



Black	Projecting	None	P2AP2
Green	Projecting	None	P2AP3
Red	Projecting	None	P2AP4
Blue	Projecting	None	P2AP6
Yellow	Projecting	None	P2AP8





Black	Maintained / 2 position	None	P2AS2-1*
Black	Maintained / 3 position	None	P2AS2-3*
Black	Momentary / 3 position	None	P2AS2-4*

^{*}Only for 22mm Thermoplastic Enclosures.



Mounting Bracket for plastic operators Cat. No. P2BRK



Large Rubber Gasket

Cat. No. 3PRG1

Note: Used for Push Buttons that begin in a 3P part number. Also used for control boxes with any type of operator in place of small rubber gasket (2PRG1) to acheive a IP65 rating.



Rotational Washer for push-turn E-stop plastic operator Cat. No. 2RLW



Small Rubber Gasket

Cat. No. 2PRG1

Note: Used for Push Buttons that begin in a 2P or P2 part number as a standard gasket.



Mounting Nut for plastic operators Cat. No. P2MN



Transparent Silicone Rubber Boot for Flush Actuators

Color: Clear

Cat. No. 2BT7 (for non-illuminated) 2ALBT7 (for illuminated)

Switch Contacts





Panel Mount Normally Open Silver Normally Closed Silver S2 Normally Open Gold plated \$3

Normally Closed Silver
Normally Open Gold plated
Normally Closed Gold plated
S4

Base Mount

Dase Mount	
Normally Open Silver	S5
Normally Closed Silver	S6
Normally Open Gold plated	S7
Normally Closed Gold plated	S8

22mm Thermoplastic Enclosure Installation Instructions

Installation

The enclosure may be installed vertically or horizontally.

- 1. Unscrew the top half of the enclosure. Some enclosures are supplied with detached cover.
- 2. Place the bottom half to the desired mounting location using two M4 or 8/32" screws.
- 3. When wiring is complete, install the top half of the enclosure making sure the location key is in it's proper location (see below).



Intended Use

The unit is a two part non-metallic enclosure with a gasket. Metal and/or Plastic series non-illuminated push buttons & pilot lights can be installed in these enclosures. For illuminated push buttons consider the plastic enclosures on pages 34-35 or GDC (gravity die cast) aluminum enclosures on page 37.

Features:

- 1. Protection type IP65 in accordance with IEC 60947.
- 2. Protection type 4X, 12 in accordance with UL50.

Preparing for Operation

- To insert cable, knockout one of the pre-stamped opening.
 For IP65 protection you must use a M20 or PG13 liquid tight strain relief.
- 2. Install the push button or pilot light in the actuator mounting hole.

Safety Regulations

The unit may only be assembled and installed by individuals who are familiar with the installation instructions and the current regulations for health and safety at work and accident prevention. Ensure local regulations compliances are met.


CAUTION

- 1. Non-metallic enclosures do not provide grounding connections. Use grounding jumper wires.
- 2. The conduit hubs are to be connected to the conduit before being connected to the enclosure.
- 3. To maintain the environmental rating of this enclosure, install only UL listed or UL recognized conduit hubs or control devices with the same environmental ratings as the enclosure, in compliance with the installation instructions of the device.




22mm Thermoplastic Enclosures Assembly Instructions

Panel Mount Contact Block Installation



Base Mount Contact Block Installation



22mm Polycarbonate Enclosures

Polycarbonate Enclosures

Standard Features

• Protection Level: IP66* (Nema 4x)

• Technical: M16/20 Knockout Sidewalls


22.5 mm Diameter Push Button Holes

• Enclosure Material: Polycarbonate

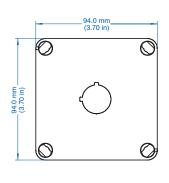
• Temperature Range: -35°C to 120°C (-31°F to 248°F)

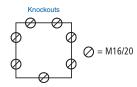
Gasket Material: Polyurethane
 Color: Light Gray
 Accessories: See section below

*IP66 when suitable installation devices are used.

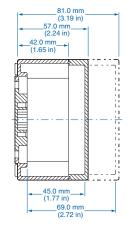


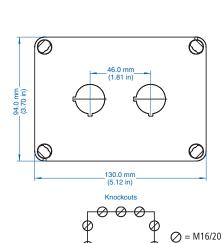
Ordering	Dimension	ons mm (in)			Std.
Information	Cat. No.	Length	Width	Height	Pk.
One hole enclosure	153-901	94 mm (3.70 in)	94 mm (3.70 in)	81 mm (3.19 in)	1
One hole enclosure (Yellow cover)	153-601	94 mm (3.70 in)	94 mm (3.70 in)	81 mm (3.19 in)	1
Two hole enclosure	153-902	130 mm (5.12 in)	94 mm (3.70 in)	81 mm (3.19 in)	1
Three hole enclosure	153-903	180 mm (7.09 in)	94 mm (3.70 in)	81 mm (3.19 in)	1
Four hole enclosure	153-904	180 mm (7.09 in)	94 mm (3.70 in)	81 mm (3.19 in)	1
Five hole enclosure	153-905	180 mm (7.09 in)	94 mm (3.70 in)	81 mm (3.19 in)	1
One hole enclosure	153-901/L	94 mm (3.70 in)	94 mm (3.70 in)	57 mm (2.24 in)	1
One hole enclosure (Yellow cover)	153-601/L	94 mm (3.70 in)	94 mm (3.70 in)	57 mm (2.24 in)	1
Two hole enclosure	153-902/L	130 mm (5.12 in)	94 mm (3.70 in)	57 mm (2.24 in)	1
Three hole enclosure	153-903/L	180 mm (7.09 in)	94 mm (3.70 in)	57 mm (2.24 in)	1
Four hole enclosure	153-904/L	180 mm (7.09 in)	94 mm (3.70 in)	57 mm (2.24 in)	1
Five hole enclosure	153-905/L	180 mm (7.09 in)	94 mm (3.70 in)	57 mm (2.24 in)	1
		, ,	, ,	, ,	
One hole enclosure (extra space)	153-902/1H	130 mm (5.12 in)	94 mm (3.70 in)	57 mm (2.24 in)	1
		·			
5308 959	M20 Cord Grip,	5-12mm Cable Dia.,	Lt Gray		1
7211 981	M20 Locknut, Lt	. Gray, PA			1
5308 949	•	5-12mm Cable Dia.,	Black		1
7211 976	M20 Locknut, Bl	lack, PA			1

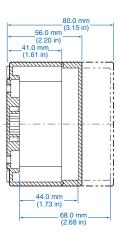




All dimensions shown in millimeters. To convert to inches multiply by 0.03937

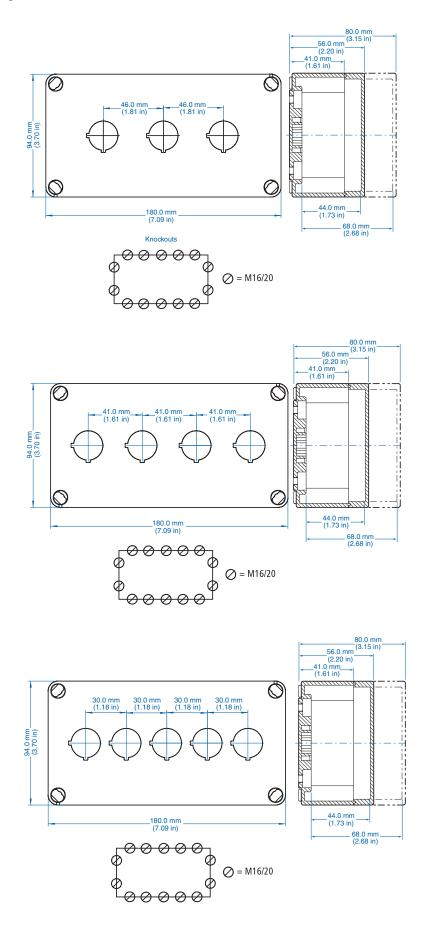






22mm Polycarbonate Enclosures





All dimensions shown in millimeters. To convert to inches multiply by 0.03937

Aluminum Enclosures for 22mm Operators





Certified for **NEMA Type 4X** 12 environment.









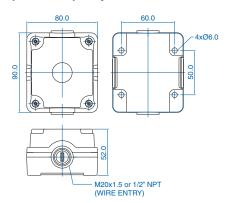
Aluminum (52mm Height) Pressure Die Cast

For base mount contact blocks and non-illuminated operators. 2 contact blocks maximum per operator.

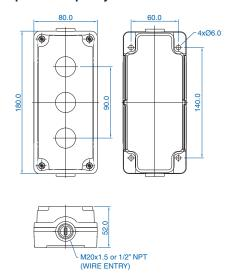
Operator Capacity	Cat. No. Black base/ Grey Cover*	Color Black base/ Yellow Cover	Material Construction	Dimensions LxWxH mm (in.)	Cable Entry Thread Size	Mounting Hole Dia.
1	2005A13	2048A10	PDC Aluminum	80x90x52 (3.15x3.54x2.05)	2xM20	4 x 6mm
2	2006C13	2050C10	PDC Aluminum	80x135x52 (3.15x5.32x2.05)	2xM20	4 x 6mm
3	2007E13	2032E10	PDC Aluminum	80x180x52 (3.15x7.09x2.05)	2xM20	4 x 6mm
4	2010G13	2020G10	PDC Aluminum	80x225x52 (3.15x8.86x2.05)	2xM20	4 x 6mm
1	2015A13	2049A10	PDC Aluminum	80 x 90x52 (3.15x3.54x2.05)	2x1/2"-14 NPT	4 x 6mm
2	2014C13	2051C10	PDC Aluminum	80x135x52 (3.15x5.32x2.05)	2x1/2"-14 NPT	4 x 6mm
3	2012E13	2033E10	PDC Aluminum	80x180x52 (3.15x7.09x2.05)	2x1/2"-14 NPT	4 x 6mm
4	2008G13	2019G10	PDC Aluminum	80x225x52 (3.15x8.86x2.05)	2x1/2"-14 NPT	4 x 6mm

^{*}Color code RAL 7032, Pebble Gray. Other colors available upon request.

1 - Operator Capacity

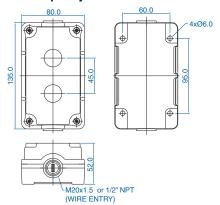


3 - Operator Capacity

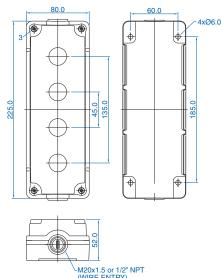


All dimensions shown in millimeters. To convert to inches multiply by 0.03937

2 - Operator Capacity



4 - Operator Capacity



Aluminum Enclosures for 22mm Operators





Certified for **NEMA Type 4X** 12 environment.

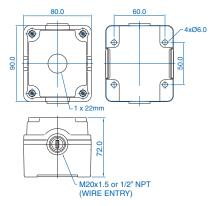
Aluminum (72mm Height) Pressure Die Cast

For panel mount contact blocks and illuminated operators. 2 contact blocks can be used with an illuminated operator. 4 contact blocks can be used with any non-illuminated operator.

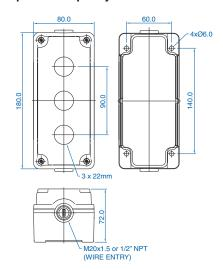
Operator Capacity	Cat. No. Black base/ Grey cover*	Color Black base/ Grey cover*	Material Construction	Dimensions LxWxH mm (in.)	Cable Entry Thread Size	Mounting Hole Dia.
1	7009A13	7021A10	PDC Aluminum, EH	80x90x72 (3.15x3.54x2.83)	2xM20	4 X 6mm
2	7006C13	7015C10	PDC Aluminum, EH	80x135x72 (3.15x5.32x2.83)	2xM20	4 X 6mm
3	7004E13	7016E10	PDC Aluminum, EH	80x180x72 (3.15x7.09x2.83)	2xM20	4 X 6mm
4	7004G13	7008G10	PDC Aluminum, EH	80x225x72 (3.15x8.86x2.83)	2xM20	4 X 6mm
1	7010A13	7022A10	PDC Aluminum, EH	80x90x72 (3.15x3.54x2.83)	2x1/2"-14 NPT	4 X 6mm
2	7007C13	7016C10	PDC Aluminum, EH	80x135x72 (3.15x5.32x2.83)	2x1/2"-14 NPT	4 X 6mm
3	7005E13	7017E10	PDC Aluminum, EH	80x180x72 (3.15x7.09x2.83)	2x1/2"-14 NPT	4 X 6mm
4	7005G13	7009G10	PDC Aluminum, EH	80x225x72 (3.15x8.86x2.83)	2x1/2"-14 NPT	4 X 6mm

^{*}Color code RAL 7032, Pebble Gray. Other colors available upon request.

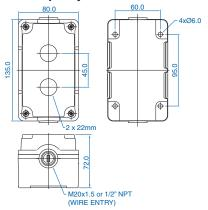
1 - Operator Capacity



3 - Operator Capacity

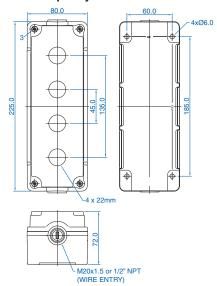


2 - Operator Capacity



Altech

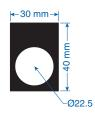
4 - Operator Capacity



All dimensions shown in millimeters. To convert to inches multiply by 0.03937

22mm Push Button Accessories







EMERGENCY STOP LP41 / 2LP41 (only) Legend plate Ø 60mm yellow with black text. Not to be used with thermoplastic enclosures.



Metal legend plates are engraved on both sides, one side in horizontal and the other side in a vertical orientation.

Please visit altechcorp.com/pb for other available legend plates.

English

Title	Cat No.	Title	Cat No.
AUTO	2LP09	OFF - ON	2LP46
AUTO HAND	2LP32	ON	2LP15
AUTO - MAN	2LP43	ON OFF	2LP30
B PHASE	2LP27	OPEN	2LP07
Blank Aluminum	2LP40	OVER	2LP74
BOTTOM HEAT	2LP101	OXY - ATM - AUTO	2LP58
CLEAR	2LP51	OXY - AUTO - ATM	2LP57
CLOSE	2LP08	POSITION, A B	2LP48
CLUTCH ON/OFF	2LP73	POWER ON	2LP20
Cycle Stop	2LP55	PUSHER CYCLE	2LP104
DOWN	2LP06	R PHASE	2LP25
EMERGENCY STOP	2LP41	RAISE - LOWER	2LP44
Emergency Stop (black)	2LP56	READY	2LP49
Emergency Stop (red)	2LP66	REMOTE	2LP22
FAST	2LP12	RESET	2LP13
FAULT	2LP107	RESET/MANUAL/AUTO	2LP103
FILM FEED	2LP105	REV FWD	2LP31
FOR-OFF-REV	2LP42	REV - OFF - FWD	2LP59
FORWARD	2LP03	REVERSE	2LP04
FWD - REV	2LP47	RIGHT	2LP17
HAND	2LP10	RUN	2LP24
HAND O AUTO	2LP36	SHEAR	2LP70
HOLD	2LP50	SIDE HEAT	2LP102
	2LP34	SLOW	2LP11
I O II	2LP39	SLOW OFF FAST	2LP37
INCH	2LP14	START	2LP01
INFEED	2LP72	START STOP	2LP28
INFEED ON/OFF	2LP71	STOP (red)	2LP02
JOG	2LP69	TEST	2LP23
JOG - RUN	2LP45	TRIP	2LP19
KNIFE CYCLE	2LP106	UNDERLOAD	2LP108
LEFT	2LP18	UP	2LP05
LOCAL	2LP21	UP DOWN	2LP29
LOCAL REMOTE	2LP33	UP OFF DOWN	2LP38
MAN O AUTO	2LP36	Y PHASE	2LP26
O I	2LP35		
OFF	2LP16	Temporary for Custom Imprint	2LPXX

Spanish

•				
Title	Cat No.	Title	Cat No.	
ABAJO	2LP06SP	ENCENDIDO	2LP20SP	
ABRIR	2LP07SP	ENCENDIDO APAGADO	2LP30SP	
ADELANTE	2LP03SP	FALLA	2LP19SP	
ADELANTE ATRAS	2LP31SP	FUERA	2LP16SP	
ARRANQUE	2LP01SP	IZQUIERDA	2LP18SP	
ARRANQUE PARO	2LP28SP	LENTO	2LP14SP	
ARRIBA	2LP05SP	LENTO FUERA RAPIDO	2LP37SP	
ARRIBA ABAJO	2LP29SP	LOCAL REMOTO	2LP33SP	
ARRIBA FUERA ABAJO	2LP38SP	MAN O AUTO	2LP36SP	
ATRAS	2LP04SP	MANUAL	2LP10SP	
AUTO MAN	2LP32SP	PARO	2LP02SP	
CERRAR	2LP08SP	PARO DE EMERGENCIA	2LP41SP	
DENTRO	2LP15SP	RAPIDO	2LP12SP	
DERECHO	2LP17SP	REARME	2LP13SP	

22mm Push Button Accessories







	ment Lens for I	lluminated		enses for P	ilot Lights				lluminated Adush/projectir	
Color	C	at No.		Color	Cat	No.		Color	Ca	t No.
White	2.	ALM1L		White	2PLI	.1L		White	2L	AL1L
Green	2.	ALM3L		Green	2PLI	.3L		Green	2L	AL3L
Red	2.	ALM4L		Red	2PLI	.4L I		Red	2L	AL4L
Amber	2.	ALM5L		Amber	2PLI	.5L		Amber	2L	AL5L
Blue	2.	ALM6L		Blue	2PLI			Blue	2L	AL6L
Clear	2.	ALM7L		Clear	2PLL	.7L		Clear	2L	AL7L
Yellow	2.	ALM8L		Yellow	2PLI	.8L		Yellow	2L	AL8L
			L	enses for P	ilot Lights		Le	enses for I	Iluminated A	ctuators
Boots fo	or Booted Actua	tors	V	vith Filameı	nt Bulb		w	ith Filame	ent Bulb	
Color	C	at No.		Color	Cat	No.		Color	Ca	t No.
White	2	BT1		White	2PLI	.1		White	2L	AL1
Black	2	BT2		Green	2PLI	.3		Green	2L	AL3
Green	2	BT3		Red	2PLI	.4		Red	2L	AL4
Red	2	BT4		Amber	2PLI	-0		Amber	2L	AL5
Blue	2	BT6		Blue	2PLI			Blue	2L	AL6
Clear		BT7		Clear	2PLI	.7		Clear	2L	AL7
Yellow	2	BT8		Yellow	2PLI	.8		Yellow	2L	AL8
1				Color	Voltage	Cat No.		Color 230V AC	Voltage	Cat No.
1					Voltage	Cat No. MCB91110		Color 230V AC White	230V AC	Cat No. MCB91230
The state of the s				Color 110V AC	Voltage			230V AC		MCB91230 MCB93230
2				Color 110V AC White	Voltage 110V AC 110V AC 110V AC	MCB91110 MCB93110 MCB94110		230V AC White	230V AC	MCB91230
Filamer	nt Rulbs			Color 110V AC White Green Red Amber	Voltage 110V AC 110V AC 110V AC 110V AC	MCB91110 MCB93110 MCB94110 MCB95110		230V AC White Green Red Amber	230V AC 230V AC 230V AC 230V AC	MCB91230 MCB93230 MCB94230 MCB95230
	nt Bulbs			Color 110V A0 White Green Red Amber Blue	Voltage 110V AC 110V AC 110V AC 110V AC 110V AC	MCB91110 MCB93110 MCB94110 MCB95110 MCB96110		230V AC White Green Red Amber Blue	230V AC 230V AC 230V AC 230V AC 230V AC	MCB91230 MCB93230 MCB94230 MCB95230 MCB96230
Color	Voltage	Cat No.		Color 110V AC White Green Red Amber	Voltage 110V AC 110V AC 110V AC 110V AC	MCB91110 MCB93110 MCB94110 MCB95110		230V AC White Green Red Amber	230V AC 230V AC 230V AC 230V AC	MCB91230 MCB93230 MCB94230 MCB95230
Color Clear	Voltage 12V AC/DC	BA9S12		Color 110V AC White Green Red Amber Blue Yellow	Voltage 110V AC 110V AC 110V AC 110V AC 110V AC 110V AC	MCB91110 MCB93110 MCB94110 MCB95110 MCB96110 MCB98110		230V AC White Green Red Amber Blue Yellow 230V DC	230V AC 230V AC 230V AC 230V AC 230V AC 230V AC	MCB91230 MCB93230 MCB94230 MCB95230 MCB96230 MCB98230
Color Clear Clear	Voltage 12V AC/DC 24V AC/DC	BA9S12 BA9S24		Color 110V AC White Green Red Amber Blue Yellow 110V DC White	Voltage 110V AC	MCB91110 MCB93110 MCB94110 MCB95110 MCB96110 MCB98110		230V AC White Green Red Amber Blue Yellow 230V DC White	230V AC 230V AC 230V AC 230V AC 230V AC 230V AC	MCB91230 MCB93230 MCB94230 MCB95230 MCB96230 MCB98230 MCB98230
Color Clear Clear Clear	Voltage 12V AC/DC 24V AC/DC 48V AC/DC	BA9S12 BA9S24 BA9S48		Color 110V AC White Green Red Amber Blue Yellow 110V DC White Green	Voltage 110V AC	MCB91110 MCB93110 MCB94110 MCB95110 MCB96110 MCB98110 MCB91110D MCB93110D		230V AC White Green Red Amber Blue Yellow 230V DC White Green	230V AC 230V AC 230V AC 230V AC 230V AC 230V AC 230V AC	MCB91230 MCB93230 MCB94230 MCB95230 MCB96230 MCB98230 MCB91230D MCB93230D
Color Clear Clear Clear Clear	Voltage 12V AC/DC 24V AC/DC 48V AC/DC 110V AC/DC	BA9S12 BA9S24 BA9S48 BA9S110		Color 110V AC White Green Red Amber Blue Yellow 110V DC White Green Red	Voltage 110V AC 110V DC 110V DC 110V DC	MCB91110 MCB93110 MCB94110 MCB95110 MCB96110 MCB98110 MCB91110D MCB93110D MCB94110D		230V AC White Green Red Amber Blue Yellow 230V DC White Green Red	230V AC 230V AC 230V AC 230V AC 230V AC 230V AC 230V AC 230V DC 230V DC 230V DC	MCB91230 MCB93230 MCB94230 MCB95230 MCB96230 MCB98230 MCB91230D MCB93230D MCB94230D
Color Clear Clear Clear	Voltage 12V AC/DC 24V AC/DC 48V AC/DC	BA9S12 BA9S24 BA9S48		Color 110V AC White Green Red Amber Blue Yellow 110V DC White Green Red Amber	Voltage 110V AC 110V DC 110V DC 110V DC 110V DC	MCB91110 MCB93110 MCB94110 MCB95110 MCB96110 MCB98110 MCB93110D MCB93110D MCB94110D MCB95110D		230V AC White Green Red Amber Blue Yellow 230V DC White Green Red Amber	230V AC 230V AC 230V AC 230V AC 230V AC 230V AC 230V DC 230V DC 230V DC 230V DC	MCB91230 MCB93230 MCB94230 MCB95230 MCB96230 MCB98230 MCB98230D MCB93230D MCB94230D MCB95230D
Color Clear Clear Clear Clear	Voltage 12V AC/DC 24V AC/DC 48V AC/DC 110V AC/DC 230V AC/DC	BA9S12 BA9S24 BA9S48 BA9S110		Color 110V AC White Green Red Amber Blue Yellow 110V DC White Green Red Amber Blue Blue Blue Blue Blue Blue Blue Blue	Voltage 110V AC 110V DC 110V DC 110V DC 110V DC 110V DC 110V DC	MCB91110 MCB93110 MCB94110 MCB95110 MCB96110 MCB98110 MCB93110D MCB93110D MCB95110D MCB95110D		230V AC White Green Red Amber Blue Yellow 230V DC White Green Red Amber Blue	230V AC 230V AC 230V AC 230V AC 230V AC 230V AC 230V DC 230V DC 230V DC 230V DC 230V DC 230V DC	MCB91230 MCB93230 MCB94230 MCB95230 MCB96230 MCB98230 MCB98230D MCB93230D MCB94230D MCB95230D MCB96230D
Color Clear Clear Clear Clear Clear	Voltage 12V AC/DC 24V AC/DC 48V AC/DC 110V AC/DC 230V AC/DC	BA9S12 BA9S24 BA9S48 BA9S110 BA9S220		Color 110V AC White Green Red Amber Blue Yellow 110V DC White Green Red Amber	Voltage 110V AC 110V DC 110V DC 110V DC 110V DC	MCB91110 MCB93110 MCB94110 MCB95110 MCB96110 MCB98110 MCB93110D MCB93110D MCB94110D MCB95110D		230V AC White Green Red Amber Blue Yellow 230V DC White Green Red Amber	230V AC 230V AC 230V AC 230V AC 230V AC 230V AC 230V DC 230V DC 230V DC 230V DC	MCB91230 MCB93230 MCB94230 MCB95230 MCB96230 MCB98230 MCB98230D MCB93230D MCB94230D MCB95230D
Color Clear Clear Clear Clear Clear LED Bul Color 12V A White	Voltage 12V AC/DC 24V AC/DC 48V AC/DC 110V AC/DC 230V AC/DC bs Voltage C/DC 12V AC/DC	BA9S12 BA9S24 BA9S48 BA9S110 BA9S220 Cat No.		Color 110V AC White Green Red Amber Blue Yellow 110V DC White Green Red Amber Blue Yellow 24V AC White	Voltage 110V AC 110V DC	MCB91110 MCB93110 MCB94110 MCB95110 MCB96110 MCB98110 MCB93110D MCB93110D MCB95110D MCB96110D MCB98110D		230V AC White Green Red Amber Blue Yellow 230V DC White Green Red Amber Blue Yellow 48V AC/I White	230V AC 230V AC 230V AC 230V AC 230V AC 230V AC 230V DC 230V DC 230V DC 230V DC 230V DC 230V DC 230V DC	MCB91230 MCB93230 MCB94230 MCB95230 MCB96230 MCB98230 MCB98230D MCB94230D MCB94230D MCB95230D MCB96230D MCB98230D
Color Clear Clear Clear Clear Clear Clear Clear LED Bul Color 12V A White Green	Voltage 12V AC/DC 24V AC/DC 48V AC/DC 110V AC/DC 230V AC/DC bs Voltage C/DC 12V AC/DC 12V AC/DC	BA9S12 BA9S24 BA9S48 BA9S110 BA9S220 Cat No. MCB9112 MCB9312		Color 110V AC White Green Red Amber Blue Yellow 110V DC White Green Red Amber Blue Yellow 24V AC White Green	Voltage 110V AC 110V DC 110V DC 110V DC 110V DC 110V DC 110V DC 24V AC/DC 24V AC/DC	MCB91110 MCB93110 MCB94110 MCB95110 MCB96110 MCB98110 MCB93110D MCB93110D MCB94110D MCB95110D MCB96110D MCB98110D MCB98110D		230V AC White Green Red Amber Blue Yellow 230V DC White Green Red Amber Blue Yellow 48V AC/I White Green	230V AC 230V AC 230V AC 230V AC 230V AC 230V AC 230V DC 230V DC 230V DC 230V DC 230V DC 230V DC 230V DC 230V DC 230V DC 248V AC/DC	MCB91230 MCB93230 MCB94230 MCB95230 MCB96230 MCB98230 MCB98230D MCB94230D MCB94230D MCB95230D MCB96230D MCB98230D MCB98230D
Color Clear Clear Clear Clear Clear LED Bul Color 12V A White Green Red	Voltage 12V AC/DC 24V AC/DC 48V AC/DC 110V AC/DC 230V AC/DC bs Voltage C/DC 12V AC/DC 12V AC/DC 12V AC/DC	BA9S12 BA9S24 BA9S48 BA9S110 BA9S220 Cat No. MCB9112 MCB9312 MCB9412		Color 110V AC White Green Red Amber Blue Yellow 110V DC White Green Red Amber Blue Yellow 24V AC White Green Red	110V AC 110V AC 110V AC 110V AC 110V AC 110V AC 110V AC 110V DC 110V DC 110V DC 110V DC 110V DC 110V DC 24V AC/DC 24V AC/DC 24V AC/DC	MCB91110 MCB93110 MCB94110 MCB95110 MCB96110 MCB98110 MCB93110D MCB93110D MCB95110D MCB96110D MCB98110D MCB98110D MCB98110D		230V AC White Green Red Amber Blue Yellow 230V DC White Green Red Amber Blue Yellow 48V AC/I White Green Red	230V AC 230V AC 230V AC 230V AC 230V AC 230V AC 230V DC 230V DC 230V DC 230V DC 230V DC 230V DC 230V DC 230V DC 230V DC 248V AC/DC 48V AC/DC 48V AC/DC	MCB91230 MCB93230 MCB94230 MCB95230 MCB96230 MCB98230 MCB98230D MCB94230D MCB94230D MCB95230D MCB96230D MCB98230D MCB98230D MCB98230D
Color Clear Clear Clear Clear Clear LED Bul Color 12V A White Green Red Amber	Voltage 12V AC/DC 24V AC/DC 48V AC/DC 110V AC/DC 230V AC/DC bs Voltage C/DC 12V AC/DC	BA9S12 BA9S24 BA9S48 BA9S110 BA9S220 Cat No. MCB9112 MCB9312 MCB9412 MCB9512		Color 110V AC White Green Red Amber Blue Yellow 110V DC White Green Red Amber Blue Yellow 24V AC White Green Red Amber Red Amber	110V AC 110V AC 110V AC 110V AC 110V AC 110V AC 110V AC 110V DC 110V DC 110V DC 110V DC 110V DC 110V DC 24V AC/DC 24V AC/DC 24V AC/DC 24V AC/DC	MCB91110 MCB93110 MCB94110 MCB95110 MCB96110 MCB98110 MCB93110D MCB93110D MCB94110D MCB95110D MCB96110D MCB98110D MCB98110D MCB9814 MCB9324 MCB9324 MCB9424 MCB9524		230V AC White Green Red Amber Blue Yellow 230V DC White Green Red Amber Blue Yellow 48V AC/I White Green Red Amber	230V AC 230V AC 230V AC 230V AC 230V AC 230V AC 230V DC 230V DC 230V DC 230V DC 230V DC 230V DC 230V DC 230V DC 248V AC/DC 48V AC/DC 48V AC/DC 48V AC/DC	MCB91230 MCB93230 MCB94230 MCB95230 MCB96230 MCB98230 MCB98230D MCB93230D MCB94230D MCB95230D MCB96230D MCB98230D MCB98230D MCB98230D MCB98230D
Color Clear Clear Clear Clear Clear LED Bul Color 12V A White Green Red	Voltage 12V AC/DC 24V AC/DC 48V AC/DC 110V AC/DC 230V AC/DC bs Voltage C/DC 12V AC/DC	BA9S12 BA9S24 BA9S48 BA9S110 BA9S220 Cat No. MCB9112 MCB9312 MCB9412		Color 110V AC White Green Red Amber Blue Yellow 110V DC White Green Red Amber Blue Yellow 24V AC White Green Red	110V AC 110V AC 110V AC 110V AC 110V AC 110V AC 110V AC 110V DC 110V DC 110V DC 110V DC 110V DC 110V DC 24V AC/DC 24V AC/DC 24V AC/DC	MCB91110 MCB93110 MCB94110 MCB95110 MCB96110 MCB98110 MCB93110D MCB93110D MCB95110D MCB96110D MCB98110D MCB98110D MCB98110D		230V AC White Green Red Amber Blue Yellow 230V DC White Green Red Amber Blue Yellow 48V AC/I White Green Red	230V AC 230V AC 230V AC 230V AC 230V AC 230V AC 230V DC 230V DC 230V DC 230V DC 230V DC 230V DC 230V DC 230V DC 230V DC 248V AC/DC 48V AC/DC 48V AC/DC	MCB91230 MCB93230 MCB94230 MCB95230 MCB96230 MCB98230 MCB98230D MCB94230D MCB94230D MCB95230D MCB96230D MCB98230D MCB98230D MCB98230D

Maximum Power Consum	ption: LED		FILAMENT	BULBS
Supply Voltage	Power (max) in Watts	Current	Power (max) in Watts	Current
12V	0.5W	max 20mA	2W	max 166mA
24V	0.5W	max 20mA	2W	max 85mA
48V	0.5W	max 20mA	2W	max 45mA
110V	0.5W	max 15mA	2.6W	max 20mA
240V	1W	max 10mA	2 6W	max 20mA

These bulbs are available in various colors and Voltages. A filament bulb can be directly replaced with these LED based bulbs without having to change any other expensive part of your existing lamps.

These bulbs use high brightness LED chips which last for more than 100,000 hours and consume very little power. Heat generated by LED based bulbs is negligible hence no damage to the body of the lamp or any operator in case of Illuminated push buttons.

These bulbs can be used to replace 12V AC/DC, 24V AC/DC, 48V AC/DC, 110V AC or DC and 240V AC or DC circuits directly. LED color indication is given on the bulb for easy identification.

Conforming Standards: UL508, CSA 22.2, IEC 60947-5-1

22mm Push Button Accessories



Push Push mechanism for converting spring return actuator into maintained Cat. No. 2PPM



Transparent Silicone Rubber Boot for Flush Actuators

Color:

Clear Cat. No. 2BT7 (for non-illuminated)

2ALBT7 (for illuminated)



Adapter for installing a Ø22.5 device in Ø 30.5 cutout

2ADP (with washer) Cat. No. ADW (washer only)



Rubber Boot for Twin Actuators

Color: Clear

2ATBT7 (Non-Illuminated) Cat. No.

2ATLBT7 (illuminated)



Mounting Bracket

Cat. No. 2BRK

Cat. No. 2BRKT (Thin Bracket for Base Mount Enclosures)



Blanking plug for 22.5 mm holes

Black Color: Cat. No. 2BP2

Blanking plug for M20 (20mm) or NPT 1/2" holes

Color: Gray Cat. No. M20 Cat. No. NPT1/2



Padlock

For mushroom actuator: Cat. No. 2PAM For projecting actuator: Cat. No. 2PAP



Bulb Extractor

Cat. No. 2BA9SE



E-Stop Shroud

Plastic protector: Cat. No. 2ESS1 Cat. No. 2ESS1-UL Plastic protector (UL):



Bulb Holder for Illuminated Push Buttons

Cat. No. 2LHB



Plastic Cover Cat. No. 2PAM7



Rubber Gasket

Cat. No. 2PRG1



Replacement Keys For all 22mm operators wth keys

Cat. No. 2KY455



Rubber Boot for Contact Elements

Cat. No. 2SEBT2

22mm Push Button Switch Contacts



Panel Mount Types



S1Normally
Open
Silver



S2 Normally Closed Silver



S3 Normally Open Gold plated



S4Normally
Closed
Gold plated

Mounting Examples:



Cast Aluminum Enclosure with panel mount contacts and metal operator



Plastic Enclosure with panel mount contacts and plastic operator

Base Mount Types



\$5* Normally Open Silver



\$6* Normally Closed Silver



\$7*
Normally
Open
Gold plated



\$8*
Normally
Closed
Gold plated

Mounting Examples:



Cast Aluminum Enclosure with base mount contacts and metal operator



Plastic Enclosure with base mount contacts and metal operator



Plastic Enclosure with base mount contacts and plastic operator

^{*} For use with non-illuminated operators in thermoplastic or aluminum enclosures listed on page 30 and 36.

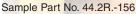
Pre-assembled or Ready to Assemble Control Stations



Solutions for your applications

Backed by technical and industrial experience, we offer preassembled ready to install or assembled to order control stations. Altech offers several ranges of control stations. From a cost effective plastic enclosure assembled with 22 mm push buttons to a heavy duty cast aluminum enclosure assembled with 22 or 30mm push buttons, you will find the one that fits your application.









High performance and Extensive range

Our basic plastic or Pressure Die Cast aluminum (PDC) enclosures are available with contact blocks mounted on the bracket behind the 22 mm operator or in the rear (base) of the enclosure (see page 41). Altech can assemble the control station to the customer specifications or it can be ordered unassembled. These enclosures are easy to assemble by using any Non-Illuminated operator with a maximum of 2 contacts per operator.

Our plastic enclosures on pages 34-35 can be customized to meet the customer's most demanding applications. These enclosures can be equipped with any 22 mm illuminated or Non-Illuminated operators. Use up to 2 contact blocks with the illuminated operators or up to 4 contact blocks with the Non-illuminated operators.

Our Gravity Die Cast aluminum (GDC) enclosures have an excellent resistance to mechanical shock and vibration. They can be equipped with any illuminated or Non-Illuminated operators. Use up to 2 contact blocks with the illuminated 22mm operators or up to 4 contact blocks with the Non-illuminated 22mm operators. This enclosure can be modified to accept any Non-illuminated 30mm operator or pilot light as well.





Pre-assembled or Ready to Assemble Control Stations



Application specific solutions

These products are suitable for a wide variety of applications. They have an excellent resistance to corrosion and cleaning agents. They are tolerant of high pressure cleaning without leakage. These enclosures combined with our push buttons offer an excellent price/performance ratio.

Our staff has the ability to take your requirements and rapidly turn them into a solution. We use the latest CAD system in our process. Prototypes are available for most application specific requirements.



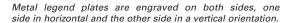
Sample Part No. 44-200T



Safety and reliability

The majority of the enclosures meet all industrial application requirements from the most common to the most extreme.

They have international certifications such as UL, CE, etc. They conform to IEC standards, have a IP65 rating and NEMA Type 4X protection.



Save Time

Our control stations save you time, simplify and speed up your installation while maintaining the high quality and appearance of your equipment.

Mounting is easy, the only tool you need is a screwdriver.



Mouser Electronics

Authorized Distributor

Click to View Pricing, Inventory, Delivery & Lifecycle Information:

Altech:

<u>2033E10</u> <u>2032E10</u> <u>7006E13</u> <u>2012E13</u> <u>4004E10</u> <u>4003E11</u> <u>7016E10</u> <u>7019E10</u> <u>7007E13</u> <u>7005E13</u> <u>7018E10</u> 2007E13 7017E10 7004E13