



Universal Phase Monitor

- Monitors up to 700 VAC
- DIN Rail or Surface Mount
- Operating Range 200-630 VAC
- · Manual or Automatic Reset
- Adjustable Restart Delay
- Adjustable Fault Delay

PROTECTS AGAINST:

- · Rapid Cycling
- Phase Loss
- · Phase Reversal
- Phase Unbalance
- Phase Shift
- Over/Under Voltage
- Over/Under Frequency

ORDERING INFORMATION

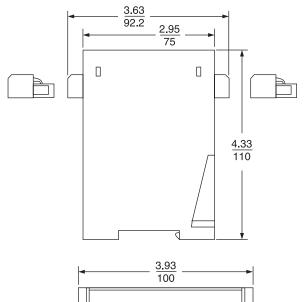
MODEL NUMBER	DESCRIPTION	
SLU-600-ASTDS	Universal Phase Monitor/Relay	

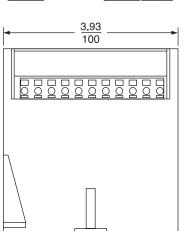
The ATC-Diversified Electronics **SLU-600-ASTDS** Universal Phase Monitor protects 3-phase motors up to 700VAC. The **RAPID CYCLING** feature prevents motors cycling due to load-induced line fault conditions. Powered by 120VAC, this reliable motor protection relay is unaffected by transients and disturbances from the monitored power source. The SLU-600 Series is UL Listed under UL File Number E55826.

SPECIFICATIONS

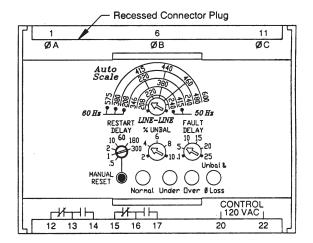
AUTO RANGING SCALES	Frequency 60Hz 50Hz	Nominal Line-to- Line Voltages 208, 220, 240 380, 415, 440, 460, 480, 575, 600 208, 220, 240 346, 380, 415	Adjustable Range 200-250 360-500 550-630 200-250 330-430			
3Ø VOLTAGE	Dran out					
BAND	Drop-out ±10% of Range Setting (Under/Over) Pick-up ±7% of Range Setting (Under/Over)					
CONTROL VOLTAGE	120 VAC ±10%, 50/60Hz					
MAXIMUM VOLTAGE	700 VAC (Line-to-Line)					
PHASE SEQUENCE	ABC (Will Not Operate On CBA Sequence)					
POWER REQUIRED	90VA Max.					
PHASE	2% to 10%, Adjustable Drop-out					
UNBALANCE	Hysteresis	10% of Setting				
PHASE SHIFT	13° Drop-out, 12° Pick-up (Ø-Loss)					
FREQUENCY SHIFT	50/60 Hz Drop-out	± 4%				
• • • • • • • • • • • • • • • • • • • •	Pick up	± 3%				
RAPID CYCLING	5 Cycle Lockout, 30-Min. Cycle Count Reset					
RESET	Automatic or Manual Mode Clears Rapid Cycle Count					
RELAY OUTPUT	DPDT, 10A @ 240 VAC Resistive					
LED'S	,	Flashing	Continuous			
LLDS	Normal	Fault Delay	Relay			
	(Green LED)	Active	Energized			
	Fault (Red LEI	D) Restart Delay	Relay			
		Active	De-energized			
	Over (Red LED		Relay			
	Unbal / Ø Loss	Active s Restart Delay	De-energized Relay			
	(Red LED)	Active	De-energized			
RESPONSE	Power Up	2.5 S Minimum				
MEST ONSE	Fault Delay		0.1 to 25 S, Adjustable			
	Severe Fault		100mS (Ø-Loss, Unbalance or Ø Reversal)			
		or Ø Reversal)				
	Restart	0.5 to 300 S, Adju	0.5 to 300 S, Adjustable (Auto Reset)			
TEMPERATURE	Operate 32° to 131°F (0° to +55°C)					
RATINGS	Storage -49° to 185°F (-45° to +85°C)					
REPEAT ACCURACY	1% @ Fixed C	Condition				
TERMINALS	Plug and Socket Term Block with Spring Pressure Wire Retention, 12 AWG Max.					
ENCLOSURE	35mm DIN Rail or Surface Mount, Polycarbonate Housing					
WEIGHT	1.10 lbs.					

DIMENSIONS (INCHES/MILLIMETERS)





TOP LABEL



LED STATUS CHART

● = OFF ○ = ON ∹ = FLASHING	Normal Green LED	Under Red LED	Over Red LED	Unbal & Ø Loss Red LED
Powering Up/First 3 Sec	•	•	•	-;Ċ-
Powered Up/Normal Voltages	0	•	•	•
Relay ON/Under Voltage Detected/FAULT DELAY active	-;¢-	•	•	•
Relay ON/Over Voltage Detected/ FAULT DELAY active	- ` .\.	•	•	•
Relay ON/Unbal or Ø Loss Detected/FAULT DELAY active	-;¢-	•	•	•
Relay OFF/Under Voltage Failure	•	0	•	•
Relay OFF/Over Voltage Failure	•	•	0	•
Relay OFF/Unbal or Ø Loss Failure	•	•	•	0
Relay OFF/Under Voltage Corrected/RESTART DELAY active	•	- \ \\	•	•
Relay OFF/Over Voltage Corrected/RESTART DELAY active	•	•	- \ \\	•
Relay OFF/Unbal or Ø Loss Corrected/RESTART DELAY active	•	•	•	- \

Mouser Electronics

Authorized Distributor

Click to View Pricing, Inventory, Delivery & Lifecycle Information:

ATC Diversified Electronics:

SLU-600-ASTDS