SIEMENS

Data sheet US2:LEN04D003208C



Electrically held lighting contactor, Contactor amp rating 60A, 0 N.C. / 3 N.O. Poles, 208VAC 50/60HZ coil, 1 NO / 1 NC auxiliary contacts Non-combination type, (no disconnect device), Encl NEMA type 4X 304 S-Steel, Water/dust tight noncorrosive

design of the product special product feature Compact design; Finger safe control terminals General technical data weight [tb] Height x Width x Depth [in] 19 lb Height x Width x Depth [in] 16 x 13 x 6 in touch protection against electrical shock installation attitude [ft] at height above sea level maximum ambient temperature [Ff] • during storage • for +176 "F • during operation ambient temperature • during operation ambient temperature • during operation 20 +40 "C during operation country of origin Genmay Contactor size of contactor rumber of NC contacts for main contacts anumber of NC contacts for main contacts operating voltage for main current circuit at AC at 60 Hz maximum mechanical service life (operating cycles) of the main contacts yipical contact rating of the main contacts of lighting contactor • with electronic ballast [LED driver] (1 pole per 1 phase) rated value • at tungsten (1 pole per 1 phase) rated value • at tungsten (2 poles per 3 phases) rated value • at ballast (2 poles per 3 phases) rated value • at ballast (2 poles per 1 phase) rated value • at ballast (3 poles per 3 phases) rated value • at tresistive load (1 pole per 1 phase) rated value • at resistive load (2 poles per 1 phase) rated value • at resistive load (2 poles per 1 phase) rated value • at resistive load (2 poles per 1 phase) rated value • at resistive load (2 poles per 3 phases) rated value • at resistive load (2 poles per 3 phases) rated value • at resistive load (2 poles per 3 phases) rated value • at resistive load (2 poles per 3 phases) rated value • at resistive load (2 poles per 3 phases) rated value • at resistive load (2 poles per 3 phases) rated value • at resistive load (2 poles per 3 phases) rated value • at resistive load (2 poles per 5 phase) rated value • at resistive load (2 poles per 6 phase) rated value • at resistive load (2 poles per 6 phase) rated value • at resistive load (2 poles per 6 phase) rated value • at resistive load (2 poles per 6 phase) rated value • at resistive load (2 poles per 6 ph	product brand name	Class LE
weight [b] 19 lb Height x Width x Depth [in] 18 x 13 x 6 in touch protection against electrical shock NA for enclosed products installation altitude [ft] at height above sea level maximum 6560 ft ambient temperature [F] • during storage -67 +176 °F • during operation 32 104 °F ambient temperature • during storage -55 +80 °C • during operation 0 40 °C country of origin Germany Contactor size of contactor 60 Amp number of NC contacts for main contacts 3 number of NC contacts for main contacts 0 0 operating voltage for main current circuit at AC at 60 Hz maximum mechanical service life (operating cycles) of the main contacts ypical • at tungsten (1 pole per 1 phase) rated value • at tungsten (2 poles per 1 phase) rated value • at tungsten (3 poles per 3 phases) rated value • at tungsten (3 poles per 1 phase) rated value • at ballast (1 pole per 1 phase) rated value • at ballast (2 poles per 1 phase) rated value • at ballast (3 poles per 3 phases) rated value • at tresistive load (6 pole per 1 phase) rated value • at tresistive load (7 pole per 1 phase) rated value • at resistive load (7 pole per 1 phase) rated value • at resistive load (7 pole per 1 phase) rated value • at resistive load (7 pole per 1 phase) rated value • at resistive load (7 pole per 1 phase) rated value • at resistive load (7 pole per 1 phase) rated value • at resistive load (7 pole per 1 phase) rated value • at resistive load (7 pole per 1 phase) rated value • at resistive load (7 pole per 1 phase) rated value • at resistive load (7 pole per 1 phase) rated value • at resistive load (7 pole per 1 phase) rated value • at resistive load (7 pole per 1 phase) rated value • at resistive load (7 pole per 1 phase) rated value • at resistive load (7 pole per 1 phase) rated value • at resistive load (7 pole per 1 phase) rated value • at resistive load (7 pole per 1 phase) rated value • at resistive load (7 poles per 3 phases) rated value • at resistive load (8 poles per 3 phases) rated value • at resistive load (8 poles per 3 phases) ra	design of the product	Electrically held lighting contactor
weight [ib] Height x Width x Depth [in] 16 × 13 × 6 in 17 × 16 × 13 × 6 in 18 × 18 × 18 × 18 × 18 × 18 × 18 × 18 ×	special product feature	Compact design; Finger safe control terminals
Height x Width x Depth [in] touch protection against electrical shock Installation altitude (ft) at height above sea level maximum ambient temperature [*F] • during storage • during operation ambient temperature • during storage • during operation country of origin Germany Contactor size of contactor number of NO contacts for main contacts number of NO contacts for main contacts operating voltage for main current circuit at AC at 60 Hz maximum mechanical service life (operating cycles) of the main contacts yold contact rating of the main contacts of lighting contactor • with electronic ballast [LED driver] (1 pole per 1 phase) rated value • at tungsten (2 poles per 1 phase) rated value • at tungsten (2 poles per 1 phase) rated value • at ballast (1 pole per 1 phase) rated value • at ballast (2 poles per 1 phase) rated value • at ballast (2 poles per 1 phase) rated value • at ballast (2 poles per 1 phase) rated value • at tresistive load (3 poles per 3 phases) rated value • at resistive load (2 poles per 1 phase) rated value • at resistive load (3 poles per 3 phases) rated value • at resistive load (3 poles per 3 phases) rated value • at resistive load (3 poles per 3 phases) rated value • at resistive load (3 poles per 3 phases) rated value • at resistive load (3 poles per 3 phases) rated value • at resistive load (3 poles per 3 phases) rated value • at resistive load (3 poles per 3 phases) rated value • at resistive load (3 poles per 3 phases) rated value • at resistive load (3 poles per 3 phases) rated value • at resistive load (3 poles per 3 phases) rated value • at resistive load (3 poles per 3 phases) rated value • at resistive load (3 poles per 3 phases) rated value • at resistive load (3 poles per 3 phases) rated value • at resistive load (3 poles per 3 phases) rated value • at resistive load (3 poles per 3 phases) rated value • at resistive load (3 poles per 3 phases) r	General technical data	
touch protection against electrical shock installation altitude (ft] at height above sea level maximum ambient temperature ["F] • during storage • during operation abient temperature • during operation abient temperature • during storage • during operation abient temperature • during storage • during operation country of origin Germany Contactor size of contactor size of contactor 60 Amp number of NO contacts for main contacts number of NO contacts for main contacts anamer of NO contacts for main contacts number of NO contacts for main contacts according to the main contacts of lighting contactor • with electronic ballast [LED driver] (1 pole per 1 phase) rated value • at tungsten (2 poles per 1 phase) rated value • at tungsten (3 poles per 3 phases) rated value • at ballast (2 poles per 1 phase) rated value • at ballast (2 poles per 1 phase) rated value • at ballast (3 poles per 3 phases) rated value • at tresistive load (1 pole per 1 phase) rated value • at tresistive load (1 pole per 1 phase) rated value • at resistive load (2 poles per 3 phases) rated value • at resistive load (3 poles per 3 phases) rated value • at resistive load (3 poles per 3 phases) rated value • at resistive load (3 poles per 3 phases) rated value • at resistive load (3 poles per 3 phases) rated value • at resistive load (3 poles per 3 phases) rated value • at resistive load (3 poles per 3 phases) rated value • at resistive load (3 poles per 3 phases) rated value • at resistive load (3 poles per 3 phases) rated value • at resistive load (3 poles per 3 phases) rated value • at resistive load (3 poles per 3 phases) rated value • at resistive load (3 poles per 3 phases) rated value • at resistive load (3 poles per 3 phases) rated value • at resistive load (3 poles per 3 phases) rated value • at resistive load (3 poles per 3 phases) rated value • at resistive load (3 poles per 3 phases) rated value • at resistive load (3 poles per 3 phases) rated value • at resistive load (3 poles per 3 phases) rated value • at resistive load (3 p	weight [lb]	19 lb
installation altitude [ft] at height above sea level maximum ambient temperature [Ft] • during storage • during operation ambient temperature • during storage • during operation ountry of origin Contactor size of contactor size of contacts for main contacts number of NC contacts for main current circuit at AC at 60 Hz maximum mechanical service life (operating cycles) of the main contacts typical contact rating of the main contacts of lighting contactor • with electronic ballast [LED driver] (1 pole per 1 phase) rated value • at tungsten (2 poles per 3 phases) rated value • at tungsten (2 poles per 1 phase) rated value • at ballast (1 pole per 1 phase) rated value • at ballast (1 pole per 1 phase) rated value • at ballast (1 pole per 1 phase) rated value • at ballast (1 pole per 1 phase) rated value • at ballast (1 pole per 3 phases) rated value • at ballast (1 pole per 3 phases) rated value • at tensistive load (2 poles per 3 phases) rated value • at resistive load (2 poles per 3 phases) rated value • at resistive load (3 poles per 3 phases) rated value • at resistive load (3 poles per 3 phases) rated value • at resistive load (3 poles per 3 phases) rated value • at resistive load (2 poles per 3 phases) rated value • at resistive load (3 poles per 3 phases) rated value • at resistive load (2 poles per 3 phases) rated value • at resistive load (2 poles per 3 phases) rated value • at resistive load (3 poles per 3 phases) rated value • at resistive load (3 poles per 3 phases) rated value • at resistive load (3 poles per 3 phases) rated value • at resistive load (4 pole per 1 phase) rated value • at resistive load (2 poles per 3 phases) rated value • at resistive load (3 poles per 3 phases) rated value • at resistive load (4 pole per 1 phase) rated value • at resistive load (4 pole per 1 phase) rated value • at resistive load (5 poles per 3 phases) rated value • at resistive load (6 poles per 3 phases) rated value • at resistive load (7 poles per 3 phases) rated value • at resistive load (8 poles per 3 phases	Height x Width x Depth [in]	16 × 13 × 6 in
ambient temperature [*F] • during storage • during operation ambient temperature • during storage • during operation 32 104 *F ambient temperature • during storage • during operation country of origin Germany Contactor size of contactor size of contactor size of contacts for main contacts number of NO contacts for main contacts operating voltage for main current circuit at AC at 60 Hz maximum mechanical service life (operating cycles) of the main contacts typical contact rating of the main contacts of lighting contactor • with electronic ballast [LED driver] (1 pole per 1 phase) rated value • at tungsten (2 poles per 1 phase) rated value • at tungsten (3 poles per 3 phases) rated value • at ballast (1 pole per 1 phase) rated value • at ballast (2 poles per 1 phase) rated value • at ballast (3 poles per 3 phases) rated value • at ballast (1 pole per 1 phase) rated value • at ballast (1 pole per 1 phase) rated value • at ballast (2 poles per 3 phases) rated value • at ballast (3 poles per 3 phases) rated value • at ballast (4 pole per 1 phase) rated value • at resistive load (1 pole per 1 phase) rated value • at resistive load (2 poles per 1 phase) rated value • at resistive load (2 poles per 1 phase) rated value • at resistive load (2 poles per 1 phase) rated value • at resistive load (2 poles per 3 phases) rated value • at resistive load (2 poles per 3 phases) rated value • at resistive load (2 poles per 3 phases) rated value • at resistive load (2 poles per 3 phases) rated value • at resistive load (2 poles per 3 phases) rated value • at resistive load (3 poles per 3 phases) rated value • at resistive load (3 poles per 3 phases) rated value • at resistive load (3 poles per 3 phases) rated value • at resistive load (3 poles per 3 phases) rated value • at resistive load (3 poles per 3 phases) rated value • at resistive load (4 pole per 1 phase) rated value • at resistive load (4 poles per 3 phases) rated value • at resistive load (4 poles per 3 phases) rated va	touch protection against electrical shock	NA for enclosed products
 during storage during operation 32 104 "F ambient temperature during storage 55 +80 "C during operation 0 40 "C country of origin Germany Contactor size of contactor for NO contacts for main contacts 10 mumber of NO contacts for main contacts 2 operating voltage for main current circuit at AC at 60 Hz maximum mechanical service life (operating cycles) of the main contacts typical contact rating of the main contacts of lighting contactor with electronic ballast [LED driver] (1 pole per 1 phase) rated value at tungsten (2 poles per 1 phase) rated value at tungsten (2 poles per 1 phase) rated value at ballast (1 pole per 1 phase) rated value at ballast (2 poles per 1 phase) rated value at ballast (2 poles per 1 phase) rated value at ballast (3 poles per 3 phases) rated value at ballast (3 poles per 1 phase) rated value at contact rative load (2 pole per 1 phase) rated value at resistive load (2 poles per 1 phase) rated value at resistive load (2 poles per 1 phase) rated value at resistive load (2 poles per 1 phase) rated value at resistive load (3 poles per 3 phases) rated value at resistive load (2 poles per 1 phase) rated value at resistive load (3 poles per 3 phases) rated value at resistive load (2 poles per 1 phase) rated value at resistive load (3 poles per 3 phases) rated value at resistive load (3 poles per 3 phases) rated value at resistive load (3 poles per 3 phases) rated value at resistive load (3 poles per 3 phases) rated value at resistive load (3 poles per 3 phases) rated value at resistive load (3 poles per 3 phases) rated value at resistive load (5 poles per 1 phase) rated value at resistive load (installation altitude [ft] at height above sea level maximum	6560 ft
during operation ambient temperature during storage during operation o40 °C ocountry of origin Germany Contactor size of contactor number of NC contacts for main contacts operating voltage for main current circuit at AC at 60 Hz maximum mechanical service life (operating cycles) of the main contacts typical contact rating of the main contacts of lighting contactor • with electronic ballast [LED driver] (1 pole per 1 phase) rated value • at tungsten (2 poles per 1 phase) rated value • at tungsten (2 poles per 1 phase) rated value • at tungsten (3 poles per 3 phases) rated value • at ballast (2 poles per 1 phase) rated value • at ballast (2 poles per 1 phase) rated value • at ballast (3 poles per 3 phases) rated value • at ballast (3 poles per 3 phases) rated value • at tesistive load (7 pole per 1 phase) rated value • at resistive load (7 pole per 1 phase) rated value • at resistive load (7 pole per 1 phase) rated value • at resistive load (3 poles per 3 phases) rated value • at resistive load (3 poles per 3 phases) rated value • at resistive load (3 poles per 3 phases) rated value • at resistive load (3 poles per 3 phases) rated value • at resistive load (7 pole per 1 phase) rated value • at resistive load (3 poles per 3 phases) rated value • at resistive load (3 poles per 3 phases) rated value • at resistive load (3 poles per 3 phases) rated value • at resistive load (3 poles per 3 phases) rated value • at resistive load (3 poles per 3 phases) rated value • at resistive load (3 poles per 3 phases) rated value • at resistive load (5 poles per 1 phase) rated value • at resistive load (7 pole per 1 phase) rated value • at resistive load (7 pole per 1 phase) rated value • at resistive load (7 pole per 1 phase) rated value • at resistive load (8 poles per 3 phases) rated value • at resistive load (7 pole per 1 phase) rated value • at resistive load (8 poles per 3 phases) rated value • at resistive load (8 poles per 3 phases) rated value • at resistive load (8 poles per 3 phase	ambient temperature [°F]	
ambient temperature • during storage • during operation country of origin Contactor size of contactor size of contacts for main contacts number of NC contacts for main contacts operating voltage for main current circuit at AC at 60 Hz maximum mechanical service life (operating cycles) of the main contacts typical contact rating of the main contacts of lighting contactor • with electronic ballast [LED driver] (1 pole per 1 phase) rated value • at tungsten (1 pole per 1 phase) rated value • at tungsten (2 poles per 1 phase) rated value • at tungsten (2 poles per 1 phase) rated value • at ballast (1 pole per 1 phase) rated value • at ballast (2 poles per 1 phase) rated value • at ballast (2 poles per 1 phase) rated value • at ballast (3 poles per 3 phases) rated value • at ballast (3 poles per 1 phase) rated value • at resistive load (1 pole per 1 phase) rated value • at resistive load (3 poles per 1 phase) rated value • at resistive load (2 poles per 1 phase) rated value • at resistive load (2 poles per 1 phase) rated value • at resistive load (3 poles per 3 phases) rated value • at resistive load (3 poles per 3 phases) rated value • at resistive load (3 poles per 3 phases) rated value • at resistive load (3 poles per 3 phases) rated value • at resistive load (3 poles per 3 phases) rated value • at resistive load (3 poles per 3 phases) rated value • at resistive load (3 poles per 3 phases) rated value • at resistive load (5 poles per 1 phase) rated value • at resistive load (7 pole per 1 phase) rated value • at resistive load (8 poles per 3 phases) rated value • at resistive load (8 poles per 3 phases) rated value • at resistive load (1 poles per 3 phases) rated value • at resistive load (1 poles per 3 phases) rated value • at resistive load (1 poles per 1 phase) rated value • at resistive load (2 poles per 1 phase) rated value • at resistive load (3 poles per 3 phases) rated value • at resistive load (4 poles per 3 phases) rated value • at resistive load (6 poles per 3 p	during storage	-67 +176 °F
 during storage during operation 0 40 °C country of origin Germany Contactor size of contactor number of NO contacts for main contacts a number of NC contacts for main contacts operating voltage for main current circuit at AC at 60 Hz maximum mechanical service life (operating cycles) of the main contacts typical contact rating of the main contacts of lighting contactor with electronic ballast [LED driver] (1 pole per 1 phase) rated value at tungsten (1 pole per 1 phase) rated value at tungsten (2 poles per 1 phase) rated value at tungsten (3 poles per 3 phases) rated value at ballast (1 pole per 1 phase) rated value at ballast (2 poles per 1 phase) rated value at ballast (3 poles per 3 phases) rated value at resistive load (1 pole per 1 phase) rated value at resistive load (2 poles per 1 phase) rated value at resistive load (2 poles per 1 phase) rated value at resistive load (3 poles per 3 phases) rated value at resistive load (3 poles per 3 phases) rated value at resistive load (3 poles per 3 phases) rated value at resistive load (3 poles per 3 phases) rated value at resistive load (3 poles per 3 phases) rated value at resistive load (3 poles per 3 phases) rated value at resistive load (3 poles per 3 phases) rated value at resistive load (3 poles per 3 phases) rated value at resistive load (3 poles per 3 phases) rated value at resistive load (3 poles per 3 phases) rated value at resistive load (3 poles per 3 phases) rated value at resistive load (5 poles per 1 phase) rated value at resistive load (6 poles per 1 phase) rated value at resistive load (7 poles per 1 phase) rated value at resistive load (7 poles per 1 phase) rated value at resistive load (7 poles per	during operation	32 104 °F
during operation country of origin Germany Contactor size of contactor number of NO contacts for main contacts number of NC contacts for main contacts number of NC contacts for main current circuit at AC at 60 Hz maximum mechanical service life (operating cycles) of the main contacts typical contact rating of the main contacts of lighting contactor • with electronic ballast [LED driver] (1 pole per 1 phase) rated value • at tungsten (1 pole per 1 phase) rated value • at tungsten (2 poles per 3 phases) rated value • at ballast (1 pole per 1 phase) rated value • at ballast (2 poles per 1 phase) rated value • at ballast (2 poles per 3 phases) rated value • at ballast (2 poles per 1 phase) rated value • at at ballast (3 poles per 1 phase) rated value • at resistive load (1 pole per 1 phase) rated value • at resistive load (2 poles per 1 phase) rated value • at resistive load (3 poles per 3 phases) rated value • at resistive load (3 poles per 3 phases) rated value • at resistive load (3 poles per 3 phases) rated value • at resistive load (3 poles per 3 phases) rated value • at resistive load (3 poles per 3 phases) rated value • at resistive load (3 poles per 3 phases) rated value • at resistive load (5 poles per 1 phase) rated value • at resistive load (6 poles per 1 phase) rated value • at resistive load (7 poles per 1 phase) rated value • at resistive load (8 poles per 1 phase) rated value • at resistive load (7 poles per 1 phase) rated value • at resistive load (8 poles per 1 phase) rated value • at resistive load (1 pole per 1 phase) rated value • at resistive load (1 poles per 1 phase) rated value • at resistive load (1 poles per 1 phase) rated value • at resistive load (2 poles per 1 phase) rated value • at resistive load (1 poles per 1 phase) rated value • at resistive load (2 poles per 1 phase) rated value • at resistive load (3 poles per 3 phases) rated value • at resistive load (1 poles per 1 phase) rated value • at resistive load (2 poles per 1 phase) rate	ambient temperature	
country of origin Contactor size of contactor number of NO contacts for main contacts operating voltage for main current circuit at AC at 60 Hz maximum mechanical service life (operating cycles) of the main contacts typical contact rating of the main contacts of lighting contactor • with electronic ballast [LED driver] (1 pole per 1 phase) rated value • at tungsten (1 pole per 1 phase) rated value • at tungsten (2 poles per 1 phase) rated value • at tungsten (3 poles per 3 phases) rated value • at ballast (1 pole per 1 phase) rated value • at ballast (2 poles per 1 phase) rated value • at ballast (3 poles per 3 phases) rated value • at tallast (3 poles per 3 phases) rated value • at resistive load (1 pole per 1 phase) rated value • at resistive load (2 poles per 1 phase) rated value • at resistive load (3 poles per 3 phases) rated value • at resistive load (3 poles per 3 phases) rated value • at resistive load (3 poles per 3 phases) rated value • at resistive load (3 poles per 3 phases) rated value • at resistive load (3 poles per 3 phases) rated value • at resistive load (3 poles per 3 phases) rated value • at resistive load (3 poles per 3 phases) rated value • at resistive load (3 poles per 3 phases) rated value • at resistive load (3 poles per 3 phases) rated value • at resistive load (3 poles per 3 phases) rated value • at resistive load (5 poles per 1 phase) rated value • at resistive load (5 poles per 1 phase) rated value • at resistive load (6 poles per 1 phase) rated value • at resistive load (7 poles per 1 phase) rated value • at resistive load (8 poles per 3 phases) rated value • at resistive load (7 poles per 1 phase) rated value • at resistive load (8 poles per 3 phases) rated value • at resistive load (8 poles per 3 phases) rated value • at resistive load (8 poles per 3 phases) rated value • at resistive load (8 poles per 3 phases) rated value • at resistive load (8 poles per 3 phases) rated value • at resistive load (8 poles per 3 phases) rated value • at resistive load (8 poles per 3 phases	during storage	-55 +80 °C
size of contactor number of NO contacts for main contacts number of NO contacts for main contacts number of NO contacts for main contacts operating voltage for main current circuit at AC at 60 Hz maximum mechanical service life (operating cycles) of the main contacts typical contact rating of the main contacts of lighting contactor • with electronic ballast [LED driver] (1 pole per 1 phase) rated value • at tungsten (1 pole per 1 phase) rated value • at tungsten (2 poles per 1 phase) rated value • at tungsten (3 poles per 3 phases) rated value • at ballast (1 pole per 1 phase) rated value • at ballast (2 poles per 1 phase) rated value • at ballast (2 poles per 1 phase) rated value • at ballast (3 poles per 3 phases) rated value • at cesistive load (1 pole per 1 phase) rated value • at resistive load (1 pole per 1 phase) rated value • at resistive load (2 poles per 1 phase) rated value • at resistive load (3 poles per 3 phases) rated value • at resistive load (3 poles per 3 phases) rated value • at resistive load (3 poles per 3 phases) rated value • at resistive load (5 poles per 1 phase) rated value • at resistive load (5 poles per 1 phase) rated value • at resistive load (5 poles per 1 phase) rated value • at resistive load (5 poles per 1 phase) rated value • at resistive load (5 poles per 3 phases) rated value • at resistive load (7 pole per 1 phase) rated value • at resistive load (8 poles per 3 phases) rated value • at cesistive load (8 poles per 3 phases) rated value • at mumber of NO contacts at contactor for auxiliary contacts number of NO contacts at contactor for auxiliary contacts number of NO contacts at contactor for auxiliary contacts 1 number of NO contacts at contactor for auxiliary contacts 1 number of total auxiliary contacts maximum 14 contact rating of auxiliary contacts of contactor according to UL.	during operation	0 40 °C
size of contactor number of NO contacts for main contacts number of NC contacts for main contacts operating voltage for main current circuit at AC at 60 Hz maximum mechanical service life (operating cycles) of the main contacts typical contact rating of the main contacts of lighting contactor • with electronic ballast [LED driver] (1 pole per 1 phase) rated value • at tungsten (1 pole per 1 phase) rated value • at tungsten (2 poles per 1 phase) rated value • at tungsten (3 poles per 3 phases) rated value • at ballast (1 pole per 1 phase) rated value • at ballast (1 pole per 1 phase) rated value • at ballast (3 poles per 3 phases) rated value • at ballast (2 poles per 1 phase) rated value • at ballast (2 poles per 1 phase) rated value • at contact rative load (1 pole per 1 phase) rated value • at resistive load (2 poles per 1 phase) rated value • at resistive load (2 poles per 1 phase) rated value • at resistive load (3 poles per 3 phases) rated value • at resistive load (3 poles per 3 phases) rated value • at resistive load (3 poles per 3 phases) rated value • at resistive load (3 poles per 3 phases) rated value • at resistive load (3 poles per 3 phases) rated value • at resistive load (3 poles per 3 phases) rated value • at resistive load (3 poles per 3 phases) rated value • at resistive load (3 poles per 3 phases) rated value • at resistive load (3 poles per 3 phases) rated value • at resistive load (3 poles per 3 phases) rated value • at resistive load (5 poles per 4 phase) rated value • at resistive load (60 poles per 3 phases) rated value • at resistive load (7 poles per 1 phase) rated value • at resistive load (8 poles per 1 phase) rated value • at resistive load (9 poles per 1 phase) rated value • at resistive load (1 pole per 1 phase) rated value • at resistive load (1 pole per 1 phase) rated value • at resistive load (1 pole per 1 phase) rated value • at resistive load (1 pole per 1 phase) rated value • at resistive load (1 pole per 1 phase) rated value • at resist	country of origin	Germany
number of NO contacts for main contacts number of NC contacts for main contacts operating voltage for main current circuit at AC at 60 Hz maximum mechanical service life (operating cycles) of the main contacts typical contact rating of the main contacts of lighting contactor • with electronic ballast [LED driver] (1 pole per 1 phase) rated value • at tungsten (1 pole per 1 phase) rated value • at tungsten (2 poles per 1 phase) rated value • at tungsten (3 poles per 3 phases) rated value • at ballast (1 pole per 1 phase) rated value • at ballast (2 poles per 1 phase) rated value • at ballast (3 poles per 3 phases) rated value • at ballast (3 poles per 1 phase) rated value • at ballast (3 poles per 1 phase) rated value • at ballast (3 poles per 1 phase) rated value • at cesistive load (1 pole per 1 phase) rated value • at resistive load (1 pole per 1 phase) rated value • at resistive load (2 poles per 1 phase) rated value • at resistive load (3 poles per 3 phases) rated value • at resistive load (3 poles per 3 phases) rated value • at resistive load (3 poles per 3 phases) rated value • Auxiliary contact number of NC contacts at contactor for auxiliary contacts number of NO contacts at contactor for auxiliary contacts number of total auxiliary contacts maximum 14 contact rating of auxiliary contacts of contactor according to UL A600 / P600	Contactor	
number of NC contacts for main contacts operating voltage for main current circuit at AC at 60 Hz maximum mechanical service life (operating cycles) of the main contacts typical contact rating of the main contacts of lighting contactor • with electronic ballast [LED driver] (1 pole per 1 phase) rated value • at tungsten (1 pole per 1 phase) rated value • at tungsten (2 poles per 1 phase) rated value • at tungsten (3 poles per 3 phases) rated value • at ballast (1 pole per 1 phase) rated value • at ballast (2 poles per 1 phase) rated value • at ballast (2 poles per 1 phase) rated value • at ballast (2 poles per 1 phase) rated value • at ballast (3 poles per 3 phases) rated value • at ballast (3 poles per 3 phases) rated value • at cesistive load (1 pole per 1 phase) rated value • at resistive load (1 pole per 1 phase) rated value • at resistive load (2 poles per 1 phase) rated value • at resistive load (3 poles per 3 phases) rated value • at resistive load (3 poles per 3 phases) rated value • Auxiliary contact number of NC contacts at contactor for auxiliary contacts number of NO contacts at contactor for auxiliary contacts number of total auxiliary contacts maximum 14 contact rating of auxiliary contacts of contactor according to UL A600 / P600	size of contactor	60 Amp
operating voltage for main current circuit at AC at 60 Hz maximum mechanical service life (operating cycles) of the main contacts typical contact rating of the main contacts of lighting contactor • with electronic ballast [LED driver] (1 pole per 1 phase) rated value • at tungsten (1 pole per 1 phase) rated value • at tungsten (2 poles per 1 phase) rated value • at tungsten (3 poles per 3 phases) rated value • at ballast (1 pole per 1 phase) rated value • at ballast (2 poles per 1 phase) rated value • at ballast (2 poles per 1 phase) rated value • at ballast (2 poles per 1 phase) rated value • at ballast (2 poles per 1 phase) rated value • at ballast (2 poles per 1 phase) rated value • at lallast (2 poles per 3 phases) rated value • at resistive load (1 pole per 1 phase) rated value • at resistive load (2 poles per 3 phases) rated value • at resistive load (2 poles per 1 phase) rated value • at resistive load (3 poles per 3 phases) rated value • at resistive load (3 poles per 3 phases) rated value • at resistive load (3 poles per 1 phase) rated value • at resistive load (3 poles per 1 phase) rated value • at resistive load (3 poles per 3 phases) rated value • at resistive load (3 poles per 1 phase) rated value • at resistive load (3 poles per 3 phases) rated value • at resistive load (3 poles per 3 phases) rated value • at resistive load (3 poles per 3 phases) rated value • at resistive load (3 poles per 3 phases) rated value • at resistive load (3 poles per 3 phases) rated value • at resistive load (4 poles per 1 phase) rated value • at resistive load (5 poles per 1 phase) rated value • at resistive load (6 poles per 1 phase) rated value • at resistive load (7 poles per 1 phase) rated value • at resistive load (8 poles per 1 phase) rated value • at resistive load (9 poles per 1 phase) rated value • at resistive load (1 pole per 1 phase) rated value • at resistive load (1 pole per 1 phase) rated value • at resistive load (1 pole per 1 phase) rated value • at resistive load (number of NO contacts for main contacts	3
mexhanical service life (operating cycles) of the main contacts typical contact rating of the main contacts of lighting contactor • with electronic ballast [LED driver] (1 pole per 1 phase) rated value • at tungsten (1 pole per 1 phase) rated value • at tungsten (2 poles per 1 phase) rated value • at tungsten (3 poles per 3 phases) rated value • at tungsten (3 poles per 3 phases) rated value • at ballast (1 pole per 1 phase) rated value • at ballast (2 poles per 1 phase) rated value • at ballast (2 poles per 1 phase) rated value • at ballast (3 poles per 1 phase) rated value • at ballast (2 poles per 1 phase) rated value • at ballast (3 poles per 3 phases) rated value • at resistive load (1 pole per 1 phase) rated value • at resistive load (2 poles per 1 phase) rated value • at resistive load (2 poles per 1 phase) rated value • at resistive load (3 poles per 3 phases) rated value • at resistive load (3 poles per 3 phases) rated value • at resistive load (3 poles per 3 phases) rated value • at resistive load (5 poles per 1 phase) rated value • at resistive load (6 poles per 1 phase) rated value • at resistive load (7 poles per 1 phase) rated value • at resistive load (8 poles per 3 phases) rated value • at resistive load (7 poles per 1 phase) rated value • at resistive load (8 poles per 3 phases) rated value • at resistive load (6 poles per 3 phases) rated value • at resistive load (7 poles per 1 phase) rated value • at resistive load (8 poles per 3 phases) rated value • at resistive load (7 poles per 1 phase) rated value • at resistive load (8 poles per 1 phase) rated value • at resistive load (8 poles per 1 phase) rated value • at resistive load (9 poles per 1 phase) rated value • at resistive load (1 pole per 1 phase) rated value • at resistive load (1 pole per 1 phase) rated value • at resistive load (1 pole per 1 phase) rated value • at resistive load (1 pole per 1 phase) rated value • at resistive load (1 pole per 1 phase) rated value • at resistive load (1 pole per 1 p	number of NC contacts for main contacts	0
contact rating of the main contacts of lighting contactor • with electronic ballast [LED driver] (1 pole per 1 phase) rated value • at tungsten (1 pole per 1 phase) rated value • at tungsten (2 poles per 1 phase) rated value • at tungsten (3 poles per 3 phases) rated value • at ballast (1 pole per 1 phase) rated value • at ballast (2 poles per 1 phase) rated value • at ballast (2 poles per 1 phase) rated value • at ballast (2 poles per 3 phases) rated value • at ballast (3 poles per 3 phases) rated value • at ballast (2 poles per 1 phase) rated value • at resistive load (1 pole per 1 phase) rated value • at resistive load (2 poles per 1 phase) rated value • at resistive load (3 poles per 3 phases) rated value • at resistive load (3 poles per 3 phases) rated value • at resistive load (3 poles per 3 phases) rated value • at resistive load (3 poles per 3 phases) rated value • at resistive load (3 poles per 3 phases) rated value • at resistive load (3 poles per 3 phases) rated value • at resistive load (3 poles per 3 phases) rated value • at resistive load (3 poles per 3 phases) rated value • at resistive load (3 poles per 3 phases) rated value • at resistive load (3 poles per 3 phases) rated value • at resistive load (3 poles per 3 phases) rated value • at resistive load (3 poles per 3 phases) rated value • at resistive load (3 poles per 3 phases) rated value • at resistive load (3 poles per 3 phases) rated value • at resistive load (3 poles per 3 phases) rated value • at resistive load (4 pole per 1 phase) rated value • at resistive load (6 poles per 3 phases) rated value • at resistive load (7 pole per 1 phase) rated value • at resistive load (8 poles per 1 phase) rated value • at resistive load (9 poles per 1 phase) rated value • at resistive load (1 pole per 1 phase) rated value • at resistive load (1 pole per 1 phase) rated value • at resistive load (1 pole per 1 phase) rated value • at resistive load (1 pole per 1 phase) rated value • at resistive load (1 pole per 1 phase		600 V
 with electronic ballast [LED driver] (1 pole per 1 phase) rated value at tungsten (1 pole per 1 phase) rated value 60A @277V 1p 1ph at tungsten (2 poles per 1 phase) rated value 60A @480V 2p 1ph at tungsten (3 poles per 3 phases) rated value 60A @480V 3p 3ph at ballast (1 pole per 1 phase) rated value 60A @600V 2p 1ph at ballast (2 poles per 1 phase) rated value 60A @600V 2p 1ph at resistive load (1 pole per 1 phase) rated value 60A @600V 3p 3ph at resistive load (2 poles per 1 phase) rated value 60A @600V 2p 1ph at resistive load (3 poles per 3 phases) rated value 60A @600V 2p 1ph at resistive load (3 poles per 3 phases) rated value 60A @600V 2p 1ph Auxiliary contact number of NC contacts at contactor for auxiliary contacts number of total auxiliary contacts maximum 14 contact rating of auxiliary contacts of contactor according to UL A600 / P600 	(, ,	10000000
rated value • at tungsten (1 pole per 1 phase) rated value • at tungsten (2 poles per 1 phase) rated value • at tungsten (3 poles per 3 phases) rated value • at tungsten (3 poles per 3 phases) rated value • at ballast (1 pole per 1 phase) rated value • at ballast (2 poles per 1 phase) rated value • at ballast (2 poles per 1 phase) rated value • at ballast (3 poles per 3 phases) rated value • at resistive load (1 pole per 1 phase) rated value • at resistive load (2 poles per 1 phase) rated value • at resistive load (2 poles per 1 phase) rated value • at resistive load (3 poles per 3 phases) rated value • at resistive load (3 poles per 3 phases) rated value • at resistive load (3 poles per 3 phases) rated value • at resistive load (3 poles per 3 phases) rated value • at resistive load (3 poles per 3 phases) rated value • at resistive load (3 poles per 3 phases) rated value • at resistive load (3 poles per 3 phases) rated value • at resistive load (3 poles per 3 phases) rated value • at resistive load (3 poles per 3 phases) rated value • at resistive load (3 poles per 3 phases) rated value • at resistive load (3 poles per 3 phases) rated value • at resistive load (4 poles per 3 phases) rated value • at resistive load (5 poles per 3 phases) rated value • at resistive load (6000 V 2p 1ph • at resistive load (7 poles per 3 phases) rated value • at resistive load (8 poles per 3 phases) rated value • at resistive load (9 poles per 3 phases) rated value • at resistive load (1 pole per 1 phase) rated value • at resistive load (1 pole per 1 phase) rated value • at resistive load (1 pole per 1 phase) rated value • at resistive load (1 pole per 1 phase) rated value • at resistive load (1 pole per 1 phase) rated value • at resistive load (1 pole per 1 phase) rated value • at resistive load (1 pole per 1 phase) rated value • at resistive load (1 pole per 1 phase) rated value • at resistive load (1 pole per 1 phase) rated value • at resistive load (1 pole per 1 phase) rated value • at res	contact rating of the main contacts of lighting contactor	
at tungsten (2 poles per 1 phase) rated value at tungsten (3 poles per 3 phases) rated value at ballast (1 pole per 1 phase) rated value at ballast (2 poles per 1 phase) rated value at ballast (2 poles per 1 phase) rated value at ballast (3 poles per 3 phases) rated value at contact rating of auxiliary contacts at tungsten (2 poles per 1 phase) rated value at tungsten (3 poles per 1 phase) rated value at tungsten (3 poles per 3 phases) rated value at resistive load (1 pole per 1 phase) rated value at resistive load (2 poles per 1 phase) rated value at resistive load (3 poles per 3 phases) rated value at resistive load (3 poles per 3 phases) rated value at resistive load (3 poles per 3 phases) rated value at resistive load (3 poles per 3 phases) rated value at resistive load (3 poles per 3 phases) rated value at resistive load (3 poles per 3 phases) rated value at resistive load (3 poles per 3 phases) rated value at resistive load (3 poles per 3 phases) rated value at resistive load (3 poles per 3 phases) rated value at resistive load (3 poles per 3 phases) rated value at resistive load (3 poles per 3 phases) rated value at resistive load (3 poles per 3 phases) rated value at resistive load (4 poles per 3 phases) rated value at resistive load (600 V 2p 1ph at resistive load (7 poles per 1 phase) rated value at resistive load (8 poles per 1 phase) rated value at resistive load (9 poles per 1 phase) rated value at resistive load (9 poles per 1 phase) rated value at resistive load (9 poles per 1 phase) rated value at resistive load (9 poles per 1 phase) rated value at resistive load (9 poles per 1 phase) rated value at resistive load (8 poles per 1 phase) rated value at resistive load (8 poles per 1 phase) rated value at resistive load (8 poles per 1 phase) rated value at resistive load (8 poles per 1 phase) rated value at resistive load (8 poles per 1 phase) rated value at resistive load (8 poles per 1 phase) rated value at resistive load (8 poles per 1 phase) rated value at resistive load (9 poles per 1 phase) r		16A @120V / 8A @277V 1p 1ph
 at tungsten (3 poles per 3 phases) rated value at ballast (1 pole per 1 phase) rated value 60A @347V 1p 1ph at ballast (2 poles per 1 phase) rated value 60A @600V 2p 1ph at ballast (3 poles per 3 phases) rated value 60A @600V 3p 3ph at resistive load (1 pole per 1 phase) rated value 60A @600V 3p 3ph at resistive load (2 poles per 1 phase) rated value 60A @600V 2p 1ph at resistive load (3 poles per 3 phases) rated value 60A @600V 3p 3ph Auxiliary contact number of NC contacts at contactor for auxiliary contacts number of NO contacts at contactor for auxiliary contacts number of total auxiliary contacts maximum contact rating of auxiliary contacts of contactor according to UL A600 / P600 	 at tungsten (1 pole per 1 phase) rated value 	60A @277V 1p 1ph
 at ballast (1 pole per 1 phase) rated value at ballast (2 poles per 1 phase) rated value 60A @600V 2p 1ph at ballast (3 poles per 3 phases) rated value 60A @600V 3p 3ph at resistive load (1 pole per 1 phase) rated value 60A @347V 1p 1ph at resistive load (2 poles per 1 phase) rated value 60A @600V 2p 1ph at resistive load (3 poles per 3 phases) rated value 60A @600V 3p 3ph Auxiliary contact number of NC contacts at contactor for auxiliary contacts number of NO contacts at contactor for auxiliary contacts number of total auxiliary contacts maximum contact rating of auxiliary contacts of contactor according to UL A600 / P600 	 at tungsten (2 poles per 1 phase) rated value 	60A @480V 2p 1ph
 at ballast (2 poles per 1 phase) rated value at ballast (3 poles per 3 phases) rated value 60A @600V 2p 1ph at resistive load (1 pole per 1 phase) rated value 60A @347V 1p 1ph at resistive load (2 poles per 1 phase) rated value 60A @600V 2p 1ph at resistive load (3 poles per 3 phases) rated value 60A @600V 3p 3ph Auxiliary contact number of NC contacts at contactor for auxiliary contacts number of NO contacts at contactor for auxiliary contacts number of total auxiliary contacts maximum contact rating of auxiliary contacts of contactor according to UL A600 / P600 	 at tungsten (3 poles per 3 phases) rated value 	60A @480V 3p 3ph
 at ballast (3 poles per 3 phases) rated value at resistive load (1 pole per 1 phase) rated value at resistive load (2 poles per 1 phase) rated value 60A @600V 2p 1ph at resistive load (3 poles per 3 phases) rated value 60A @600V 3p 3ph Auxiliary contact number of NC contacts at contactor for auxiliary contacts number of NO contacts at contactor for auxiliary contacts number of total auxiliary contacts maximum contact rating of auxiliary contacts of contactor according to UL A600 / P600 	 at ballast (1 pole per 1 phase) rated value 	60A @347V 1p 1ph
 at resistive load (1 pole per 1 phase) rated value at resistive load (2 poles per 1 phase) rated value at resistive load (3 poles per 3 phases) rated value 60A @600V 2p 1ph at resistive load (3 poles per 3 phases) rated value 60A @600V 3p 3ph Auxiliary contact number of NC contacts at contactor for auxiliary contacts number of NO contacts at contactor for auxiliary contacts number of total auxiliary contacts maximum contact rating of auxiliary contacts of contactor according to UL A600 / P600 	 at ballast (2 poles per 1 phase) rated value 	60A @600V 2p 1ph
at resistive load (2 poles per 1 phase) rated value at resistive load (3 poles per 3 phases) rated value 60A @600V 2p 1ph 60A @600V 3p 3ph Auxiliary contact number of NC contacts at contactor for auxiliary contacts number of NO contacts at contactor for auxiliary contacts number of total auxiliary contacts maximum 14 contact rating of auxiliary contacts of contactor according to UL A600 / P600	 at ballast (3 poles per 3 phases) rated value 	60A @600V 3p 3ph
at resistive load (3 poles per 3 phases) rated value Auxiliary contact number of NC contacts at contactor for auxiliary contacts number of NO contacts at contactor for auxiliary contacts number of total auxiliary contacts maximum 14 contact rating of auxiliary contacts of contactor according to UL A600 / P600	 at resistive load (1 pole per 1 phase) rated value 	60A @347V 1p 1ph
Auxiliary contact number of NC contacts at contactor for auxiliary contacts number of NO contacts at contactor for auxiliary contacts number of total auxiliary contacts maximum 14 contact rating of auxiliary contacts of contactor according to UL A600 / P600	 at resistive load (2 poles per 1 phase) rated value 	60A @600V 2p 1ph
number of NC contacts at contactor for auxiliary contacts number of NO contacts at contactor for auxiliary contacts number of total auxiliary contacts maximum 14 contact rating of auxiliary contacts of contactor according to UL A600 / P600	 at resistive load (3 poles per 3 phases) rated value 	60A @600V 3p 3ph
number of NO contacts at contactor for auxiliary contacts 1 number of total auxiliary contacts maximum 14 contact rating of auxiliary contacts of contactor according to UL A600 / P600	Auxiliary contact	
number of total auxiliary contacts maximum 14 contact rating of auxiliary contacts of contactor according to UL A600 / P600	number of NC contacts at contactor for auxiliary contacts	1
contact rating of auxiliary contacts of contactor according to UL A600 / P600	number of NO contacts at contactor for auxiliary contacts	1
	number of total auxiliary contacts maximum	14
Coil	contact rating of auxiliary contacts of contactor according to UL	A600 / P600
	Coil	

type of voltage of the control supply voltage	AC
control supply voltage	
at DC rated value	0 0 V
 at AC at 50 Hz rated value 	208 208 V
at AC at 60 Hz rated value	208 208 V
apparent pick-up power of magnet coil at AC	188 VA
apparent holding power of magnet coil at AC	16.5 VA
operating range factor control supply voltage rated value of magnet coil	0.85 1.1
ON-delay time	80 ms
OFF-delay time	10 18 ms
Enclosure	
degree of protection NEMA rating of the enclosure	NEMA 4x 304 stainless steel enclosure
design of the housing	dustproof, waterproof & resistant to corrosion
Mounting/wiring	
mounting position	Vertical
fastening method	Surface mounting and installation
type of electrical connection for supply voltage line-side	Screw-type terminals
tightening torque [lbf·in] for supply	26 39 lbf·in
type of connectable conductor cross-sections at line-side for AWG cables single or multi-stranded	2x (18 2 AWG), 1x (18 1 AWG)
temperature of the conductor for supply maximum permissible	75 °C
material of the conductor for supply	CU
type of electrical connection for load-side outgoing feeder	Screw-type terminals
tightening torque [lbf-in] for load-side outgoing feeder	26 39 lbf·in
type of connectable conductor cross-sections for AWG cables for load-side outgoing feeder single or multi-stranded	2x (18 2 AWG), 1x (18 1 AWG)
temperature of the conductor for load-side outgoing feeder maximum permissible	75 °C
material of the conductor for load-side outgoing feeder	CU
type of electrical connection of magnet coil	Screw-type terminals
tightening torque [lbf·in] at magnet coil	7 10 lbf·in
type of connectable conductor cross-sections of magnet coil for AWG cables single or multi-stranded	2x (20 16 AWG), 2x (18 14 AWG)
temperature of the conductor at magnet coil maximum permissible	75 °C
material of the conductor at magnet coil	CU
type of electrical connection at contactor for auxiliary contacts	Screw-type terminals
tightening torque [lbf-in] at contactor for auxiliary contacts	7 10 lbf·in
type of connectable conductor cross-sections at contactor for AWG cables for auxiliary contacts single or multi-stranded	2x (20 16 AWG), 2x (18 14 AWG)
temperature of the conductor at contactor for auxiliary contacts maximum permissible	75 °C
material of the conductor at contactor for auxiliary contacts	CU
Short-circuit current rating	
design of the fuse link for short-circuit protection of the main circuit required	100kA@600V (Class J 80A max)
design of the short-circuit trip	Thermal magnetic circuit breaker
maximum short-circuit current breaking capacity (Icu)	
• at 240 V	24 kA
• at 480 V	65 kA
• at 600 V	25 kA
certificate of suitability	NEMA ICS 2; UL 508
Further information	
Industrial Controls Product Overview (Catalogs Prochures	<u>, </u>

Industrial Controls - Product Overview (Catalogs, Brochures,...)

www.usa.siemens.com/iccatalog

Industry Mall (Online ordering system)
https://mall.industry.siemens.com/mall/en/us/Catalog/product?mlfb=US2:LEN04D003208C

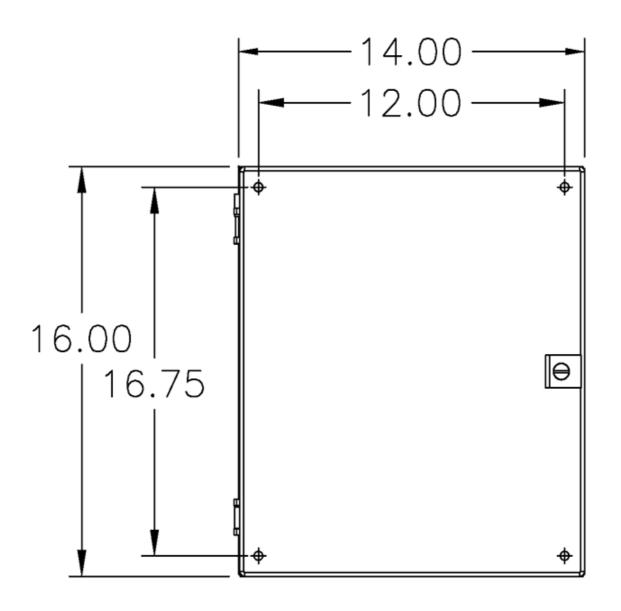
Service&Support (Manuals, Certificates, Characteristics, FAQs,...)

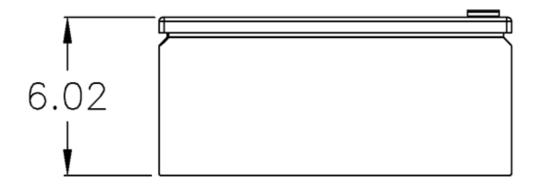
https://support.industry.siemens.com/cs/US/en/ps/US2:LEN04D003208C

Image database (product images, 2D dimension drawings, 3D models, device circuit diagrams, EPLAN macros, ...) http://www.automation.siemens.com/bilddb/cax_de.aspx?mlfb=US2:LEN04D003208C&lang=en


Certificates/approvals

https://support.industry.siemens.com/cs/US/en/ps/US2:LEN04D003208C/certificate





last modified: 7/12/2023 🖸



Mouser Electronics

Authorized Distributor

Click to View Pricing, Inventory, Delivery & Lifecycle Information:

Siemens:

LEN04D003208C