SIEMENS

Data sheet

US2:LEFD1D003208C



Electrically held lighting contactor, Contactor amp rating 60A, 0 N.C. / 3 N.O. Poles, 208VAC 50/60HZ coil, 1 NO / 1 NC auxiliary contacts Combination type, 60A/600V fusible disconnect, Enclosure NEMA type 1, Indoor general purpose use

product brand name	Class LE	
design of the product	Electrically held lighting contactor with fusible disconnect switch	
special product feature	Compact design; Finger safe control terminals	
eneral technical data		
weight [lb]	39 lb	
Height x Width x Depth [in]	24 × 11 × 8 in	
touch protection against electrical shock	NA for enclosed products	
installation altitude [ft] at height above sea level maximum	6560 ft	
ambient temperature [°F]		
during storage	-67 +176 °F	
during operation	32 104 °F	
ambient temperature		
during storage	-55 +80 °C	
during operation	0 40 °C	
country of origin	USA	
Contactor		
size of contactor	60 Amp	
number of NO contacts for main contacts	3	
number of NC contacts for main contacts	0	
operating voltage for main current circuit at AC at 60 Hz maximum	600 V	
mechanical service life (operating cycles) of the main contacts typical	10000000	
contact rating of the main contacts of lighting contactor		
 with electronic ballast [LED driver] (1 pole per 1 phase) rated value 	16A @120V / 8A @277V 1p 1ph	
 at tungsten (1 pole per 1 phase) rated value 	60A @277V 1p 1ph	
 at tungsten (2 poles per 1 phase) rated value 	60A @480V 2p 1ph	
 at tungsten (3 poles per 3 phases) rated value 	60A @480V 3p 3ph	
• at ballast (1 pole per 1 phase) rated value	60A @347V 1p 1ph	
• at ballast (2 poles per 1 phase) rated value	60A @600V 2p 1ph	
• at ballast (3 poles per 3 phases) rated value	60A @600V 3p 3ph	
• at resistive load (1 pole per 1 phase) rated value	60A @347V 1p 1ph	
• at resistive load (2 poles per 1 phase) rated value	60A @600V 2p 1ph	
• at resistive load (3 poles per 3 phases) rated value	60A @600V 3p 3ph	
uxiliary contact		
number of NC contacts at contactor for auxiliary contacts	1	
number of NO contacts at contactor for auxiliary contacts	1	
number of total auxiliary contacts maximum	14	
contact rating of auxiliary contacts of contactor according to UL	A600 / P600	

type of voltage of the control supply voltage	AC
control supply voltage	
at DC rated value	0 0 V
 at AC at 50 Hz rated value 	208 208 V
at AC at 60 Hz rated value	208 208 V
apparent pick-up power of magnet coil at AC	188 VA
apparent holding power of magnet coil at AC	16.5 VA
operating range factor control supply voltage rated value of magnet coil	0.85 1.1
ON-delay time	80 ms
OFF-delay time	10 18 ms
Disconnect Switch	
response value of switch disconnector	60A / 600V
design of fuse holder	Class R fuse clips
operating class of the fuse link	Class R
Enclosure	
degree of protection NEMA rating of the enclosure	NEMA 1 enclosure
design of the housing	indoors, usable on a general basis
Mounting/wiring	
mounting position	Vertical
fastening method	Surface mounting and installation
type of electrical connection for supply voltage line-side	Box lug
tightening torque [lbf·in] for supply	35 35 lbf-in
type of connectable conductor cross-sections at line-side for AWG cables single or multi-stranded	1x (14 2 AWG)
temperature of the conductor for supply maximum permissible	75 °C
material of the conductor for supply	AL or CU
type of electrical connection for load-side outgoing feeder	Screw-type terminals
tightening torque [lbf·in] for load-side outgoing feeder	27 40 lbf-in
type of connectable conductor cross-sections for AWG cables for load-side outgoing feeder single or multi-stranded	2x (18 3 AWG), 1x (18 2 AWG)
temperature of the conductor for load-side outgoing feeder maximum permissible	75 °C
material of the conductor for load-side outgoing feeder	CU
type of electrical connection of magnet coil	Screw-type terminals
tightening torque [lbf·in] at magnet coil	7 10 lbf·in
type of connectable conductor cross-sections of magnet coil for AWG cables single or multi-stranded	2x (20 16 AWG), 2x (18 14 AWG)
temperature of the conductor at magnet coil maximum permissible	75 °C
material of the conductor at magnet coil	CU
type of electrical connection at contactor for auxiliary contacts	Screw-type terminals
tightening torque [lbf-in] at contactor for auxiliary contacts	7 10 lbf·in
type of connectable conductor cross-sections at contactor for AWG cables for auxiliary contacts single or multi-stranded	2x (20 16 AWG), 2x (18 14 AWG)
temperature of the conductor at contactor for auxiliary contacts maximum permissible	75 °C
material of the conductor at contactor for auxiliary contacts	CU
Short-circuit current rating	
design of the fuse link for short-circuit protection of the main circuit required	100kA@600V (Class J)
certificate of suitability	NEMA ICS 2; UL 508
Further information	

Industrial Controls - Product Overview (Catalogs, Brochures,...)

www.usa.siemens.com/iccatalog

Industry Mall (Online ordering system)

https://mall.industry.siemens.com/mall/en/us/Catalog/product?mlfb=US2:LEFD1D003208C

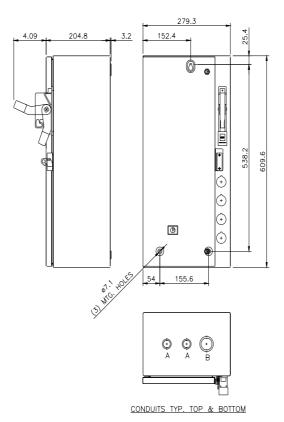
Service&Support (Manuals, Certificates, Characteristics, FAQs,...)

https://support.industry.siemens.com/cs/US/en/ps/US2:LEFD1D003208C

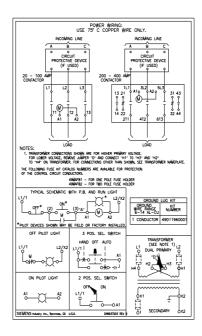
Image database (product images, 2D dimension drawings, 3D models, device circuit diagrams, EPLAN macros, ...) http://www.automation.siemens.com/bilddb/cax_de.aspx?mlfb=US2:LEFD1D003208C&lang=en

Certificates/approvals

https://support.industry.siemens.com/cs/US/en/ps/US2:LEFD1D003208C/certificate

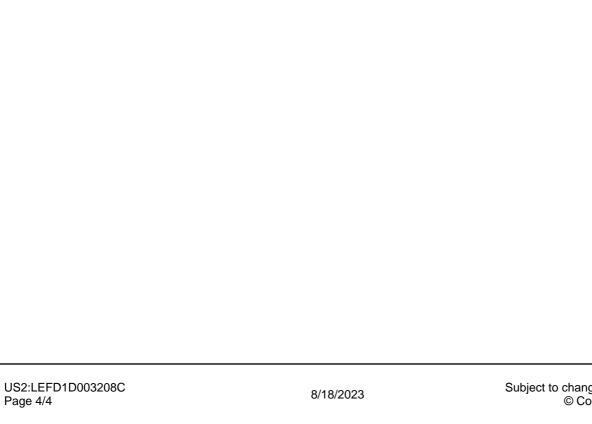


LETTER	CONDUIT SIZE
۸	ø12.7 & ø19 CONDUIT
Α.	
LB	ø25.4 & ø31.8 CONDUIT



D46637003

last modified: 7/12/2023 🖸



Mouser Electronics

Authorized Distributor

Click to View Pricing, Inventory, Delivery & Lifecycle Information:

Siemens:

LEFD1D003208C