## **SIEMENS**

## Data sheet US2:LCE04C304208A



Electrically held lighting contactor, (convertible to mech. held), Amp rating 30A (tungsten 20A), 3 N.C. / 4 N.O. poles, 200-208V 60Hz coil, Non-combination type, Encl NEMA type 4X 304 S-Steel, Water/dust tight noncorrosive

weight [ib] 20 lb Height x Width x Depth [in] 16 x 13 x 6 in touch protection against electrical shock NA for enclosed products installation attitude [ft] at height above sea level maximum 65600 ft  ambient temperature ["F]	product brand name	Class LC
Special product feature   Electrically held convertible to mechanically held; Power poles convertible between NO and NC	design of the product	Electrically held lighting contactor (convertible to mechanically held)
weight [ib]         20 lb           Height x Width x Depth [in]         16 x 13 x 6 in           touch protection against electrical shock         NA for enclosed products           installation altitude [it] at height above sea level maximum         6560 ft           ambient temperature [F]         4 uring storage         -22 +149 °F           4 during operation         -13 +104 °F           ambient temperature         4 uring storage         -30 +65 °C           4 during operation         -25 +40 °C           country of origin         USA           20 number of NO contacts for main contacts         4           number of NO contacts for main contacts         4           number of NC contacts for main contacts         500 V           maximum         500 V           maximum         600 V           Type of main contacts         100000           contact rating of the main contacts of lighting contactor         100000           evith electronic ballast (EED driver) (1 pole per 1 phase) rated value         20 & @277V 1p 1ph           e at tungsten (2 poles per 1 phase) rated value         20 & @480V 2p 1ph           e at tungsten (2 poles per 3 phases) rated value         30 A @347V 1p 1ph           e at ballast (2 poles per 1 phase) rated value         30 A @300V 2p 1ph	special product feature	
Height x Width x Depth [in]  touch protection against electrical shock Installation altitude [ft] at height above sea level maximum  6660 ft  6660	General technical data	
touch protection against electrical shock installation altitude [ft] at height above sea level maximum ambient temperature [*Ft] • during storage • during operation -13 +104 *F  ambient temperature • during storage • during operation -23 +104 *F  ambient temperature • during storage • during operation -25 +40 *C  country of origin  USA  Contactor  size of contactor  number of NC contacts for main contacts 1	weight [lb]	20 lb
installation altitude [ft] at height above sea level maximum ambient temperature ["F]  • during storage • during operation • 25 +46 °C  country of origin  USA  Contactor  size of contactor  size of contacts for main contacts  number of NC contacts for main contacts  13 0 Amp  number of NC contacts for main current circuit at AC at 60 Hz maximum  Type of main contacts  sievice life (operating cycles) of the main contacts  wethanical service life (operating cycles) of the main contacts  with electronic ballast [LED driver] (1 pole per 1 phase) rated value • at tungsten (2 poles per 1 phase) rated value • at tungsten (3 poles per 3 phases) rated value • at ballast (1 pole per 1 phase) rated value • at ballast (2 poles per 1 phase) rated value • at ballast (2 poles per 1 phase) rated value • at ballast (2 poles per 1 phase) rated value • at ballast (2 poles per 1 phase) rated value • at ballast (3 poles per 3 phases) rated value • at ballast (2 poles per 1 phase) rated value • at ballast (3 poles per 3 phases) rated value • at ballast (2 poles per 1 phase) rated value • at ballast (3 poles per 3 phases) rated value • at ballast (3 poles per 3 phases) rated value • at resistive load (2 poles per 1 phase) rated value • at resistive load (2 poles per 1 phase) rated value • at resistive load (3 poles per 3 phases) rated value • at resistive load (3 poles per 3 phases) rated value • at resistive load (3 poles per 3 phases) rated value • at resistive load (3 poles per 3 phases) rated value • at resistive load (3 poles per 3 phases) rated value • at resistive load (5 poles per 1 phase) rated value • at resistive load (6 poles per 1 phase) rated value • at resistive load (7 poles per 1 phase) rated value • at resistive load (8 poles per 1 phase) rated value • at resistive load (9 poles per 1 phase) rated value • at resistive load (9 poles per 1 phase) rated value • at resistive load (9 poles per 1 phase) rated value •	Height x Width x Depth [in]	16 × 13 × 6 in
ambient temperature ["F]  • during storage • during storage • during operation ambient temperature  • during storage • during operation - 23 +104 "F  during operation - 25 +40 "C  country of origin USA  Contactor  size of contactor number of NC contacts for main contacts number of NC contacts for main contacts and in current circuit at AC at 60 Hz maximum  Type of main contacts  • with electronic ballast [LED driver] (1 pole per 1 phase) rated value • at tungsten (1 pole per 1 phase) rated value • at tungsten (2 poles per 3 phases) rated value • at ballast (1 pole per 1 phase) rated value • at ballast (2 poles per 1 phase) rated value • at ballast (2 poles per 1 phase) rated value • at resistive load (1 pole per 1 phase) rated value • at resistive load (2 poles per 1 phase) rated value • at resistive load (2 poles per 1 phase) rated value • at resistive load (2 poles per 1 phase) rated value • at resistive load (2 poles per 1 phase) rated value • at resistive load (2 poles per 1 phase) rated value • at resistive load (2 poles per 1 phase) rated value • at resistive load (2 poles per 1 phase) rated value • at resistive load (2 poles per 1 phase) rated value • at resistive load (3 poles per 3 phases) rated value • at resistive load (2 poles per 1 phase) rated value • at resistive load (2 poles per 1 phase) rated value • at resistive load (3 poles per 3 phases) rated value • at resistive load (6 pole per 1 phase) rated value • at resistive load (7 pole per 1 phase) rated value • at resistive load (8 poles per 3 phases) rated value • at resistive load (9 poles per 1 phase) rated value • at resistive load (9 poles per 3 phases) rated value • at resistive load (7 pole per 1 phase) rated value • at resistive load (8 poles per 3 phases) rated value • at resistive load (7 pole per 1 phase) rated value • at resistive load (8 poles per 3 phases) rated value • at resistive load (9 poles per 3 phases) rated value • at resistive load (7 pole per 1 phase) rated value • at resistive load (8 poles per 3 phases) rated va	touch protection against electrical shock	NA for enclosed products
during operation during operation  ambient temperature during storage during storage during operation  2-30 +65 °C during operation  2-25 +40 °C  country of origin  USA  Contactor  size of contactor  size of contacts for main contacts  number of NC contacts for main current circuit at AC at 60 Hz maximum  Type of main current circuit at AC at 60 Hz mechanical service life (operating cycles) of the main contacts  with electronic ballast [LED driver] (1 pole per 1 phase) rated value at tungsten (2 poles per 1 phase) rated value at tungsten (3 poles per 3 phases) rated value at ballast (2 poles per 1 phase) rated value at ballast (2 poles per 1 phase) rated value at ballast (3 poles per 3 phases) rated value at tesistive load (1 pole per 1 phase) rated value at tesistive load (2 poles per 1 phase) rated value at resistive load (3 poles per 3 phases) rated value at resistive load (3 poles per 3 phases) rated value at resistive load (3 poles per 3 phases) rated value at resistive load (3 poles per 3 phases) rated value at resistive load (3 poles per 3 phases) rated value at resistive load (3 poles per 3 phases) rated value at resistive load (3 poles per 3 phases) rated value at resistive load (5 poles per 1 phase) rated value at resistive load (6 poles per 1 phase) rated value at resistive load (7 pole per 1 phase) rated value at resistive load (8 poles per 1 phase) rated value at resistive load (9 poles per 1 phase) rated value at resistive load (9 poles per 1 phase) rated value at resistive load (9 poles per 1 phase) rated value at resistive load (9 poles per 1 phase) rated value at resistive load (9 poles per 1 phase) rated value at resistive load (9 poles per 1 phase) rated value at resistive load (9 poles per 1 phase) rated value at resistive load (9 poles per 1 phase) rated value at resistive load (9 poles per 1 phase) rated value at resistive load (9 poles per 1 phase) rated value at resistive load (9 poles per 1 phase) rated value at resistive load (9 poles per 1 phase) rated value at resistive load	installation altitude [ft] at height above sea level maximum	6560 ft
during operation     ambient temperature     during storage     during operation     25 +40 °C country of origin     USA  Contactor  size of contactor number of NC contacts for main contacts     Anumber of NC contacts for main current circuit at AC at 60 Hz maximum  Type of main contacts  mechanical service life (operating cycles) of the main contacts typical  contact rating of the main contacts of lighting contactor  • with electronic ballast [LED driver] (1 pole per 1 phase) rated value  • at tungsten (2 poles per 1 phase) rated value  • at tungsten (2 poles per 1 phase) rated value  • at tungsten (3 poles per 3 phases) rated value  • at ballast (1 pole per 1 phase) rated value  • at ballast (1 pole per 1 phase) rated value  • at ballast (2 poles per 3 phases) rated value  • at ballast (1 pole per 1 phase) rated value  • at ballast (2 poles per 3 phases) rated value  • at ballast (3 poles per 3 phases) rated value  • at tensistive load (1 pole per 1 phase) rated value  • at tresistive load (2 poles per 1 phase) rated value  • at resistive load (3 poles per 3 phases) rated value  • at resistive load (3 poles per 3 phases) rated value  • at resistive load (3 poles per 3 phases) rated value  • at resistive load (3 poles per 3 phases) rated value  • at resistive load (3 poles per 3 phases) rated value  • at resistive load (3 poles per 3 phases) rated value  • at resistive load (3 poles per 3 phases) rated value  • at resistive load (5 poles per 1 phase) rated value  • at resistive load (5 poles per 1 phase) rated value  • at resistive load (6 poles per 1 phase) rated value  • at resistive load (7 pole per 1 phase) rated value  • at resistive load (8 poles per 1 phase) rated value  • at resistive load (9 poles per 1 phase) rated value  • at resistive load (7 pole per 1 phase) rated value  • at resistive load (8 poles per 1 phase) rated value  • at resistive load (8 poles per 1 phase) rated value  • at resistive load (8 poles per 1 phase) rated value  • at resistive load (8 poles per 1 phase) rated value	ambient temperature [°F]	
ambient temperature  • during storage • during operation  country of origin  USA  Contactor  size of contactor  number of NO contacts for main contacts  operating voltage for main current circuit at AC at 60 Hz maximum  Type of main contacts  size of ontactor  size of contacts for main contacts  4 number of NC contacts for main current circuit at AC at 60 Hz maximum  Type of main contacts  silver alloy, double break  100000  100000  100000  100000  1000000	during storage	-22 +149 °F
<ul> <li>during storage</li> <li>during operation</li> <li>-25 +40 °C</li> <li>country of origin</li> <li>USA</li> <li>USA</li> <li>Contactor</li> <li>size of contactor</li> <li>number of NO contacts for main contacts</li> <li>number of NC contacts for main contacts</li> <li>a quantified of NO contacts for main current circuit at AC at 60 Hz</li> <li>maximum</li> <li>Type of main contacts</li> <li>mechanical service life (operating cycles) of the main contacts typical</li> <li>contact rating of the main contacts of lighting contactor</li> <li>with electronic ballast [LED driver] (1 pole per 1 phase) rated value</li> <li>at tungsten (2 poles per 1 phase) rated value</li> <li>at tungsten (2 poles per 1 phase) rated value</li> <li>at tungsten (2 poles per 1 phase) rated value</li> <li>at ballast (1 pole per 1 phase) rated value</li> <li>at ballast (2 poles per 1 phase) rated value</li> <li>at ballast (2 poles per 1 phase) rated value</li> <li>at ballast (3 poles per 3 phases) rated value</li> <li>at ballast (3 poles per 3 phases) rated value</li> <li>at resistive load (1 pole per 1 phase) rated value</li> <li>at resistive load (2 poles per 1 phase) rated value</li> <li>at resistive load (3 poles per 3 phases) rated value</li> <li>at resistive load (3 poles per 3 phases) rated value</li> <li>at resistive load (3 poles per 3 phases) rated value</li> <li>at resistive load (3 poles per 3 phases) rated value</li> <li>at resistive load (3 poles per 3 phases) rated value</li> <li>at resistive load (3 poles per 3 phases) rated value</li> <li>at resistive load (3 poles per 3 phases) rated value</li> <li>at resistive load (3 poles per 3 phases) rated value</li> <li>at resistive load (3 poles per 3 phases) rated value</li> <li>at resistive load (5 poles per 1 phase) rated value</li> <li>at resistive load (5 poles per 1 phase) rated value</li> <li>at resistive load (6 poles per 1 phase) rated value</li> <li>at resistive load (7 pole per 1 phase) rated value</li> <li>at resistive load (7 pole per 1 phase) rated value</li></ul>	during operation	-13 +104 °F
<ul> <li>during operation</li> <li>-25 +40 °C</li> <li>country of origin</li> <li>USA</li> <li>Contactor</li> <li>size of contactor</li> <li>number of NO contacts for main contacts</li> <li>number of NC contacts for main contacts</li> <li>operating voltage for main current circuit at AC at 60 Hz maximum</li> <li>Type of main contacts</li> <li>mechanical service life (operating cycles) of the main contacts</li> <li>with electronic ballast [LED driver] (1 pole per 1 phase) rated value</li> <li>at tungsten (1 pole per 1 phase) rated value</li> <li>at tungsten (2 poles per 1 phase) rated value</li> <li>at ballast (2 poles per 1 phase) rated value</li> <li>at ballast (3 poles per 1 phase) rated value</li> <li>at ballast (3 poles per 3 phases) rated value</li> <li>at resistive load (1 pole per 1 phase) rated value</li> <li>at resistive load (2 poles per 3 phases) rated value</li> <li>at resistive load (2 poles per 3 phases) rated value</li> <li>at resistive load (2 poles per 3 phases) rated value</li> <li>at resistive load (2 poles per 3 phases) rated value</li> <li>at resistive load (2 poles per 3 phases) rated value</li> <li>at resistive load (2 poles per 3 phases) rated value</li> <li>at resistive load (2 poles per 3 phases) rated value</li> <li>at resistive load (2 poles per 3 phases) rated value</li> <li>at resistive load (2 poles per 3 phases) rated value</li> <li>at resistive load (2 poles per 3 phases) rated value</li> <li>at resistive load (2 poles per 3 phases) rated value</li> <li>at resistive load (3 poles per 3 phases) rated value</li> <li>at resistive load (3 poles per 3 phases) rated value</li> <li>at resistive load (3 poles per 3 phases) rated value</li> <li>at resistive load (3 poles per 3 phases) rated value</li> <li>at resistive load (5 poles per 3 phases) rated value</li> <li>at resistive load (6 poles per 3 phases) rated value</li> <li>at resistive load (7 pole per 1 phase) rated value</li> <li>at resistive load (7 pole per 1 phase) rated value</li> <li>at resistive load (7 pole per 1 phase)</li></ul>	ambient temperature	
Country of origin  Contactor  size of contacts for main contacts  4  number of NC contacts for main contacts  operating voltage for main current circuit at AC at 60 Hz  maximum  Type of main contacts  silver alloy, double break  100000  silver alloy, double break  100000  silver alloy, double break  100000  100000  100000  100000  100000  100000  100000  1000000	during storage	-30 +65 °C
Size of contactor  size of contacts or main contacts  number of NC contacts for main contacts  operating voltage for main current circuit at AC at 60 Hz maximum  Type of main contacts  mechanical service life (operating cycles) of the main contacts typical  outlinear of the main contacts of lighting contactor  • with electronic ballast [LED driver] (1 pole per 1 phase) rated value  • at tungsten (1 pole per 1 phase) rated value  • at tungsten (2 poles per 3 phases) rated value  • at ballast (2 poles per 1 phase) rated value  • at ballast (3 poles per 3 phases) rated value  • at tresistive load (1 pole per 1 phase) rated value  • at resistive load (2 poles per 1 phase) rated value  • at resistive load (3 poles per 3 phases) rated value  • at resistive load (3 poles per 3 phases) rated value  • at resistive load (3 poles per 3 phases) rated value  • at resistive load (3 poles per 3 phases) rated value  • at resistive load (3 poles per 3 phases) rated value  • at resistive load (3 poles per 3 phases) rated value  • at resistive load (3 poles per 3 phases) rated value  • at resistive load (3 poles per 3 phases) rated value  • at resistive load (3 poles per 3 phases) rated value  • at resistive load (3 poles per 3 phases) rated value  • at resistive load (3 poles per 3 phases) rated value  • at resistive load (3 poles per 3 phases) rated value  • at resistive load (3 poles per 3 phases) rated value  • at resistive load (3 poles per 3 phases) rated value  • at resistive load (5 poles per 3 phases) rated value  • at resistive load (6 poles per 3 phases) rated value  • at resistive load (7 pole per 1 phase) rated value  • at resistive load (8 poles per 3 phases) rated value  • at resistive load (9 poles per 3 phases) rated value  • at resistive load (9 poles per 3 phases) rated value  • at resistive load (9 poles per 3 phases) rated value  • at resistive load (9 poles per 3 phases) rated value  • at resistive load (9 poles per 3 phases) rated value  • at resistive load (9 poles per 3 phases) rated value  • at resistive	during operation	-25 +40 °C
size of contactor  number of NO contacts for main contacts  number of NC contacts for main contacts  operating voltage for main current circuit at AC at 60 Hz maximum  Type of main contacts  mechanical service life (operating cycles) of the main contacts typical  contact rating of the main contacts of lighting contactor  • with electronic ballast [LED driver] (1 pole per 1 phase) rated value  • at tungsten (1 pole per 1 phase) rated value  • at tungsten (2 poles per 1 phase) rated value  • at tungsten (3 poles per 3 phases) rated value  • at ballast (1 pole per 1 phase) rated value  • at ballast (2 poles per 1 phase) rated value  • at ballast (3 poles per 3 phases) rated value  • at tesistive load (1 pole per 1 phase) rated value  • at resistive load (2 poles per 1 phase) rated value  • at resistive load (2 poles per 3 phases) rated value  • at resistive load (3 poles per 3 phases) rated value  • at resistive load (3 poles per 3 phases) rated value  • at resistive load (3 poles per 3 phases) rated value  • at resistive load (3 poles per 3 phases) rated value  • at resistive load (3 poles per 3 phases) rated value  • at resistive load (3 poles per 3 phases) rated value  • at resistive load (5 poles per 3 phases) rated value  • at resistive load (6 poles per 3 phases) rated value  • at resistive load (7 pole per 1 phase) rated value  • at resistive load (8 poles per 3 phases) rated value  • at resistive load (8 poles per 3 phases) rated value  • at resistive load (9 poles per 3 phases) rated value  • at resistive load (8 poles per 3 phases) rated value  • at resistive load (9 poles per 3 phases) rated value  • at resistive load (8 poles per 3 phases) rated value  • at resistive load (8 poles per 3 phases) rated value  • at resistive load (8 poles per 3 phases) rated value  • at resistive load (8 poles per 3 phases) rated value  • at resistive load (8 poles per 9 phase) rated value  • at resistive load (9 poles per 9 phase) rated value  • at resistive load (9 poles per 9 phase) rated value  • at resistive load (9	country of origin	USA
number of NO contacts for main contacts  number of NC contacts for main current circuit at AC at 60 Hz maximum  Type of main contacts  scharling of the main contacts  ocntact rating of the main contacts of lighting contactor  • with electronic ballast [LED driver] (1 pole per 1 phase) rated value  • at tungsten (1 pole per 1 phase) rated value  • at tungsten (2 poles per 1 phase) rated value  • at tungsten (3 poles per 3 phases) rated value  • at ballast (1 pole per 1 phase) rated value  • at ballast (2 poles per 1 phase) rated value  • at ballast (3 poles per 3 phases) rated value  • at tesistive load (1 pole per 1 phase) rated value  • at resistive load (2 poles per 1 phase) rated value  • at resistive load (2 poles per 3 phases) rated value  • at resistive load (3 poles per 3 phases) rated value  • at resistive load (3 poles per 3 phases) rated value  • at resistive load (3 poles per 3 phases) rated value  • at resistive load (3 poles per 3 phases) rated value  • at resistive load (5 poles per 3 phases) rated value  • at resistive load (6 poles per 3 phases) rated value  • at resistive load (7 poles per 3 phases) rated value  • at resistive load (8 poles per 3 phases) rated value  • at resistive load (9 poles per 3 phases) rated value  • at resistive load (8 poles per 3 phases) rated value  • at resistive load (8 poles per 3 phases) rated value  • at resistive load (8 poles per 3 phases) rated value  • at resistive load (8 poles per 3 phases) rated value  • at resistive load (8 poles per 3 phases) rated value  • at resistive load (8 poles per 3 phases) rated value  • at resistive load (8 poles per 3 phases) rated value  • at resistive load (8 poles per 3 phases) rated value  • at resistive load (8 poles per 3 phases) rated value  • at resistive load (8 poles per 3 phases) rated value  • at resistive load (8 poles per 3 phases) rated value  • at resistive load (8 poles per 3 phases) rated value	Contactor	
number of NC contacts for main contacts  operating voltage for main current circuit at AC at 60 Hz maximum  Type of main contacts  mechanical service life (operating cycles) of the main contacts typical  contact rating of the main contacts of lighting contactor  • with electronic ballast [LED driver] (1 pole per 1 phase) rated value  • at tungsten (1 pole per 1 phase) rated value  • at tungsten (2 poles per 1 phase) rated value  • at tungsten (3 poles per 3 phases) rated value  • at ballast (1 pole per 1 phase) rated value  • at ballast (2 poles per 1 phase) rated value  • at ballast (2 poles per 1 phase) rated value  • at ballast (2 poles per 1 phase) rated value  • at ballast (3 poles per 3 phases) rated value  • at ballast (3 poles per 3 phases) rated value  • at resistive load (1 pole per 1 phase) rated value  • at resistive load (2 poles per 1 phase) rated value  • at resistive load (2 poles per 3 phases) rated value  • at resistive load (3 poles per 3 phases) rated value  • at resistive load (3 poles per 3 phases) rated value  • at resistive load (3 poles per 3 phases) rated value  • at resistive load (5 poles per 3 phases) rated value  • at resistive load (6 poles per 3 phases) rated value  • at resistive load (7 poles per 3 phases) rated value  • at resistive load (8 poles per 3 phases) rated value  • at resistive load (9 poles per 3 phases) rated value  • at resistive load (7 poles per 3 phases) rated value  • at resistive load (8 poles per 3 phases) rated value  • at resistive load (9 poles per 3 phases) rated value  • at resistive load (8 poles per 3 phases) rated value  • at resistive load (9 poles per 3 phases) rated value  • at resistive load (9 poles per 3 phases) rated value  • at resistive load (8 poles per 3 phases) rated value  • at resistive load (9 poles per 3 phases) rated value  • at resistive load (9 poles per 3 phases) rated value  • at resistive load (9 poles per 3 phases) rated value  • at resistive load (9 poles per 9 poles	size of contactor	30 Amp
operating voltage for main current circuit at AC at 60 Hz maximum  Type of main contacts  mechanical service life (operating cycles) of the main contacts typical  contact rating of the main contacts of lighting contactor  • with electronic ballast [LED driver] (1 pole per 1 phase) rated value  • at tungsten (1 pole per 1 phase) rated value  • at tungsten (2 poles per 1 phase) rated value  • at tungsten (3 poles per 3 phases) rated value  • at ballast (1 pole per 1 phase) rated value  • at ballast (2 poles per 1 phase) rated value  • at ballast (3 poles per 3 phases) rated value  • at ballast (3 poles per 1 phase) rated value  • at ballast (3 poles per 1 phase) rated value  • at ballast (3 poles per 1 phase) rated value  • at resistive load (1 pole per 1 phase) rated value  • at resistive load (2 poles per 1 phase) rated value  • at resistive load (3 poles per 3 phases) rated value  • at resistive load (3 poles per 3 phases) rated value  • at resistive load (3 poles per 3 phases) rated value  • at resistive load (3 poles per 3 phases) rated value  • at resistive load (3 poles per 3 phases) rated value  • at resistive load (5 poles per 1 phase) rated value  • at resistive load (6 poles per 1 phase) rated value  • at resistive load (7 poles per 1 phase) rated value  • at resistive load (8 poles per 1 phase) rated value  • at resistive load (8 poles per 1 phase) rated value  • at resistive load (8 poles per 1 phase) rated value  • at resistive load (9 poles per 1 phase) rated value  • at resistive load (8 poles per 1 phase) rated value  • at resistive load (9 poles per 1 phase) rated value  • at resistive load (1 pole per 1 phase) rated value  • at resistive load (8 poles per 1 phase) rated value  • at resistive load (8 poles per 1 phase) rated value  • at resistive load (8 poles per 1 phase) rated value  • at resistive load (8 poles per 1 phase) rated value  • at resistive load (9 poles per 1 phase) rated value  • at resistive load (9 poles per 1 phase) rated value  • at resistive load (1 pole per 1 phase) rated v	number of NO contacts for main contacts	4
Type of main contacts  mechanical service life (operating cycles) of the main contacts typical  contact rating of the main contacts of lighting contactor  • with electronic ballast [LED driver] (1 pole per 1 phase) rated value  • at tungsten (1 pole per 1 phase) rated value  • at tungsten (2 poles per 1 phase) rated value  • at tungsten (3 poles per 3 phases) rated value  • at ballast (1 pole per 1 phase) rated value  • at ballast (1 pole per 1 phase) rated value  • at ballast (2 poles per 1 phase) rated value  • at ballast (2 poles per 3 phases) rated value  • at ballast (2 poles per 1 phase) rated value  • at ballast (2 poles per 1 phase) rated value  • at collapse (2 poles per 1 phase) rated value  • at collapse (2 poles per 1 phase) rated value  • at resistive load (1 pole per 1 phase) rated value  • at resistive load (2 poles per 1 phase) rated value  • at resistive load (3 poles per 3 phases) rated value  • at resistive load (3 poles per 3 phases) rated value  • at resistive load (3 poles per 3 phases) rated value  • at resistive load (3 poles per 3 phases) rated value  • at resistive load (3 poles per 3 phases) rated value  • at resistive load (3 poles per 3 phases) rated value  • at resistive load (3 poles per 3 phases) rated value  • at resistive load (3 poles per 3 phases) rated value  • at resistive load (6 poles per 1 phase) rated value  • at resistive load (7 poles per 1 phase) rated value  • at resistive load (8 poles per 1 phase) rated value  • at resistive load (9 poles per 1 phase) rated value  • at resistive load (9 poles per 1 phase) rated value  • at resistive load (9 poles per 1 phase) rated value  • at resistive load (9 poles per 1 phase) rated value  • at resistive load (9 poles per 1 phase) rated value  • at resistive load (9 poles per 1 phase) rated value  • at resistive load (9 poles per 1 phase) rated value  • at resistive load (9 poles per 1 phase) rated value  • at resistive load (9 poles per 1 phase) rated value  • at resistive load (9 poles per 1 phase) rated value  • at resistive	number of NC contacts for main contacts	3
mechanical service life (operating cycles) of the main contacts typical  contact rating of the main contacts of lighting contactor  • with electronic ballast [LED driver] (1 pole per 1 phase) rated value  • at tungsten (1 pole per 1 phase) rated value  • at tungsten (2 poles per 1 phase) rated value  • at tungsten (3 poles per 3 phases) rated value  • at ballast (1 pole per 1 phase) rated value  • at ballast (1 pole per 1 phase) rated value  • at ballast (2 poles per 1 phase) rated value  • at ballast (2 poles per 1 phase) rated value  • at ballast (2 poles per 1 phase) rated value  • at resistive load (1 pole per 1 phase) rated value  • at resistive load (2 poles per 1 phase) rated value  • at resistive load (3 poles per 3 phases) rated value  • at resistive load (3 poles per 3 phases) rated value  • at resistive load (3 poles per 3 phases) rated value  • at resistive load (3 poles per 3 phases) rated value  • at resistive load (3 poles per 3 phases) rated value  • at resistive load (3 poles per 3 phases) rated value  • at resistive load (5 poles per 3 phases) rated value  • at resistive load (6 poles per 3 phases) rated value  • at resistive load (7 poles per 3 phases) rated value  • at resistive load (8 poles per 3 phases) rated value  • at resistive load (8 poles per 3 phases) rated value  • at resistive load (8 poles per 3 phases) rated value  • at resistive load (8 poles per 3 phases) rated value  • at resistive load (8 poles per 3 phases) rated value  • at resistive load (8 poles per 3 phases) rated value  • at resistive load (8 poles per 3 phases) rated value  • at resistive load (8 poles per 3 phases) rated value  • at resistive load (8 poles per 3 phases) rated value  • at resistive load (8 poles per 3 phases) rated value  • at resistive load (8 poles per 3 phases) rated value  • at resistive load (8 poles per 3 phases) rated value  • at resistive load (9 poles per 3 phases) rated value  • at resistive load (9 poles per 3 phases) rated value  • at resistive load (9 poles per 3 phases) rated value  • a		600 V
contact rating of the main contacts of lighting contactor  • with electronic ballast [LED driver] (1 pole per 1 phase) rated value  • at tungsten (1 pole per 1 phase) rated value  • at tungsten (2 poles per 1 phase) rated value  • at tungsten (3 poles per 3 phases) rated value  • at tungsten (3 poles per 3 phases) rated value  • at ballast (1 pole per 1 phase) rated value  • at ballast (2 poles per 1 phase) rated value  • at ballast (2 poles per 1 phase) rated value  • at ballast (3 poles per 3 phases) rated value  • at resistive load (1 pole per 1 phase) rated value  • at resistive load (2 poles per 1 phase) rated value  • at resistive load (2 poles per 1 phase) rated value  • at resistive load (3 poles per 3 phases) rated value  • at resistive load (3 poles per 3 phases) rated value  • at resistive load (5 poles per 1 phase) rated value  • at resistive load (6 poles per 3 phases) rated value  • at resistive load (7 poles per 1 phase) rated value  • at resistive load (8 poles per 3 phases) rated value  • at resistive load (9 poles per 3 phases) rated value  • at resistive load (1 poles per 3 phases) rated value  • at resistive load (1 poles per 3 phases) rated value  • at resistive load (1 poles per 3 phases) rated value  • at resistive load (1 poles per 3 phases) rated value  • at resistive load (1 poles per 3 phases) rated value  • at resistive load (1 poles per 3 phases) rated value  • at resistive load (1 poles per 3 phases) rated value  • at resistive load (2 poles per 3 phases) rated value  • at resistive load (2 poles per 3 phases) rated value  • at resistive load (2 poles per 3 phases) rated value  • at resistive load (2 poles per 3 phases) rated value  • at resistive load (2 poles per 3 phases) rated value  • at resistive load (2 poles per 3 phases) rated value  • at resistive load (2 poles per 3 phases) rated value  • at resistive load (2 poles per 3 phases) rated value  • at language value  • at	Type of main contacts	Silver alloy, double break
<ul> <li>with electronic ballast [LED driver] (1 pole per 1 phase) rated value</li> <li>at tungsten (1 pole per 1 phase) rated value</li> <li>at tungsten (2 poles per 1 phase) rated value</li> <li>at tungsten (3 poles per 3 phases) rated value</li> <li>at tungsten (3 poles per 3 phases) rated value</li> <li>at ballast (1 pole per 1 phase) rated value</li> <li>at ballast (2 poles per 1 phase) rated value</li> <li>at ballast (3 poles per 3 phases) rated value</li> <li>at ballast (3 poles per 3 phases) rated value</li> <li>at resistive load (1 pole per 1 phase) rated value</li> <li>at resistive load (2 poles per 1 phase) rated value</li> <li>at resistive load (3 poles per 3 phases) rated value</li> <li>at resistive load (3 poles per 3 phases) rated value</li> <li>at resistive load (3 poles per 3 phases) rated value</li> <li>at resistive load (3 poles per 3 phases) rated value</li> <li>at resistive load (5 poles per 3 phases) rated value</li> <li>at resistive load (6 poles per 3 phases) rated value</li> <li>at resistive load (7 poles per 3 phases) rated value</li> <li>at resistive load (8 poles per 3 phases) rated value</li> <li>at resistive load (8 poles per 3 phases) rated value</li> <li>at resistive load (8 poles per 3 phases) rated value</li> <li>at resistive load (8 poles per 3 phases) rated value</li> <li>at resistive load (8 poles per 3 phases) rated value</li> <li>at resistive load (8 poles per 3 phases) rated value</li> <li>at resistive load (8 poles per 3 phases) rated value</li> <li>at resistive load (8 poles per 3 phases) rated value</li> <li>at resistive load (9 poles per 3 phases) rated value</li> <li>at resistive load (9 poles per 1 phase) rated value</li> <li>at resistive load (9 poles per 1 phase) rated value</li> <li>at resistive load (9 poles per 1 phase) rated value</li> <li>at resistive load (1 poles per 1 phase) rated value</li> <li>at resistive load (1 poles per 1 phase) rated value</li> <li>at resistive load (1 poles per 1 phase) rated value</li> <li>at resistive load (1 poles per 1 phase) r</li></ul>	( ) , ,	100000
rated value  • at tungsten (1 pole per 1 phase) rated value  • at tungsten (2 poles per 1 phase) rated value  • at tungsten (3 poles per 3 phases) rated value  • at tungsten (3 poles per 3 phases) rated value  • at ballast (1 pole per 1 phase) rated value  • at ballast (2 poles per 1 phase) rated value  • at ballast (2 poles per 1 phase) rated value  • at ballast (3 poles per 3 phases) rated value  • at resistive load (1 pole per 1 phase) rated value  • at resistive load (2 poles per 1 phase) rated value  • at resistive load (3 poles per 3 phases) rated value  • at resistive load (3 poles per 3 phases) rated value  • at resistive load (5 poles per 3 phases) rated value  • at resistive load (6 poles per 3 phases) rated value  • at resistive load (7 poles per 3 phases) rated value  • at resistive load (8 poles per 3 phases) rated value  • at resistive load (7 poles per 3 phases) rated value  • at resistive load (8 poles per 3 phases) rated value  • at resistive load (7 poles per 3 phases) rated value  • at resistive load (8 poles per 3 phases) rated value  • at resistive load (8 poles per 3 phases) rated value  • at resistive load (8 poles per 3 phases) rated value  • at resistive load (9 poles per 3 phases) rated value  • at resistive load (10 poles per 3 phases) rated value  • at resistive load (10 poles per 3 phases) rated value  • at resistive load (10 poles per 3 phases) rated value  • at resistive load (10 poles per 3 phases) rated value  • at resistive load (10 poles per 3 phases) rated value  • at resistive load (10 poles per 3 phases) rated value  • at resistive load (10 poles per 3 phases) rated value  • at resistive load (10 poles per 3 phases) rated value  • at resistive load (10 poles per 3 phases) rated value  • at resistive load (10 poles per 3 phases) rated value  • at resistive load (10 poles per 3 phases) rated value  • at resistive load (10 poles per 3 phases) rated value  • at resistive load (10 poles per 3 phases) rated value  • at resistive load (10 poles per 3 phases) rated value  • at resi	contact rating of the main contacts of lighting contactor	
<ul> <li>at tungsten (2 poles per 1 phase) rated value</li> <li>at tungsten (3 poles per 3 phases) rated value</li> <li>at ballast (1 pole per 1 phase) rated value</li> <li>at ballast (2 poles per 1 phase) rated value</li> <li>at ballast (2 poles per 1 phase) rated value</li> <li>at ballast (3 poles per 3 phases) rated value</li> <li>at resistive load (1 pole per 1 phase) rated value</li> <li>at resistive load (2 poles per 1 phase) rated value</li> <li>at resistive load (2 poles per 1 phase) rated value</li> <li>at resistive load (3 poles per 3 phases) rated value</li> <li>at resistive load (5 poles per 3 phases) rated value</li> <li>at resistive load (600V 2p 1ph</li> <li>at resistive load (7 poles per 3 phases) rated value</li> <li>at resistive load (8 poles per 3 phases) rated value</li> <li>at resistive load (7 poles per 3 phases) rated value</li> <li>at resistive load (8 poles per 3 phases) rated value</li> <li>at resistive load (8 poles per 3 phases) rated value</li> <li>at resistive load (8 poles per 3 phases) rated value</li> <li>at resistive load (8 poles per 3 phases) rated value</li> <li>at resistive load (8 poles per 3 phases) rated value</li> <li>at resistive load (9 poles per 3 phases) rated value</li> <li>at resistive load (8 poles per 3 phases) rated value</li> <li>at resistive load (9 poles per 3 phases) rated value</li> <li>at resistive load (9 poles per 3 phases) rated value</li> <li>at resistive load (9 poles per 3 phases) rated value</li> <li>at resistive load (9 poles per 3 phases) rated value</li> <li>at resistive load (9 poles per 3 phases) rated value</li> <li>at resistive load (9 poles per 3 phases) rated value</li> <li>at resistive load (9 poles per 3 phases) rated value</li> <li>at resistive load (9 poles per 3 phases) rated value</li> <li>at resistive load (9 poles per 3 phases) rated value</li> <li>at resistive load (9 poles per 3 phases) rated value</li> <li>at resistive load (9 poles per 3 phases) rated value</li> <li>at resistive load (9 poles per 3 phases) rated value</li> <li></li></ul>		10A @120V / 3A @277V 1p 1ph
<ul> <li>at tungsten (3 poles per 3 phases) rated value</li> <li>at ballast (1 pole per 1 phase) rated value</li> <li>at ballast (2 poles per 1 phase) rated value</li> <li>at ballast (2 poles per 3 phases) rated value</li> <li>at ballast (3 poles per 3 phases) rated value</li> <li>at resistive load (1 pole per 1 phase) rated value</li> <li>at resistive load (2 poles per 1 phase) rated value</li> <li>at resistive load (3 poles per 3 phases) rated value</li> <li>at resistive load (3 poles per 3 phases) rated value</li> <li>at resistive load (5 poles per 3 phases) rated value</li> <li>at resistive load (600V 2p 1ph</li> <li>at resistive load (7 poles per 3 phases) rated value</li> <li>at resistive load (8 poles per 3 phases) rated value</li> <li>at resistive load (7 poles per 3 phases) rated value</li> <li>at resistive load (8 poles per 3 phases) rated value</li> <li>at resistive load (8 poles per 3 phases) rated value</li> <li>at resistive load (8 poles per 3 phases) rated value</li> <li>at resistive load (8 poles per 3 phases) rated value</li> <li>at resistive load (9 poles per 3 phases) rated value</li> <li>at resistive load (9 poles per 3 phases) rated value</li> <li>at resistive load (9 poles per 3 phases) rated value</li> <li>at resistive load (9 poles per 3 phases) rated value</li> <li>at resistive load (9 poles per 3 phases) rated value</li> <li>at resistive load (9 poles per 3 phases) rated value</li> <li>at resistive load (9 poles per 3 phases) rated value</li> <li>at resistive load (9 poles per 3 phases) rated value</li> <li>at resistive load (9 poles per 3 phases) rated value</li> <li>at resistive load (9 poles per 3 phases) rated value</li> <li>at resistive load (9 poles per 3 phases) rated value</li> <li>at resistive load (9 poles per 3 phases) rated value</li> <li>at resistive load (9 poles per 3 phases) rated value</li> <li>at resistive load (9 poles per 3 phases) rated value</li> <li>at resistive load (9 poles per 3 phases) rated value</li> <li>at resistive load (9 poles per 3 phases) rated value&lt;</li></ul>	• at tungsten (1 pole per 1 phase) rated value	20A @277V 1p 1ph
<ul> <li>at ballast (1 pole per 1 phase) rated value</li> <li>at ballast (2 poles per 1 phase) rated value</li> <li>at ballast (2 poles per 3 phases) rated value</li> <li>at ballast (3 poles per 3 phases) rated value</li> <li>at resistive load (1 pole per 1 phase) rated value</li> <li>at resistive load (2 poles per 1 phase) rated value</li> <li>at resistive load (3 poles per 3 phases) rated value</li> <li>at resistive load (3 poles per 3 phases) rated value</li> <li>at resistive load (5 poles per 3 phases) rated value</li> <li>at resistive load (600V 3p 3ph</li> </ul> Auxiliary contact <ul> <li>number of NC contacts for auxiliary contacts</li> <li>number of NO contacts for auxiliary contacts</li> <li>0</li> </ul>	• at tungsten (2 poles per 1 phase) rated value	20A @480V 2p 1ph
<ul> <li>at ballast (2 poles per 1 phase) rated value</li> <li>at ballast (3 poles per 3 phases) rated value</li> <li>at resistive load (1 pole per 1 phase) rated value</li> <li>at resistive load (2 poles per 1 phase) rated value</li> <li>at resistive load (2 poles per 1 phase) rated value</li> <li>at resistive load (3 poles per 3 phases) rated value</li> <li>at resistive load (3 poles per 3 phases) rated value</li> <li>auxiliary contact</li> <li>number of NC contacts for auxiliary contacts</li> <li>number of NO contacts for auxiliary contacts</li> <li>0</li> </ul>	<ul> <li>at tungsten (3 poles per 3 phases) rated value</li> </ul>	20A @480V 3p 3ph
at ballast (3 poles per 3 phases) rated value at resistive load (1 pole per 1 phase) rated value at resistive load (2 poles per 1 phase) rated value at resistive load (2 poles per 1 phase) rated value at resistive load (3 poles per 3 phases) rated value  Auxiliary contact  number of NC contacts for auxiliary contacts  number of NO contacts for auxiliary contacts  0	• at ballast (1 pole per 1 phase) rated value	30A @347V 1p 1ph
at resistive load (1 pole per 1 phase) rated value at resistive load (2 poles per 1 phase) rated value at resistive load (2 poles per 3 phases) rated value at resistive load (3 poles per 3 phases) rated value  Auxiliary contact  number of NC contacts for auxiliary contacts  number of NO contacts for auxiliary contacts  0	• at ballast (2 poles per 1 phase) rated value	30A @600V 2p 1ph
at resistive load (2 poles per 1 phase) rated value at resistive load (3 poles per 3 phases) rated value  30A @600V 2p 1ph 30A @600V 3p 3ph  Auxiliary contact  number of NC contacts for auxiliary contacts  0  number of NO contacts for auxiliary contacts  0	• at ballast (3 poles per 3 phases) rated value	30A @600V 3p 3ph
at resistive load (3 poles per 3 phases) rated value  30A @600V 3p 3ph  Auxiliary contact  number of NC contacts for auxiliary contacts  number of NO contacts for auxiliary contacts  0  number of NO contacts for auxiliary contacts  0	• at resistive load (1 pole per 1 phase) rated value	30A @600V 1p 1ph
Auxiliary contact  number of NC contacts for auxiliary contacts  number of NO contacts for auxiliary contacts  0  0	• at resistive load (2 poles per 1 phase) rated value	30A @600V 2p 1ph
number of NC contacts for auxiliary contacts  0  number of NO contacts for auxiliary contacts  0	• at resistive load (3 poles per 3 phases) rated value	30A @600V 3p 3ph
number of NO contacts for auxiliary contacts 0	Auxiliary contact	
	number of NC contacts for auxiliary contacts	0
number of total auxiliary contacts maximum 4	number of NO contacts for auxiliary contacts	0
	number of total auxiliary contacts maximum	4

contact rating of auxiliary contacts of contactor according to UL	NA
Coil	
type of voltage of the control supply voltage	AC
control supply voltage	
at AC at 60 Hz rated value	200 208 V
apparent pick-up power of magnet coil at AC	248 VA
apparent holding power of magnet coil at AC	28 VA
operating range factor control supply voltage rated value of magnet coil	0.85 1.1
Enclosure	
degree of protection NEMA rating of the enclosure	NEMA 4x 304 stainless steel enclosure
design of the housing	dustproof, waterproof & resistant to corrosion
Mounting/wiring	
mounting position	Vertical
fastening method	Surface mounting and installation
type of electrical connection for supply voltage line-side	Screw-type terminals
tightening torque [lbf·in] for supply	35 35 lbf·in
type of connectable conductor cross-sections at line-side for AWG cables single or multi-stranded	2x (14 8 AWG)
temperature of the conductor for supply maximum permissible	75 °C
material of the conductor for supply	CU
type of electrical connection for load-side outgoing feeder	Screw-type terminals
tightening torque [lbf·in] for load-side outgoing feeder	35 35 lbf·in
type of connectable conductor cross-sections for AWG cables for load-side outgoing feeder single or multi-stranded	2x (14 8 AWG)
temperature of the conductor for load-side outgoing feeder maximum permissible	75 °C
material of the conductor for load-side outgoing feeder	CU
type of electrical connection of magnet coil	Screw-type terminals
tightening torque [lbf-in] at magnet coil	15 15 lbf·in
type of connectable conductor cross-sections of magnet coil for AWG cables single or multi-stranded	2x (18 14 AWG)
temperature of the conductor at magnet coil maximum permissible	75 °C
material of the conductor at magnet coil	CU
Short-circuit current rating	
design of the fuse link for short-circuit protection of the main circuit required	100kA@600V (Class R or J 40A max)
design of the short-circuit trip	Thermal magnetic circuit breaker
maximum short-circuit current breaking capacity (Icu)	
● at 240 V	24 kA
● at 480 V	65 kA
● at 600 V	25 kA
certificate of suitability	NEMA ICS 2; UL 508
Further information	

Industrial Controls - Product Overview (Catalogs, Brochures,...)

www.usa.siemens.com/iccatalog

Industry Mall (Online ordering system)
https://mall.industry.siemens.com/mall/en/us/Catalog/product?mlfb=US2:LCE04C304208A

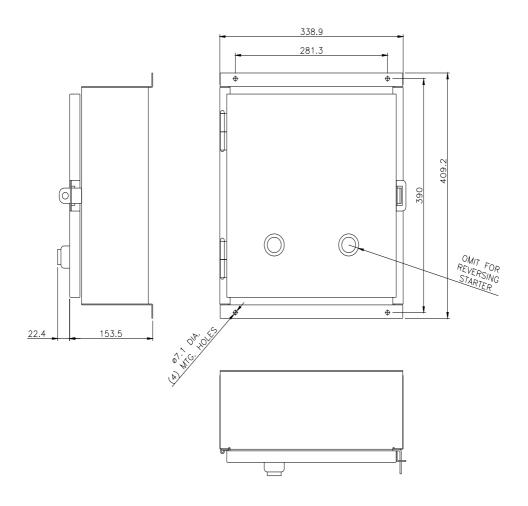
Service&Support (Manuals, Certificates, Characteristics, FAQs,...)

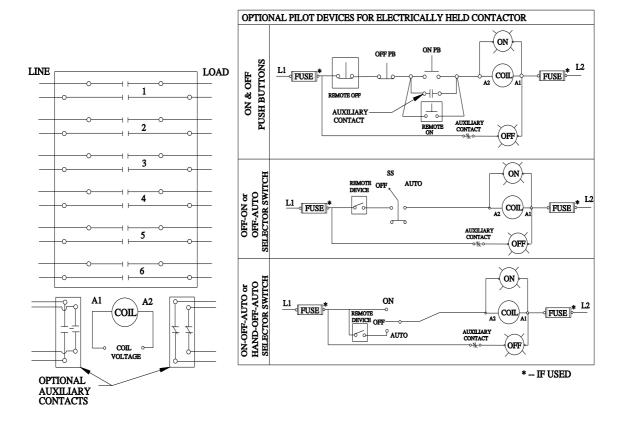
https://support.industry.siemens.com/cs/US/en/ps/US2:LCE04C304208A

Image database (product images, 2D dimension drawings, 3D models, device circuit diagrams, EPLAN macros, ...)

Certificates/approvals


https://support.industry.siemens.com/cs/US/en/ps/US2:LCE04C304208A/certificate





D38297001

last modified: 4/5/2023 🖸



## **Mouser Electronics**

**Authorized Distributor** 

Click to View Pricing, Inventory, Delivery & Lifecycle Information:

Siemens:

LCE04C304208A